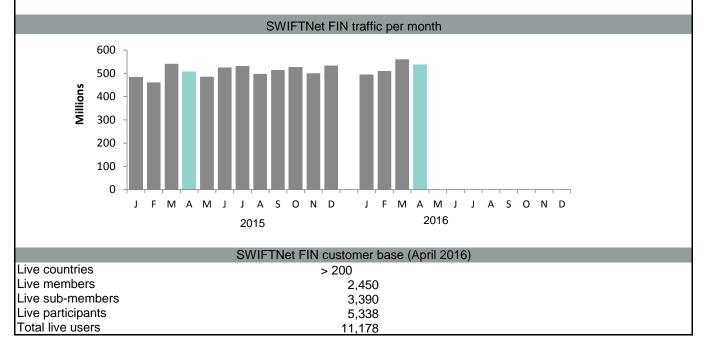


SWIFTNet FIN traffic

FIN	April 2016 YTD	Growth(*)	April 2016
Total number of messages	2,100,573,073	5.4%	536,634,477
Average daily traffic	25,476,932	5.1%	25,554,023

Last peak day: 31st March 2016 with 28,274,605 messages



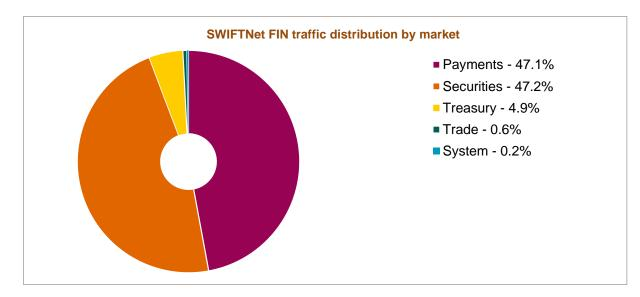
FileAct	April 2016 YTD	Growth(*)	April 2016
Average daily kilocharacters	15,372,232	23.5%	15,214,385

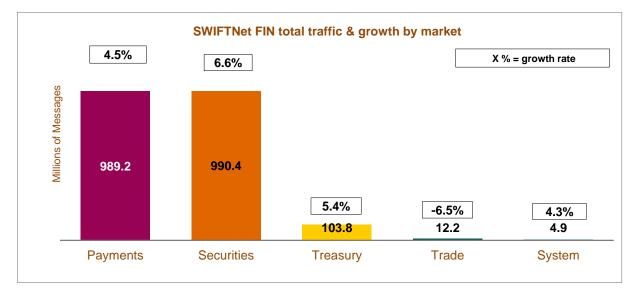
SWIFTNet InterAct traffic

oril 2016 YTD	Growth(*)	April 2016
2,959,007	33.1%	2,885,651
	2,959,007 2.2 in 2015)	_,,.



SWIFTNet FIN traffic by market --- April 2016 YTD



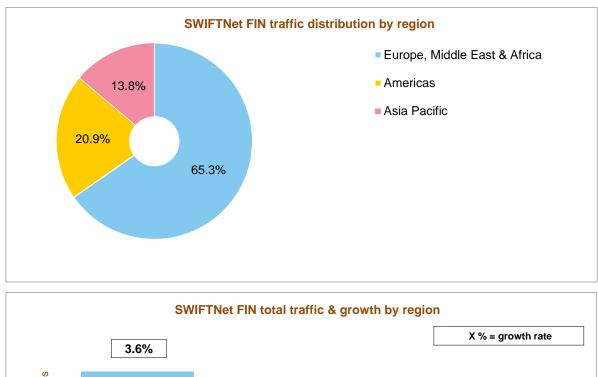


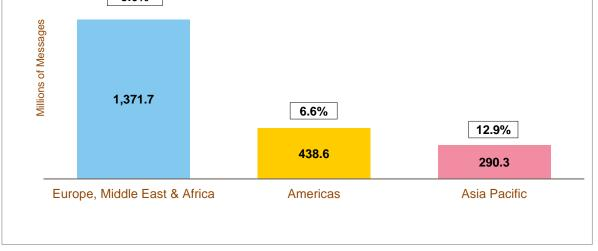
SWIFTNet FIN total traffic distribution and growth by market

Markets	April 2016 YTD	Distribution	Growth	Growth Adjusted (*)	Contribution to growth (*)
Payments	989,195,663	47.1%	4.5%	4.1%	39.0%
Securities	990,444,024	47.2%	6.6%	6.3%	56.6%
Treasury	103,849,985	4.9%	5.4%	5.1%	5.0%
Trade	12,190,441	0.6%	-6.5%	-6.8%	-0.8%
System	4,892,960	0.2%	4.3%	4.0%	0.2%
Grand Total	2,100,573,073	100.0%	5.4%	5.1%	100.0%
(*) Growth adjusted to bus	iness days (82.45 in 2016 vs 82.2	in 2015)			



SWIFTNet FIN traffic by region --- April 2016 YTD

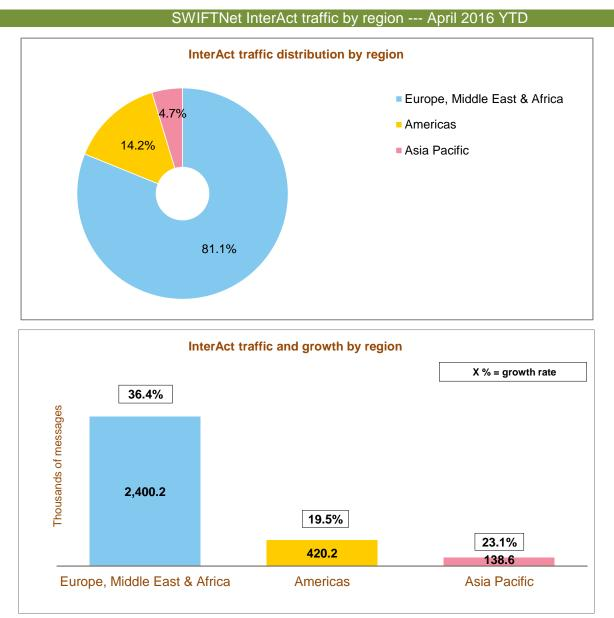




SWIFTNet FIN total traffic distribution and growth by region

Regions	April 2016 YTD	Distribution	Growth	Growth	Contribution	
	7.pm2010112	2.00.000	•••••	adjusted (*)	to growth (*)	
Europe, Middle East & Africa	1,371,703,223	65.3%	3.6%	3.3%	44.4%	
Americas	438,614,551	20.9%	6.6%	6.2%	25.0%	
Asia Pacific	290,255,299	13.8%	12.9%	12.5%	30.6%	
Grand Total	2,100,573,073	100.0%	5.4%	5.1%	100.0%	
(*) Growth adjusted to business days (82.45 in 2016 vs 82.2 in 2015)						

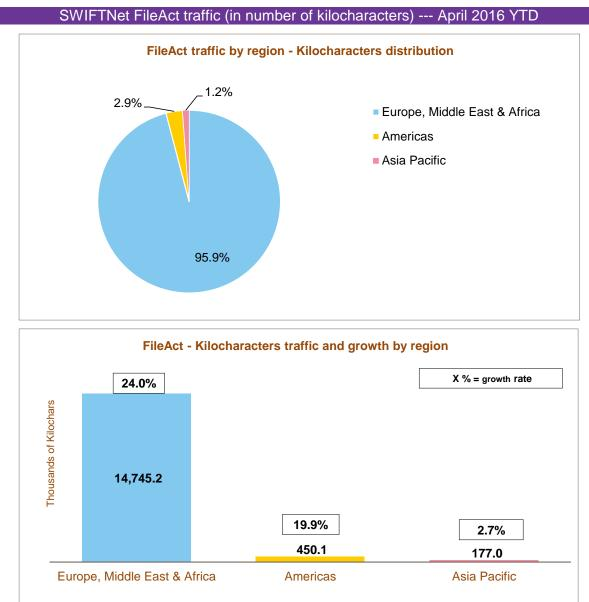




InterAct daily average traffic distribution per region (number of messages)

Regions	April 2016 YTD	Distribution	Growth adjusted (*)	Contribution to growth (*)	
Europe, Middle East & Africa	2,400,231	81.1%	36.4%	87.2%	
Americas	420,205	14.2%	19.5%	9.3%	
Asia Pacific	138,570	4.7%	23.1%	3.5%	
Grand Total	2,959,007	100.0%	33.1%	100.0%	
(*) Growth adjusted to business days (82.45 in 2016 vs 82.2 in 2015)					





FileAct daily average traffic distribution per region (number of kilocharacters)

Regions	April 2016 YTD	Distribution	Growth adjusted (*)	Contribution to growth (*)		
Europe, Middle East & Africa	14,745,153	95.9%	24.0%	97.3%		
Americas	450,081	2.9%	19.9%	2.5%		
Asia Pacific	176,998	1.2%	2.7%	0.2%		
Grand Total	15,372,232	100.0%	23.5%	100.0%		
(*) Growth adjusted to business days (82.45 in 2016 vs 82.2 in 2015) and to changes in compression parameters						