

A guide to visuals in Banking Analytics

Payments dashboard – my currencies

Business Intelligence solutions, Watch team



My Currencies

Use this dashboard to:

- ✓ Understand your Payments business in each currency
- ✓ Track the most widely used currencies on SWIFT similar to SWIFT's RMB Tracker
- Benchmark your institution against the market per currency



Business State of the art Focus visuals

Filtering and Calculations

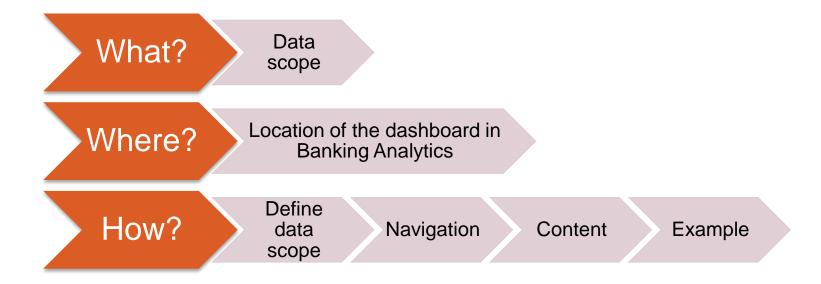
Immediate Insights







Payments Dashboard – My Currencies







What?

Payments Dashboard- My Currencies

Data scope:

- MT103s, MT202 and MT202COV
- Live and delivered message
- Sent and received

What do I get from this dashboard?

- In terms of # of transactions and amount:
 - List of all my currencies
 - My counterparty countries
 - List of all currencies on SWIFT
 - My activity share per currency per counterparty countries

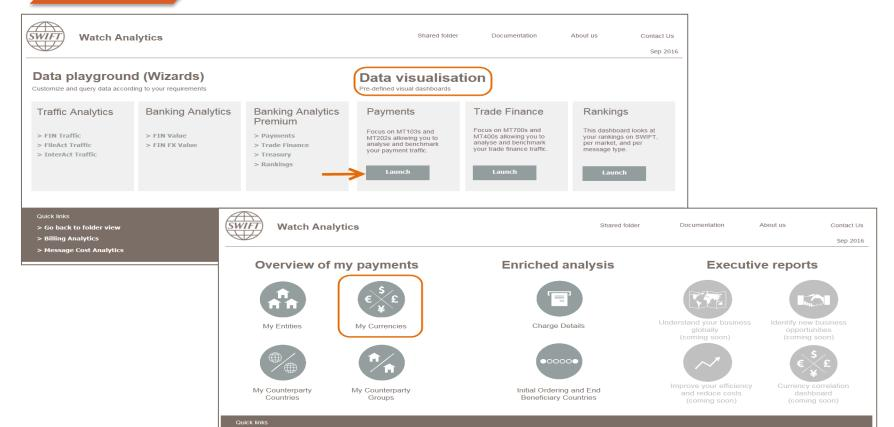




Locating the dashboard

Watch Analytics homepageTrade Finance dashboardsRanking dashboards



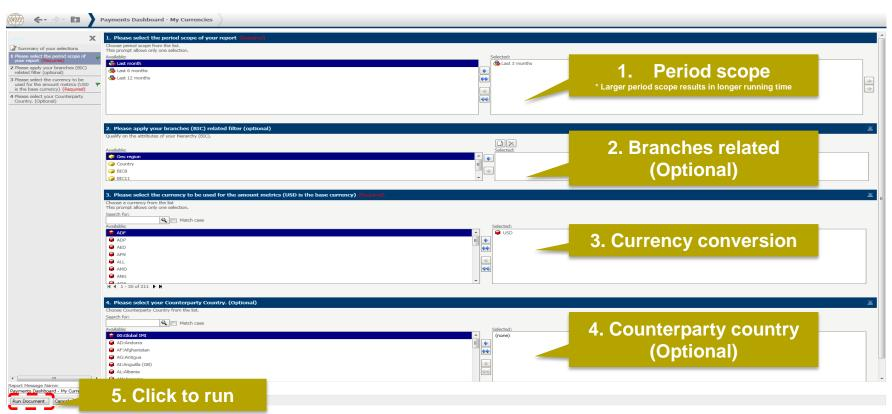






Defining data scope



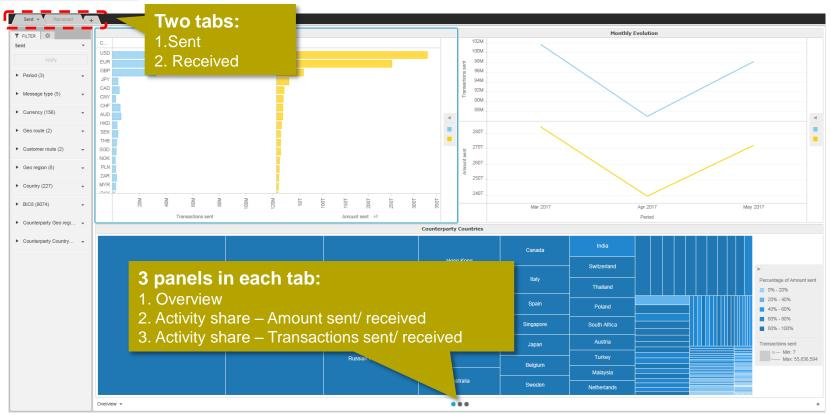






How?

Navigating in the dashboard







How to read the dashboard?



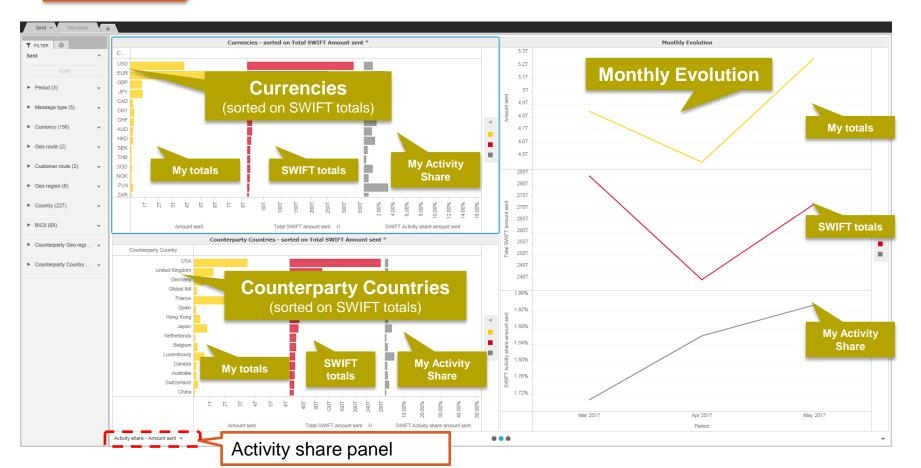






How to read the dashboard?







Example 1: What are my main currencies? From which countries am I receiving from?

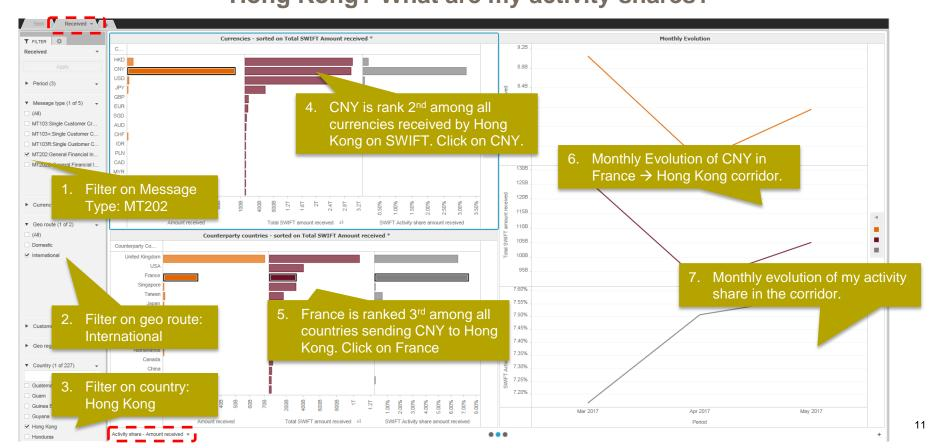






Example 2: What are the top currencies of MT202 received by Hong Kong? What are my activity shares?





Find out more about Watch here



Learn more on our e-training platform: **SWIFT Smart**

Access to this module is only available for swift.com registered users.

Dedicated e-trainings on Watch Products available



SWIFT Business Intelligence

Watch documentation



Customer Support



Documentation available on the Watch platform



Business Intelligence Transaction Banking



Provide us your feedback at watch@swift.com



www.swift.com