


SWIFT IN FIGURES

October 2018 YTD



Key Highlights October 2018 YTD

SWIFTNet FIN

6,549,504,793

Total FIN Messages (October 2018 YTD)

35,223,536

FIN Messages Peak Day on 31 May 2018

30,988,904

Average FIN Messages (October 2018 YTD)

31,762,867

Average FIN Messages (October 2018)

11.5%

FIN Growth (October 2018 YTD)

SWIFTNET FIN Customer Base	October 2018
Live countries	> 200
Live members	2,462
Live sub-members	3,291
Live participants	5,589
Total live users	11,342

Average Daily Messages

Average Daily Messages

SWIFTNet InterAct

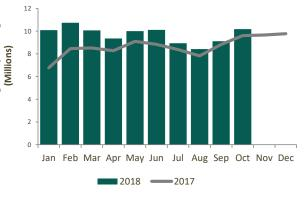
2,047,135,772

Total InterAct Messages (October 2018 YTD)

9,685,998 Average InterAct Messages (October 2018 YTD)

10,173,798 Average InterAct Messages (October 2018)

14.4% InterAct Growth (October 2018 YTD) SWIFTNet InterAct Traffic by Month



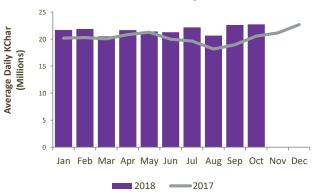
SWIFTNet FileAct

4,573,565,911 Total FileAct Kchar (October 2018 YTD)

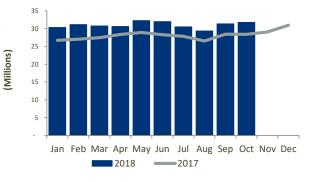
21,639,772 Average FileAct KChar (October 2018 YTD)

22,708,586 Average FileAct KChar (October 2018)

8.4% FileAct Growth (October 2018 YTD) SWIFTNet FileAct Traffic by Month



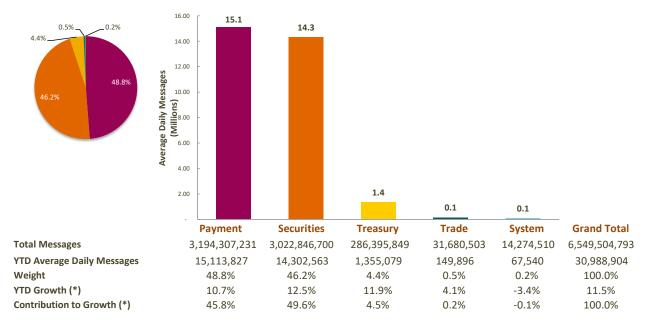
SWIFTNet FIN Traffic by Month




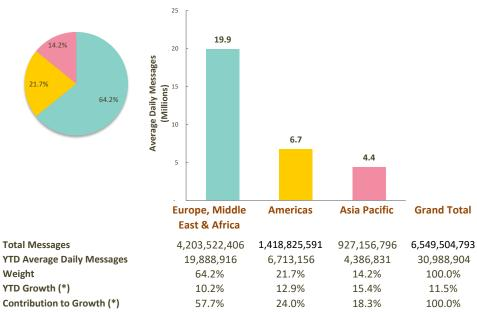
Details October 2018 YTD

SWIFTNet FIN

Distribution by Market

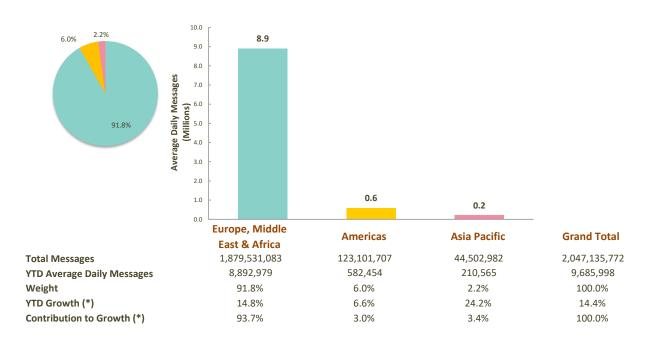




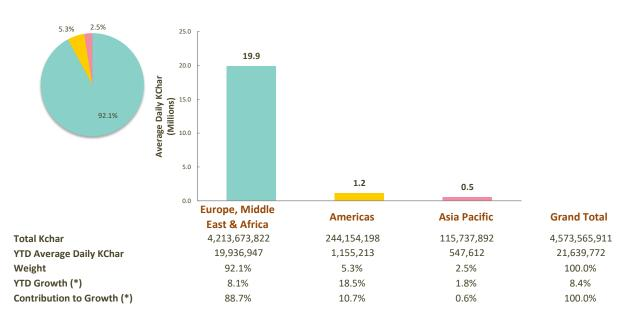


(*) Growth adjusted to business days (211.35 in 2018 vs 210.65 in 2017)

SWIFTNet InterAct



SWIFTNet FileAct



(*) Growth adjusted to business days (211.35 in 2018 vs 210.65 in 2017)

