

Watch Banking Insights Network Management

Business Intelligence solutions

June 2018

Watch Banking Insights

Key benefits

Gain insights on your performance to grow/maintain your activity share

Monitor your correspondent network and control risk exposure

Improve your operational efficiency and quality of your messaging activity to reduce costs





Watch Banking Insights

Cash and Payments dashboard

Track the evolution of your **Cash Management and Payments activity**.

Message Types covered:

- Category 1 Customer Transfers and Cheques
- Category 2 Financial Institutional Transfers
- Category 9 Cash Management and Customer Status

| The state of the

Trade Finance dashboard

Monitor your **Trade Finance footprint and portfolio**.

Message Types covered:

- Category 4 Collections and Cash Letters
- Category 7 Documentary Credits and Guarantees

TO Spend foreign 20 at an assumption of 10 at a section of 10 at a sec

Network Management dashboard

Manage your Correspondent Network for Cash & Payments, and Trade Finance.

Message Types covered:

- Category 1 Customer Transfers and Cheques
- Category 2 Financial Institutional Transfers
- Category 4 Collections and Cash Letters
- Category 7 Documentary Credits and Guarantees
- Category 9 Cash Management and Customer Status





Network Management Dashboard

Insights to help you monitor and improve your business and efficiency across your correspondent banking network.

Data can be analysed through various angles:

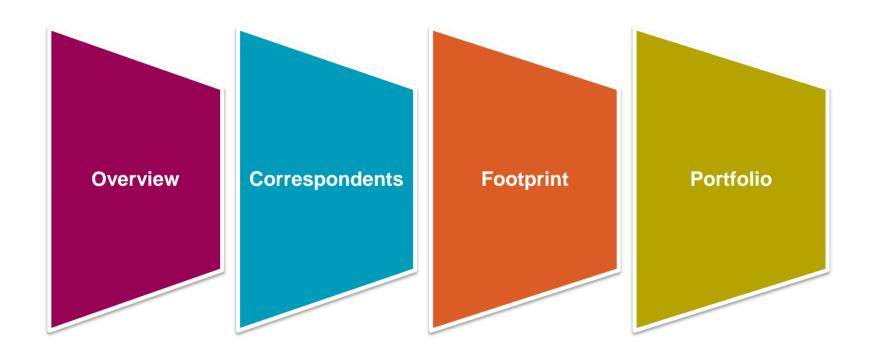
- Your top correspondents by volume and value
- Regional or country concentration through an interactive map
- Top message types and currencies
- Evolution of your network
- SWIFT Totals





Network Management Dashboard

Tabs available to deep dive on different views and analysis

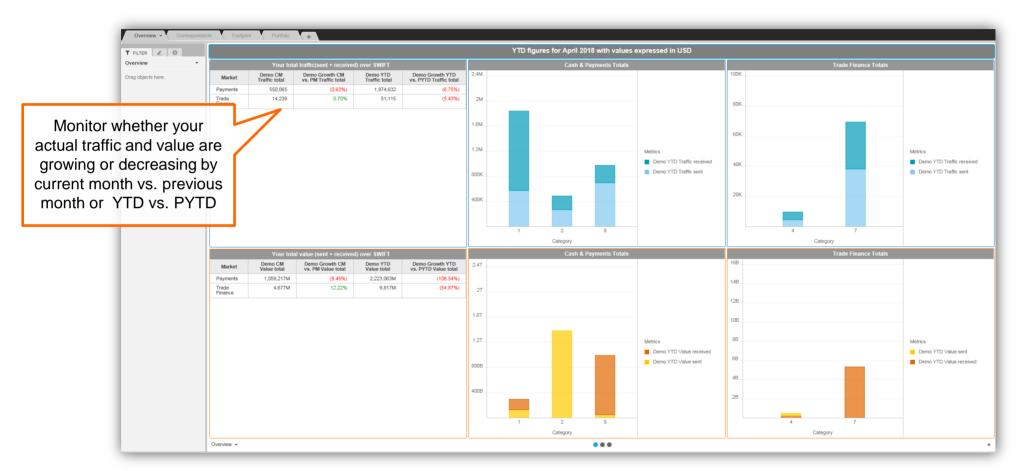






Overview

Your overall SWIFT traffic growth by volume and value for Cash & Payments, and Trade Finance

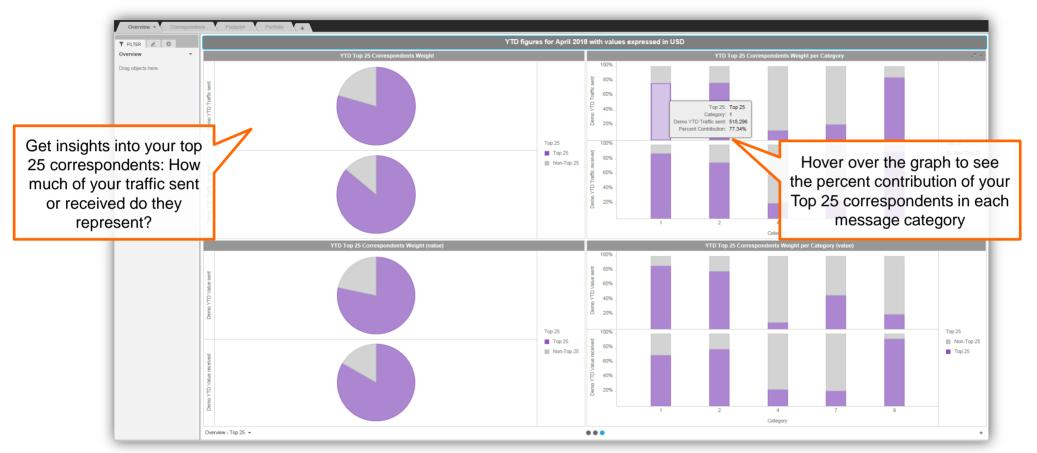






Overview

Analyse how concentrated your activities are with your Top 25 correspondents

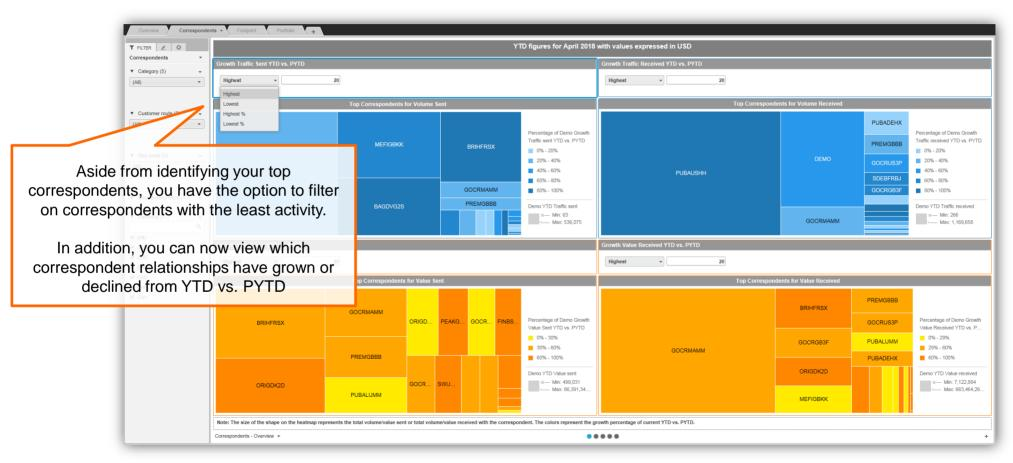






Correspondents

Quickly identify your top correspondents for each category, geo route, or currency

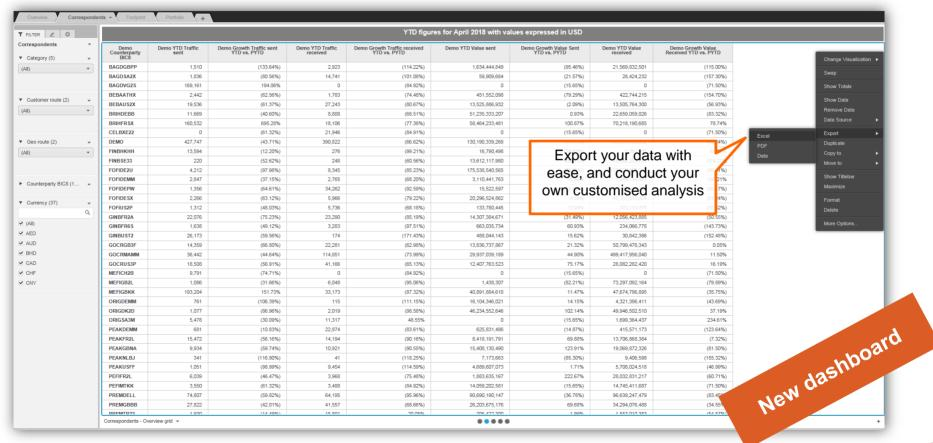






Correspondents

Data from the heat maps combined into one grid to facilitate further analysis

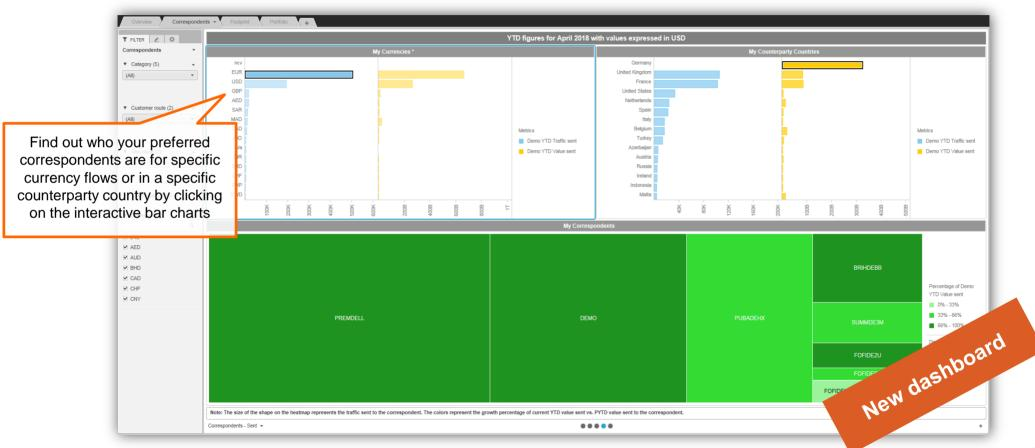






Correspondents

Immediately view your preferred correspondents according to currency or counterparty country

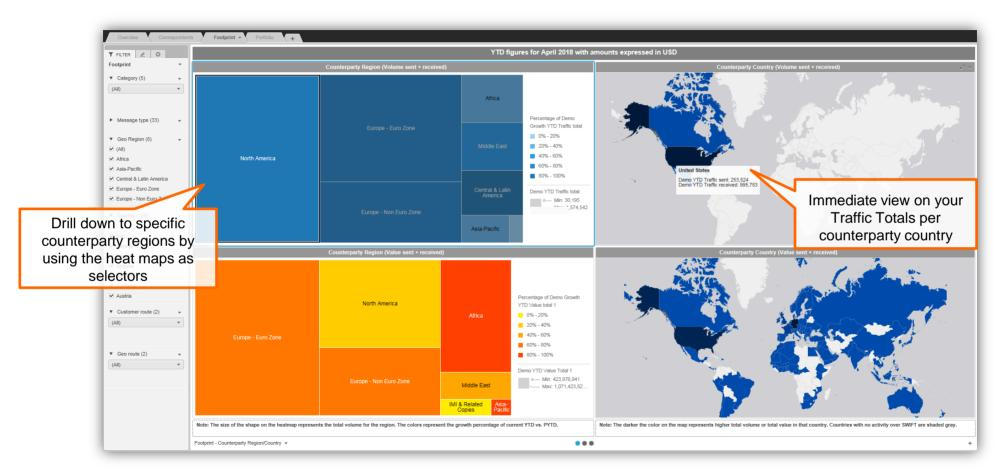






Footprint

Get insights into how your payments and trade finance messages are regionally concentrated

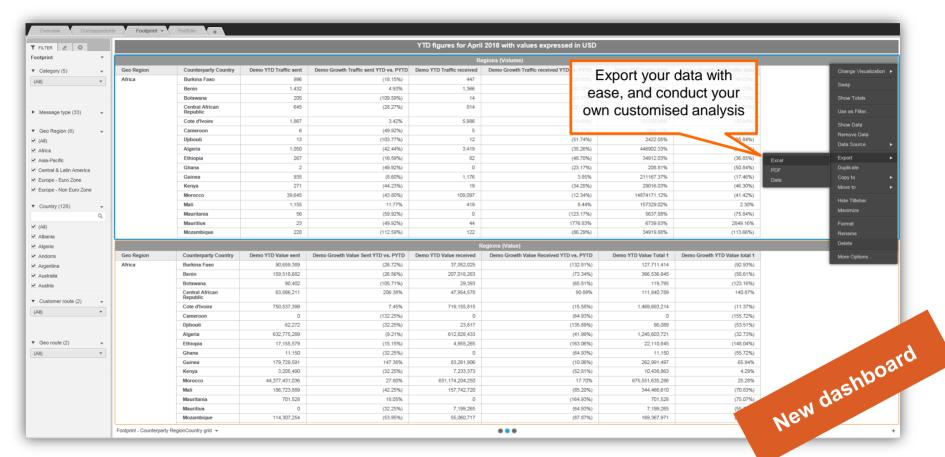






Footprint

Data from the heat map and world map combined into one grid to facilitate further analysis

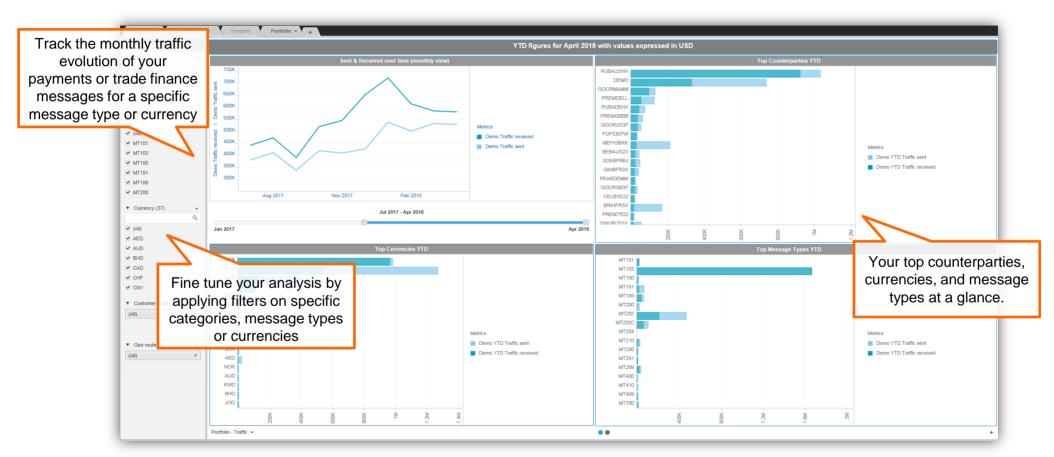






Portfolio

Manage your risk exposure by tracking your top correspondents by currency or message type







Find out more about Watch



Learn more on our e-training platform:

SWIFT Smart

Dedicated e-trainings on Watch Products available Access to this module is only available for swift.com registered users.



SWIFT Business Intelligence

Watch documentation



Customer Support



Documentation available on the Watch platform



Business Intelligence
Transaction Banking



Send us your feedback at watch@swift.com





www.swift.com