

# **SWIFT Certified Application**

# Collateral Management

Label Criteria 2017

This document explains the criteria required to obtain the SWIFT Certified Application - Collateral Management 2017 label.

27 January 2017

# **Table of Contents**

Pref	ace		3
1	The	Collateral Management Solution	
2	The	SWIFT Certified Application - Collateral Management Label	7
3	SWIF	FT Certified Application - Collateral Management Criteria 2017	8
	3.1	Certification Requirements	8
	3.2	Installed Customer Base	8
	3.3	Standards	8
	3.4	Direct Connectivity	12
	3.5	Messaging	14
	3.6	Message Validation (Syntax and Semantic)	15
	3.7	Collateral Management Rulebook	15
	3.8	Business Workflows	16
	3.9	User Interface	22
	3.10	Technical and Business Message Reconciliation	23
	3.11	Reference Data Integration	24
4	Mark	ceting and Sales	27
Α	SWI	FT MX Collateral Management Message Details	28
	A.1	SWIFT MX Message Name and Description	28
В	SWI	FT MT Collateral Management Message Details	31
	B.1	SWIFT MT Message Name and Description	31
С	Sum	mary of Label Requirements	33
	C.1	Label Requirements	33
Leg	al Noti	ces	38

## **Preface**

#### Purpose of the document

This document explains the criteria required to obtain the SWIFT Certified Application - Collateral Management 2017 label.

#### **Audience**

This document is for the following audience:

- Developers
- · Development managers
- Product managers
- SWIFT customers seeking to understand the SWIFT Certified Application Programme or involved in selecting third-party applications.

#### Related documentation

SWIFT Certified Application Programme Overview

The document provides an overview of the SWIFT Certified Application Programme. It describes the benefits of the programme for SWIFT registered providers that have a software application they want to certify for compatibility with SWIFT Standards, messaging services, and connectivity. This document also describes the application and validation processes that SWIFT uses to check such SWIFT compatibility. SWIFT's certification of an application is not an endorsement, warranty, or guarantee of any application, nor does it guarantee or assure any particular service level or outcome with regard to any certified application.

SWIFT Certified Application Technical Validation Guides

The documents explain in a detailed manner how SWIFT validates the application so that this application becomes SWIFT Certified.

- SWIFT MX Collateral Management documentation
- User Handbook
- Best Practices for the OTC Derivative Collateral Electronic Margin Messaging Process
  documents market practice and message usage guidelines in the area of Over-the-Counter
  (OTC) derivatives. This document is published by the Collateral Committee (Standards for the
  Electronic Exchange of OTC Derivative Margin Calls) of ISDA. It is available at <a href="https://www.isda.org">www.isda.org</a>
  and forms an integral part of the rulebook.

# 1 The Collateral Management Solution

#### **Background**

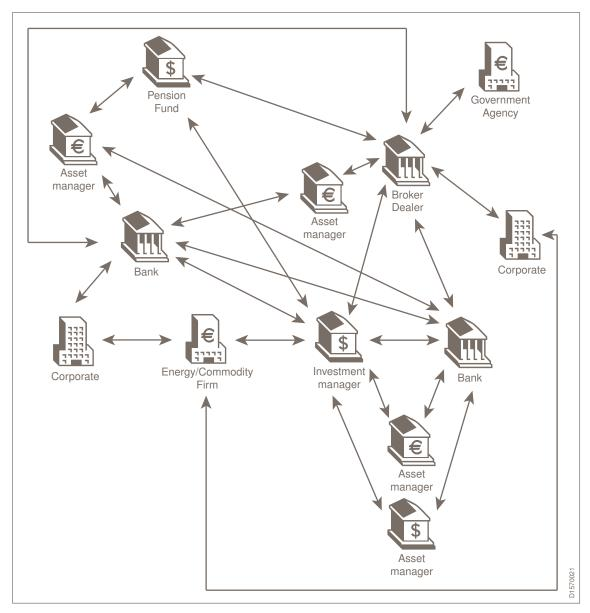
The financial crisis of 2008 and consecutive market disruptions required financial institutions to focus on timely and concise management of counterparty, credit, and other market risks.

Collateral Management operations are currently considered by the financial institutions to be one of the least automated and standardised processes. Due to its close link with risk management, the emphasis on having a scalable, controlled, and automated operational environment is crucial for many financial institutions.

In terms of current trends and practices in the market, financial institutions observe:

- an increased focus on collateralisation
- · a heightened risk awareness, demand for operational excellence
- a push for standardisation and automation, accompanied by clear cost consciousness
- a change in the regulatory landscape: increased focus on various risk types by regulators, globally

Collateral Management is a highly procedural activity which is spread across various functions and departments. The Triparty flows are mainly standardised and automated. However, today's market practice in the bilateral collateral management business line is to exchange information through email, phone, and faxes about margin call notices, substitution requests, and interest settlement. These exchanges are based on multiple non-standardised user-defined formats.



Leading market participants are currently working on completing the integration of their risk and collateral management processes with their trading, front-office, and back-office platforms.

#### The SWIFT Collateral Management solution

The SWIFT Collateral Management solution addresses both the automation of Triparty instructions and the inefficiencies of bilateral collateral management processes. The solution enables financial institutions involved in the collateral management business line to communicate with their counterparties, third-party agents, and clients in a standardised and automated manner. The solution is based on best practice guidelines proposed by the industry bodies such as the International Swaps and Derivatives Association (ISDA).

SWIFT offers a Collateral Management messaging solution targeted at brokers, banks, investment managers, hedge funds, custodians, corporates, service providers, Central Counterparty clearing houses (CCPs), and central banks. The solution covers all major instruments and markets across

multiple asset classes, including over-the-counter (OTC) derivatives, securities financing, fixed income, equities, listed derivatives, commodities, foreign exchanges (FX), and cash.

The Collateral Management solution provides messaging solutions for the following business processes:

- Triparty Collateral Management
- · Bilateral Collateral Management
  - margin call process
  - substitution process
  - interest payment process
  - reporting

# The SWIFT Certified Application - Collateral Management Label

#### Overview

The SWIFT Certified Application - Collateral Management label is aimed at business applications and middleware that support message creation and comprehension as well as Collateral Management events processing (for example, margin call processes, substitution process, interest payment processing).

The Collateral Management label is granted to business applications that adhere to a specific set of criteria linked to the support of SWIFT MX and MT messages, SWIFT connectivity, and SWIFT functionality.

#### **Elements of the Collateral Management label**

The number of elements that the business applications applying for the SWIFT Certified Application Collateral Management label must support depends on whether the application is intended for Bilateral Collateral Management or Triparty Collateral Management or both.

Users are developing additional rules and guidelines that will be included in the next edition of *The Rulebook*. For information about the market practices and message usage guidelines in the OTC derivatives business line, see the *ISDA Collateral Roadmap - Electronic Messaging* published by the ISDA Collateral Committee (Standards for the Electronic Exchange of OTC Derivative Margin Calls). This document is available at <a href="https://www.isda.org">www.isda.org</a> and forms an integral part of the rulebook.

#### For Bilateral Collateral Management

SWIFT Standards	14 MX Collateral Management messages 5 MT Collateral Instruction messages
SWIFTNet messaging service	FIN, InterAct in store-and-forward mode, and FileAct in store-and-forward mode
The Rulebook	Sets out the rules and best practice guidelines applicable to all Collateral Management solution users.

#### For Triparty Collateral Management

SWIFT Standards	3 MT Triparty Collateral instructions
SWIFTNet messaging service	FIN and FileAct in store-and-forward mode.
The Rulebook	Sets out the rules and best practice guidelines applicable to all Collateral Management solution users.

For the full list and description of SWIFT MX and MT Collateral Management messages, see <u>SWIFT Incoming and Outgoing Messages</u> on page 10.

# 3 SWIFT Certified Application - Collateral Management Criteria 2017

## 3.1 Certification Requirements

#### **New label**

Vendors applying for the SWIFT Certified Application - Collateral Management label for the first time must comply with all criteria as defined in this document.

#### Label renewal

Vendors that have been granted the SWIFT Certified Application - Collateral Management label in 2016 are required to prove compliance to the Standards Release (SR) 2017.

If the vendor has upgraded its application, then SWIFT will request details of the new functionalities that the vendor must demonstrate (for example, new functional validation required).

## 3.2 Installed Customer Base

#### Live customer reference

A minimum of one live customer must use the application.

By customer, SWIFT means a distinct financial institution that uses the product to send and receive messages over SWIFTNet.

SWIFT reserves the right to contact the relevant customer to validate the functionality of the application submitted for a SWIFT Certified Application label. A questionnaire is used as the basis for the customer validation. The questionnaire can be in the form of a telephone interview, an email, or a discussion at the customer site. The information provided by the customer is treated as confidential and is not disclosed, unless explicitly agreed with the customer.

Label requirement	Reference number 1	Mandatory		
A minimum of one customer must use the business application to validate and implement business flows and				
associated MX and/or MT messages.				

## 3.3 Standards

#### ISO 15022-compliant message standards

Only ISO 15022-compliant message standards are taken into consideration for the SWIFT Certified Application - Collateral Management label in 2017. The application must be able to support all fields and all mandatory and optional code words.

#### ISO 20022-compliant messages

Although ISO 20022 implementation is not mandatory to receive the 2017 SWIFT Certified Application - Collateral Management label, SWIFT strongly encourages Certified Application providers to plan for ISO 20022 adoption.

Applications that support ISO 20022 must comply with the following:

- ISO 20022 Harmonisation Charter
- ISO 20022 Version and Release Management Best Practices
- Recommendations for Implementation of ISO 20022 Messages Best Practices

Amongst other requirements, this implies that applications must:

- support the latest or previous version of ISO 20022 messages as available
- align its maintenance cycle with the MX release cycle
- · rely on the message specifications as published on MyStandards

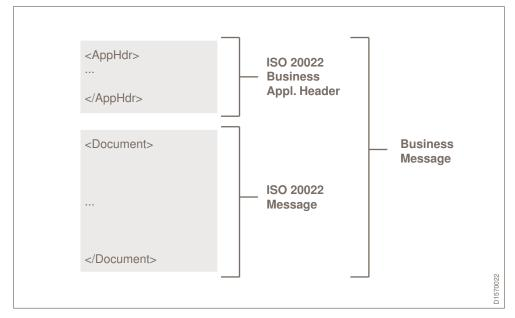
#### **Business Application Header (Bilateral Collateral Management only)**

In 2010, ISO introduced a Business Application Header to harmonise the access to operational data and make it easier to implement ISO 20022 messages.

The idea of the Business Application Header is to:

- extract routing and message feature information (such as sender, receiver, possible duplicate, signature, priority) from the business payload
- expose it in a header that can be accessed by business applications and middleware in the same way for all MX messages

The Business Application Header is network-independent and enables intermediate applications to access and update the routing information without having to touch the business payload.



The Busines Application Header is available as an additional XML schema, which comes on top of the business payload. It replaces the application header that is found today in some MX messages.

New ISO 200222 messages and new versions of existing MX messages will progressively require the Business Application Header.

The Business Application Header is published in the ISO 20022 Catalogue of Messages.

Label requirement	Reference number 3	Mandatory
The business application must support the ISO 20022 Business Application Header for routing and operational data processing.		

## 3.3.1 SWIFT Incoming and Outgoing Messages

#### Message types

#### **Bilateral Collateral Management**

The message types in scope are as follows:

Process	Message name	Message identifier
Margin Call	MarginCallRequest	colr.003.001.XX
	MarginCallResponse	colr.004.001.XX
	CollateralManagementCancellationRequest (1)	colr.005.001.XX
	CollateralManagementCancellationStatus (1)	colr.006.001.XX
	CollateralProposal	colr.007.001.XX
	CollateralProposalResponse	colr.008.001.XX
	MarginCallDisputeNotification	colr.009.001.XX
	CollateralValuationReport	colr.016.001.XX
Substitution	CollateralSubstitutionRequest	colr.010.001.XX
	CollateralSubstitutionResponse	colr.011.001.XX
	CollateralSubstitutionConfirmation	
Interest Payment	InterestPaymentRequest	colr.013.001.XX
InterestPaymentResponse  InterestPaymentStatement		colr.014.001.XX
		colr.015.001.XX

<sup>(1)</sup> This message can also be used to cancel and provide status on the Substitution process.

#### Securities and cash collateral

To allow for a complete bilateral life cycle, the application/middleware must also be able to send instructions for the actual posting of collateral:

Process	Message name	Message identifier
Securities collateral	Receive Free	MT 540
	Deliver Free	MT 542
	Receive Free Confirmation	MT 544
	Deliver Free Confirmation	MT 546
Cash collateral	General Financial Institution Transfer	MT 202

#### **Triparty Collateral Management**

Process	Message name	Message identifier
Instruction	Triparty Collateral Instruction	MT 527
Processing	Triparty Collateral Status and Processing Advice	MT 558
Reporting	Triparty Collateral and Exposure Statement	MT 569

#### Label requirements 4 and 5

Label requirement	Reference number 4	Mandatory
-------------------	--------------------	-----------

#### For Bilateral

The business application/middleware must support capture and mapping of business data to MT/MX messages. Support for all relevant message types published in the <u>User Handbook</u> is always required. Application software that targets intermediaries must demonstrate support for both incoming and outgoing messages.

Deviation from this rule is allowed, as long as each message is supported at least incoming or outgoing. The vendor must demonstrate that the automation pattern addresses the automation requirements of the targeted customer segment.

#### For Triparty

The business application must support the capture and mapping of business data to MT messages. Support for all relevant message types published in the <u>User Handbook</u> is always required. The vendor must demonstrate that the automation pattern addresses the automation requirements of the targeted customer segment

Label requirement	Reference number 5	Mandatory
-------------------	--------------------	-----------

The business application must demonstrate that:

- It can create incoming and outgoing messages for both parties of the collateral management activity in
  question (that is, the same message must be created both for "collateral giver" and "collateral taker"). In
  other words, the business application must be able to handle bilateral communications as well as
  unilateral communications for the same message type.
- It can create and understand the same message type with an updated status during the life cycle of a
  transaction. In other words, the application must be able to create collateral proposal or response
  messages with an updated status, if required by the business communication, and also be able to link
  them.

## 3.4 Direct Connectivity

#### Requirements

For direct connectivity, the vendor application must integrate with Alliance Access. A business application that does not connect directly to Alliance cannot be considered for a SWIFT Certified Application label.

The direct connection from the business application to Alliance Access can be achieved using one or more of the Alliance Access adapters:

- MQ Host Adapter (MQHA)
- Automated File Transfer (AFT)
- SOAP Host Adapter

The vendor must develop and test SWIFT application integration using Alliance Access 7.0 or 7.2. Proper support of either Alliance Access Release 7.0 or 7.2 is mandatory for the 2017 label.

The SWIFT Certified Application - Collateral Management label requires support for either Automated File Transfer (AFT) or an interactive link with MQ Host Adapter (MQHA) or SOAP.

#### Mandatory adapters

Messaging service	Standards	Interface	Mandatory adapter
InterAct in store-and- forward mode (for Bilateral)	MX	Alliance Access 7.0 or 7.2	AFT or MQHA or SOAP
FIN (for Bilateral and Triparty)	MT	Alliance Access 7.0 or 7.2	AFT or MQHA or SOAP
FileAct in store-and- forward mode	Any	Alliance Access 7.0 (client) or 7.2	AFT or MQHA or SOAP

#### Note

If the application supports several of the previously mentioned adapters, then the vendor may provide the appropriate evidence for some or all of them during the technical validation. SWIFT only publishes information for which evidence has been provided.

#### **SWIFTNet Release 7.2**

A mandatory upgrade to the underlying technology behind SWIFT's interface products is planned for 2017. The aim of the release is to continue to provide a highly secure and efficient SWIFT service for our customers in the years ahead.

#### Note

Release 7.2 support will become a mandatory requirement in 2018. SWIFT recommends that you test, plan, and prepare for this change accordingly during the course of 2017. Customers will expect statements about your readiness soon after general availability.

More details on the SWIFTNet Release 7.2 can be found on www.swift.com:

- Release 7.2
- User Handbook

#### **Local Authentication (LAU)**

Local Authentication provides integrity and authentication of files exchanged between Alliance Access and any application that connects through the application interface. Local Authentication requires that the sending entity and Alliance Access use the same key to compute a Local Authentication file signature. With the increased number of cyber-attacks on the financial industry, customers will expect message signing with LAU from their application providers.

#### Note

Although Local Authentication support is not mandatory to receive the 2017 SWIFT Certified Application label, SWIFT strongly encourages SWIFT Certified providers to plan for LAU support.

#### XMLv2 envelope

To connect to SWIFT through Alliance Access, the standard XMLv2 wrapper must be used. XMLv2 is a generic envelope format that has been made available for most adapters (MQHA, AFT, SOAP, and File Transfer).

Label requirement	Reference number 6	Mandatory
•		•

The business application must support the XML envelope format for MT, MX, and Files.

This envelope format is named XML version 2, and includes the following information:

Message

can be MT, MX, AnyXML, or File Format exchanged between business application and Alliance Access

MessageStatus

provides the result of Alliance Access validation processing, including error codes

TransmissionReport

contains the Transmission Notification and the original message

DeliveryReport

contains the Delivery Notification reconciled with the original message

DeliveryNotification

without the original message but with some reconciliation information

#### Connectivity summary

Label requirement Reference number 7 Mandatory	Label requirement	Mandatory
--	-------------------	-----------

The business application must integrate with SWIFT directly through one of the Alliance Access adapters on Release 7.0 (referenced in the table <u>Mandatory adapters</u> on page 12).

## 3.5 Messaging

The business application must support the following along with their associated features (for example, message validation):

- ISO 20022 protocol (for Bilateral)
- ISO 15022 protocol (for Triparty)
- InterAct
- FileAct in store-and-forward mode

Label requirement	Reference number 8	Mandatory
-------------------	--------------------	-----------

**For Bilateral**, the business application must support both the InterAct in store-and-forward mode and FileAct in store-and-forward mode protocols and adhere to the latest release of the <a href="SWIFTNet Messaging">SWIFTNet Messaging</a>
<a href="Operations Guide">Operations Guide</a> in the User Handbook.

**For Triparty**, the business application must support both FIN and FileAct in store-and-forward mode and adhere to the latest release of the <a href="SWIFTNet Messaging Operations Guide">SWIFTNet Messaging Operations Guide</a> in the User Handbook.

## 3.6 Message Validation (Syntax and Semantic)

Any incoming/outgoing message must be validated semantically and syntactically, as per the latest validation rules published in the latest version of the <u>User Handbook</u>.

Label requirement Reference number 9 Mandatory

**For Bilateral**, the business application must support XML Schema Definition (XSD), extended XML Validation rules, and the rulebooks that apply to the label under consideration.

**For Triparty**, the business application must support ISO 15022 standards validation rules and the rulebooks that apply to the label under consideration.

#### 3.6.1 Standards Release

All changes to existing message types and introduction of new message types must be supported by the application before live release date on the SWIFT network. If new messages are introduced or a significant modification has been made to existing messages, then SWIFT expects the application provider to provide adequate testing time to its customers before these messages go live and ensure continued compliance with the latest SWIFT Standards Release.

Label requirement	Reference number 10	Mandatory

The business application must support and test new changes to Collateral Management messages before the live release date on SWIFT network.

## 3.7 Collateral Management Rulebook

By subscribing to Collateral Management, each user undertakes to abide by a set of minimum rules. These rules are fully specified in the *Collateral Management Rulebook*, which is available in the <u>Collateral Management Service Description</u>. This Rulebook will be further enhanced during the piloting and future phases of the Collateral Management solution.

The Rulebook provides rules and guidelines for standardised usage of Collateral Management. It complements the messages description provided by SWIFT Standards, and aims to achieve more consistent business practice among users. SWIFT's publication of such rules and guidelines, and users' compliance with the Rulebook are valuable in a highly populated environment. In this environment, the risk of divergent practices is higher, which is detrimental to both straight-through processing and straight-through reporting.

Label requirement	Reference number 11	Mandatory
Label requirement	Reference number 11	Mandatory

The business application must demonstrate support for the minimum rules section of the *Collateral Management Solution Rulebook* published in the <u>User Handbook</u>.

### 3.8 Business Workflows

The business application must demonstrate information processing capabilities, and also basic workflow management capabilities. The application must be able to automate the processing of Collateral Management events using the correct messages. The scenarios shown provide a high-level overview for margin calls, substitution, and interest payment processes. However the applications must be able to support all Collateral Management messages as per the <a href="User Handbook">User Handbook</a>.

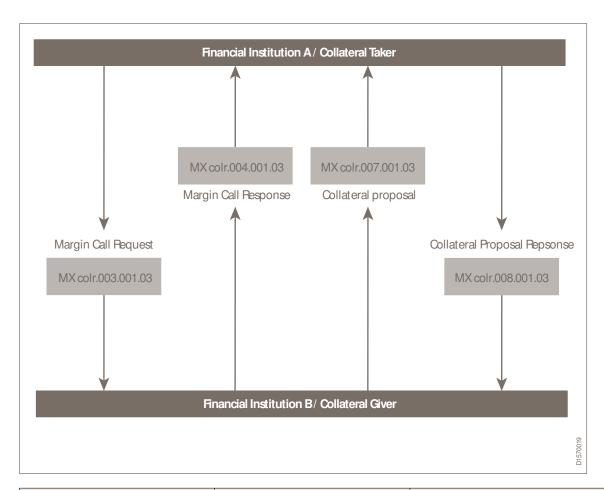
Back-office products must process incoming order status messages in such a way that the information received is used to update the status of the original transaction.

## 3.8.1 Bilateral Collateral Management Processing Automation

#### **Collateral Management Event 1: Margin Call Process**

This process covers the end-to-end processing of margin call: issuance, response, notification of collateral to be moved, and notification of dispute. The margin call information is exchanged when one of the parties is due to deliver a new margin amount to cover exposure on the underlying positions. Exchanged communication does not only cover the required margin amount but also incorporates the information about legal agreement terms, the data elements used to calculate the final margin requirement, the purpose of the margin, the details of respective collateral, and the settlement details.

The collateral management margining process takes place between the "collateral giver" and "collateral taker". The following example is one of the many scenarios that could be applied during the processing of a margin call. The scenario reflects the communication flow between two parties (financial institution A and B), based on the assumption that the margin call is fully agreed at the final stage.



Label requirement	Reference number 12	Mandatory

The business application must support **all** the MXs required for the Collateral Management event 1: Margin call process as listed in the <u>User Handbook</u>. Message support implies the capacity to capture the business payload, transform the payload into MX messages, and validate these messages against the SWIFT Standards and dedicated solution rulebook (when available).

The list of current SWIFT MX messages for Collateral Management event 1: Margin call process is as follows:

Process	Message name	Message identifier
Margin Call	MarginCallRequest	colr.003.001.03

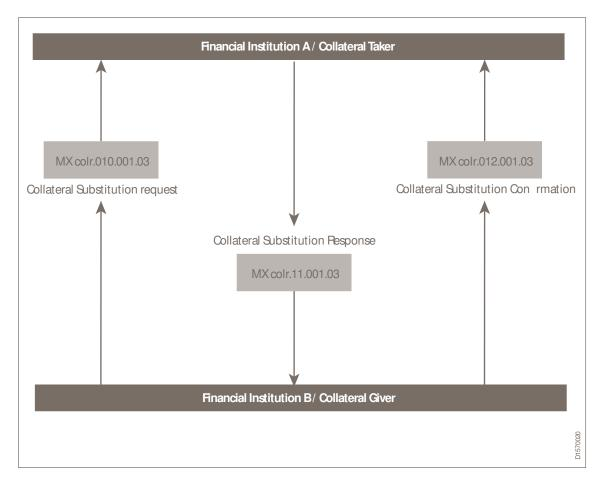
Process	Message name	Message identifier
	MarginCallResponse	colr.004.001.03
	CollateralManagementCancellationRequest (1)	colr.005.001.03
	CollateralManagementCancellationStatus (1)	colr.006.001.03
	CollateralProposal	colr.007.001.03
	CollateralProposalResponse	colr.008.001.03
	MarginCallDisputeNotification	colr.009.001.03

<sup>1)</sup> This message can also be used to cancel and provide status on the substitution process.

#### **Collateral Management Event 2: Substitution Processing**

The substitution process indicates the replacement of one type of settled collateral with an equal value of another collateral type. This process can be performed during the same day or over a period of time. The proposed message flow covers the end to end message exchange starting from the initial request for substitution and expected responses for this message including the confirmation of substitution.

The following diagram shows an example of a substitution process.



#### Reference number 13

Label requirement	Reference number 13	Mandatory

The business application must support **all** the MX messages required for the Collateral Management event 2: Substitution process as listed in the <u>User Handbook</u>. Message support implies the capacity to capture the business payload, transform the payload into MX messages, and validate these messages against the SWIFT Standards and dedicated solution rulebook (when available).

The list of current SWIFT MX messages for Collateral Management event 2: Substitution process is as follows:

Process	Message name	Message identifier
Substitution	CollateralSubstitutionRequest	colr.010.001.03
	CollateralSubstitutionResponse	colr.011.001.03
	CollateralSubstitutionConfirmation	colr.012.001.03
	CollateralManagementCancellationRequest	colr.005.001.03
	CollateralManagementCancellationStatus	colr.006.001.03

Additional business requirements dependent upon the compliance with reference number 13:

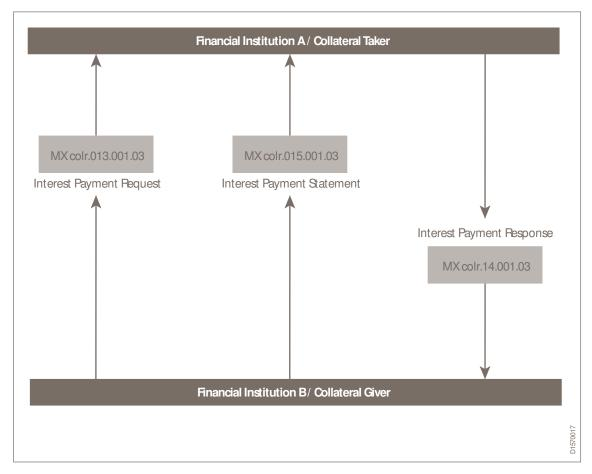
Label requirement	Reference number 14	Mandatory
-------------------	---------------------	-----------

The business application must perform and monitor the substitution message exchange over multiple days, if required by the underlying transaction.

#### **Collateral Management Event 3: Interest Payment Process**

As part of the collateral management process, counterparts involved in the margining activity are mandated to exchange the accrued interest on the cash collateral balance at a predefined frequency as described in the legal agreements.

Example of the Interest payment process:



Label requirement Reference number 15 Mandatory
---

The business application must support **all** the MX messages required for the Collateral Management event 3: Interest payment process as listed in the <u>User Handbook</u>. Message support implies the capacity to capture business payloads, transform them into MX messages, and validate them against the SWIFT Standards and dedicated solution rulebook (when available).

The list of current SWIFT MX messages for Collateral Management event 3: Interest payment process is as follows:

Process	Message name	Message identifier
Interest Payment	InterestPaymentRequest	colr.013.001.03
	InterestPaymentResponse	colr.014.001.03
	InterestPaymentStatement	colr.015.001.03

Additional business requirements dependent upon the compliance with reference number 15:

Label requirement	Reference number 16	Mandatory
The business application must perform and monitor the interest payment message exchange over multiple		

The business application must perform and monitor the interest payment message exchange over multiple days and has the capability to create messages on ad-hoc basis for a certain time frame.

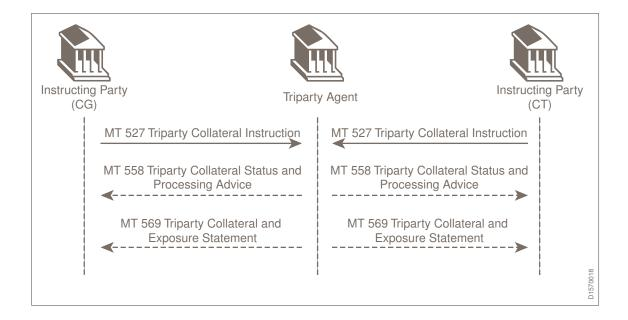
#### **Collateral Management Event 4: Reporting**

The SWIFT Collateral Management solution also provides the functionality to communicate proprietary files and reports between counterparties and/or third-party vendors offering services such as portfolio reconciliation.

The SWIFTNet messaging service FileAct caters for this requirement.

Label requirement	Reference number 17	Mandatory
The business application must support the FileAct in store-and-forward mode protocol and adhere to the		
latest release of the SWIFTNet Messaging Operations Guide, for Collateral Management event 4: Reporting		

## 3.8.2 Triparty Collateral Management Processing Automation



Label requirement	Reference number 18	Mandatory
•		•

The business application must support **all** the MT messages required for the Triparty Collateral Management processes as listed in the <u>User Handbook</u>. Message support implies the capacity to capture business payloads, transform them into MT messages, and validate them against the SWIFT Standards and dedicated solution rulebook (when available).

Process	Message name	Message identifier
Instruction	Triparty Collateral Instruction	MT527
Processing	Triparty Collateral Status and Processing Advice	MT558
Reporting	Triparty Collateral and Exposure Statement	MT569

### 3.9 User Interface

Whenever relevant, SWIFT expects the business application to offer a Graphical User Interface (GUI).

SWIFT expects the application to offer a graphical interface for enhancements on collateral management events and to allow automation of message correction.

## 3.9.1 Message Viewer

The business application must be able to browse incoming and outgoing SWIFT messages in a formatted way. In particular, MX and MT messages must be visualised using a user-friendly GUI or web browser that offer business meaningful fields (or a reference to the meaning of an XML tag field code).

Label requirement	Reference number 19	Mandatory
-------------------	---------------------	-----------

The business application must support message visualisation for every message type requested by the SWIFT Certified Application label.

## 3.9.2 Message Entry

The Graphical User Interface (GUI) or a web-based browser, if present, must allow a user to input manually any relevant SWIFT message. The message entry tool must cater for some data input validation at message field level - any invalid entry must be flagged, and the user prompted to correct the input.

Label requirement	Reference number 20	Mandatory

The business application must support an entry screen for every message type that is eligible to be sent to SWIFT for this label.

## 3.9.3 Message Repair

The Graphical User Interface (GUI) or the web-based browser, if present, must allow a user to modify manually any relevant SWIFT message.

Label requirement	Reference number 21	Mandatory
The business application must provide a repair station.		

## 3.10 Technical and Business Message Reconciliation

SWIFT validates messages at different levels and provides notification relating to the validation and transmission results of the sent messages. The application must capture these notifications and ensure technical reconciliation, error handling, repair, and retransmission.

Label requirement Reference number 22 Mandatory	
---	--

The business application must reconcile message with the three different levels of reconciliation mechanisms:

- Interface reconciliation (Information notification)
- · Network reconciliation (Transmission notification)
- Counterparty reconciliation (Delivery notification)

#### Additional **Business reconciliation** requirements:

Label requirement	Reference number 23	Mandatory
-------------------	---------------------	-----------

The business application must implement and demonstrate the following capabilities for business reconciliation purposes:

- Ability to create a unique transaction ID (for example, margin call ID, substitution ID) and link to
  consecutive message flows (business responses) in line with the suggested Standards guidelines
  published in the User Handbook
- For bilateral collateral management, the capability to link related InterAct messages (SWIFT MX standards) with files transported through FileAct and display information jointly. Assure that there is synchronisation between unstructured data file in FileAct and structured data in InterAct.
- Functionality to implement, store, and maintain data elements related to counterparty details (for example, legal name, BIC, servicing agent), legal agreements (for example, legal agreement identifications)
- Functionality to track and report audit trail end to end on a specific transaction (for example, unique margin call transaction with all linked messages)

## 3.11 Reference Data Integration

The application must support the directories that are documented in this section.

Optional directories are clearly identified as such.

## 3.11.1 BIC Directory

#### Overview

The application must provide access to the BIC Directory (or the eventual replacements of the BIC Directory: BIC Plus or BIC Directory 2018) both for message validation and as a look-up function in the message creation and message repair stations.

It is the responsibility of directory subscribers at all times to make sure that they use the latest version of the BIC Directory. As such, SWIFT expects the application to support the BIC Directory monthly update in an efficient manner without disrupting customer operations.

#### Retrieval functionality during message composition

The BICs contained in the BIC Directory, BIC Plus, and BIC Directory 2018 can be used in various fields of the SWIFT messages. The absence of BICs in these fields is one of the major obstacles to straight-through processing (STP) and causes manual intervention on the recipient side. SWIFT expects vendors to provide an integrated interface within their application to make it possible for users to retrieve and input correctly formatted BICs into the proper fields.

#### Search functionality

The user must be able to enter a number of search criteria, such as bank name or address, to perform a search, and to get a list of results. From this result window, the user must be able to select the required BICs and copy these into the different bank identifier fields of the message (that is, the transaction).

If the search criteria return no results, then the user must be alerted that no BIC is available. If the user manually enters an invalid BIC, then the application must send an alert notifying the user that this BIC is not valid.

#### Available format and delivery

Flat file in XML or TXT format.

#### **Delivery**

The BIC Directory, BIC Plus, and BIC Directory 2018 are downloadable in a manual or automated manner from the <u>SWIFTRef Access Point</u> in full and delta versions. Upon request, they can also be delivered through FileAct.

The BIC Directory, BIC Plus, and BIC Directory 2018 must either be copied into the application repository system or stored in the back office for access by the vendor application through a defined interface.

## 3.11.2 Bank Directory Plus (Optional)

#### Content

Bank Directory Plus contains the following information:

- All BIC11s from the ISO registry (more than 200 countries), from connected and non-connected financial institutions and corporates active on FIN, FileAct, and/or InterAct.
- All LEI (Legal Entity Identifier) from the endorsed LOUs (Local Operating Units).
- · Name and address details for each BIC
- FIN service codes
- National clearing codes (160+ countries), including CHIPS, TARGET, and EBA data. For a limited number of countries (10+), national codes are also provided with name and address in local language (for example, China, Japan, Russia).
- Bank hierarchy information
- · Country, currency, and holiday information
- · Timezone information

#### **Available formats**

Flat file in XML or TXT format

#### **Delivery**

The Bank Directory Plus is downloadable in a manual or automated manner from the <u>SWIFTRef</u> <u>Access Point</u> in full and delta versions. Upon request it can also be delivered through FileAct.

## 3.11.3 IBAN Plus (Optional)

#### Content

The IBAN Plus directory contains the following information:

- IBAN country formats
  - IBAN country prefix
  - IBAN length
  - Bank code length, composition, and position within the IBAN
- Institution name and country
- Institution bank and branch codes in the formats as embedded in IBANs
- · Institution BICs as issued together with the IBANs to the account holders
- · Data for the SEPA countries and the non-SEPA countries that adopted the IBAN
- Updates to the file when new IBAN country formats are registered with SWIFT in its capacity as the ISO IBAN registry

The directory is ideal for accurate derivation of BIC from IBAN, covering 68 IBAN countries (including all SEPA countries).

#### **Available formats**

Flat file in XML or TXT format

#### **Delivery**

The IBAN Plus is downloadable in a manual or automated manner from the <u>SWIFTRef Access</u> Point in full and delta versions. Upon request it can also be delivered through FileAct.

## 3.11.4 SWIFTRef Business Applications

#### Introduction

SWIFTRef offers a portfolio of reference data products and services. Data is maintained in a flexible relational database and accessible in a choice of formats and delivery channels matched to business needs.

#### **Purpose**

Application vendors are able to access BICs, National bank/Sort codes, IBAN data, payment routing data (including SEPA and other payment systems), Standard Settlement Instructions (SSIs), LEIs, MICs (Market Identification Codes), BRNs (Business Registration Numbers), GIINs (Global Intermediary Identification Numbers), and more. Through SWIFTRef, vendors can ensure that their applications support the most accurate and up-to-date reference and entity data for smooth payments initiation and processing.

#### Related information

Additional information about SWIFTRef for application vendors is available on <a href="mailto:swiftref.swift.com/swiftref-business-applications">swiftref.swift.com/swiftref.swiftref.swift.com/swiftref.swift

# 4 Marketing and Sales

#### Requirements

In order to maximise the business value of the SWIFT Certified Application - Collateral Management label, collaboration between SWIFT and the vendor is expected. More specifically, the vendor must provide SWIFT, under a non-disclosure agreement, with the following information:

- A list of customers actively using the application in a SWIFT context
   The list must contain the institution name, location, and an overview of the integration scope (domain, features, and sites) for the current and previous year.
- · A list of all customers active in the financial sector
- A product roadmap for 2017 and 2018 containing the plans for further developments, SWIFT support, and new releases
- A complete set of documentation, including feature overview, SWIFT adapters, workflow engine capability, and user manuals

In addition, the vendor must dedicate a page of their web site to describe the SWIFT Certified Application used in a SWIFT context.

# A SWIFT MX Collateral Management Message Details

## A.1 SWIFT MX Message Name and Description

Message name	Message description
CollateralManagementCancellationRequest	The following parties send this message:
	the collateral taker or its collateral manager to the collateral giver or its collateral manager
	the collateral giver or its collateral manager to the collateral taker or its collateral manager
	It is used to request the cancellation of the following previously sent messages:
	MarginCallRequest message
	MarginCallResponse message
	CollateralProposal message
	CollateralProposalResponse message
	MarginCallDisputeNotification message
	CollateralSubstitutionRequest message
	This message can also be used to cancel and provide status on the Substitution process.
CollateralManagementCancellationStatus	The following parties send this message:
	the collateral taker or its collateral manager to the collateral giver or its collateral manager
	the collateral giver or its collateral manager to the collateral taker or its collateral manager
	This message is used to provide the status of the CollateralManagementCancellationRequest message previously received.
	This message can also be used to cancel and provide status on the Substitution process.
CollateralProposal	The collateral giver or its collateral manager sends this message to the collateral taker or its collateral manager, to propose the collateral to be delivered. This message is used for both initial collateral proposal and subsequent counter proposals.
CollateralProposalResponse	The collateral taker or its collateral manager sends this message to the collateral giver or its collateral manager to either accept or reject the collateral which has been proposed for the margin call. This message applies to both initial and counter proposals.

Message name	Message description
CollateralSubstitutionRequest	The collateral giver or its collateral manager sends this message to the collateral taker or its collateral manager. It is used to request a substitution of collateral by specifying the collateral to be returned and proposing the new type or types of collateral to be delivered.
	There are cases where the collateral taker can initiate the CollateralSubstitutionRequest message, for example in case of breach in the concentration limit.
CollateralSubstitutionConfirmation	The following parties send this message:
	the collateral taker or its collateral manager to the collateral giver or its collateral manager
	the collateral giver or its collateral manager to the collateral taker or its collateral manager
	This message confirms the collateral delivery.
	The collateral taker only releases the return of collateral when the new piece of collateral is received. The collateral giver sends the collateral taker the notification that the collateral substitution (that is, a new piece or pieces of collateral) has been released. In the event that multiple pieces of collateral are being delivered in place of the collateral due to be returned by the giver, this message must only be generated once all collateral pieces have been agreed between both parties. Then the taker confirms the collateral substitution (that is all pieces have been received) and acknowledges return of collateral.
CollateralSubstitutionResponse	The collateral taker or its collateral manager sends this message to the collateral giver or its collateral manager. This is a response to the CollateralSubstitutionRequest message and the collateral proposed in the substitution request can be accepted or rejected.
CollateralValuationReport	One of the following parties sends this message:
	the collateral giver, or its collateral manager, to the collateral taker, or its collateral manager
	the collateral taker, or its collateral manager to the collateral giver, or its collateral manager
InterestPaymentRequest	The collateral giver or its collateral manager sends this message to the collateral taker or its collateral manager. It is used to request the payment of interests calculated based on the amount of collateral that has been posted.
InterestPaymentResponse	The collateral taker or its collateral manager sends this message to the collateral giver or its collateral manager. This is a response to the InterestRequestMessage and the amount of interest claimed can be accepted or rejected.
InterestPaymentStatement	The collateral giver or its collateral manager sends this message to the collateral taker or its collateral manager. It is used to report the interest amounts calculated based on the effective posted collateral amount, over a specific period of time agreed by both parties.

Message name	Message description
MarginCallDisputeNotification	The collateral taker or its collateral manager sends this message to the collateral giver or its collateral manager to acknowledge the notification of the dispute (either full or partial dispute).
MarginCallRequest	The collateral taker or its collateral manager sends this message to the collateral giver or its collateral manager. It is used to request new collateral at the initiation of an exposure or to request additional collateral.
MarginCallResponse	The collateral giver or its collateral manager sends this message to the collateral taker or its collateral manager. This is a response to the MarginCallRequest message. The margin call can be accepted, fully disputed or partially disputed.

# B SWIFT MT Collateral Management Message Details

# **B.1** SWIFT MT Message Name and Description

Message name	Message description	
MT 527	A trading party sends this message to its triparty agent to instruct the agent to perform a specific action on a collateral management transaction.	
	An account owner also sends this message to an account servicer where the account servicer manages the account at the triparty agent on behalf of the trading party.	
	The account owner may be:	
	a global custodian that manages an account with a triparty agent on behalf of its client	
	an investment management institution	
	a broker-dealer that has an account with its custodian	
	This message is also used to request the cancellation of a previously sent Triparty Collateral Instruction.	
	The message may also be used to:	
	re-send a message previously sent (sub-function of the message is DUPL)	
	provide a third party with a copy of the message for information (sub-function of the message is COPY)	
	re-send to a third party a copy of the message for information (sub-function of the message is CODU)	
MT 558	A triparty agent sends this message after the receipt of a collateral instruction from its client.	
	In this message, the Sender is the triparty agent and the Receiver is either the collateral taker or the collateral giver or their account servicer.	
	This message provides valuation results as well as the status of the collateral instruction and the status of the proposed collateral movements (cash and securities).	
	The message may also be used to:	
	re-send a message previously sent (sub-function of the message is DUPL)	
	provide a third party with a copy of the message for information (sub-function of the message is COPY)	
	re-send to a third party a copy of the message for information (sub-function of the message is CODU)	

Message name	Message description	
MT 569	A triparty agent sends this message to both the collateral giver and the collateral taker or to an account servicer, who manages the account at the triparty agent on behalf of a trading party.	
	This message is sent in the following circumstances:	
	after all collateral movements have been affected (after settlement-initiated) to show the end (fixed) positions (current status)	
	or, taking into account all collateral management instructions, including pending initiation and/or initiated	
	This message is sent to provide the details of the valuation of both the collateral and the exposure.	

## C Summary of Label Requirements

## C.1 Label Requirements

Label requirement	Reference number 1	Mandatory
-------------------	--------------------	-----------

A minimum of one customer must use the business application to validate and implement business flows and associated MX and/or MT messages.

Label requirement	Reference number 2	Mandatory
-------------------	--------------------	-----------

#### For Bilateral

The business application/middleware must support at least two MX messages, one MT message for securities collateral, and one MT message for cash collateral (see <a href="SWIFT Incoming and Outgoing Messages">SWIFT Incoming and Outgoing Messages</a> on page 10). Message support implies the capacity to capture business payload, transform them into MX/MT messages, and validate them against the SWIFT Standards and dedicated solution rulebook (when available).

#### For Triparty

The business application/middleware must support all the Triparty MT messages. Message support implies the capacity to capture the business payload, transform the payload into MX/MT messages, and validate these messages against the SWIFT Standards and dedicated solution rulebook (when available).

The business application must support the ISO 20022 Business Application Header for routing and operational data processing.

Label requirement	Reference number 4	Mandatory
-------------------	--------------------	-----------

#### For Bilateral

The business application/middleware must support capture and mapping of business data to MT/MX messages. Support for all relevant message types published in the <u>User Handbook</u> is always required. Application software that targets intermediaries must demonstrate support for both incoming and outgoing messages.

Deviation from this rule is allowed, as long as each message is supported at least incoming or outgoing. The vendor must demonstrate that the automation pattern addresses the automation requirements of the targeted customer segment.

#### For Triparty

The business application must support the capture and mapping of business data to MT messages. Support for all relevant message types published in the <u>User Handbook</u> is always required. The vendor must demonstrate that the automation pattern addresses the automation requirements of the targeted customer segment

Label requirement	Reference number 5	Mandatory
-------------------	--------------------	-----------

The business application must demonstrate that:

- It can create incoming and outgoing messages for both parties of the collateral management activity in
  question (that is, the same message must be created both for "collateral giver" and "collateral taker"). In
  other words, the business application must be able to handle bilateral communications as well as
  unilateral communications for the same message type.
- It can create and understand the same message type with an updated status during the life cycle of a
  transaction. In other words, the application must be able to create collateral proposal or response
  messages with an updated status, if required by the business communication, and also be able to link
  them.

#### Label requirement Reference number 6 Mandatory

The business application must support the XML envelope format for MT, MX, and Files.

This envelope format is named XML version 2, and includes the following information:

#### Message

can be MT, MX, Any XML, or File Format exchanged between business application and Alliance Access

#### MessageStatus

provides the result of Alliance Access validation processing, including error codes

#### TransmissionReport

contains the Transmission Notification and the original message

#### DeliveryReport

contains the Delivery Notification reconciled with the original message

#### DeliveryNotification

without the original message but with some reconciliation information

The business application must integrate with SWIFT directly through one of the Alliance Access adapters on Release 7.0 (referenced in the table <u>Mandatory adapters</u> on page 12).

Label requirement	Reference number 8	Mandatory
_	1	-

**For Bilateral**, the business application must support both the InterAct in store-and-forward mode and FileAct in store-and-forward mode protocols and adhere to the latest release of the <a href="SWIFTNet Messaging">SWIFTNet Messaging</a>
<a href="Operations Guide">Operations Guide</a> in the User Handbook.

**For Triparty**, the business application must support both FIN and FileAct in store-and-forward mode and adhere to the latest release of the SWIFTNet Messaging Operations Guide in the User Handbook.

#### Label requirement Reference number 9 Mandatory

**For Bilateral**, the business application must support XML Schema Definition (XSD), extended XML Validation rules, and the rulebooks that apply to the label under consideration.

**For Triparty**, the business application must support ISO 15022 standards validation rules and the rulebooks that apply to the label under consideration.

#### Label requirement Reference number 10 Mandatory

The business application must support and test new changes to Collateral Management messages before the live release date on SWIFT network.

#### Label requirement Reference number 11 Mandatory

The business application must demonstrate support for the minimum rules section of the *Collateral Management Solution Rulebook* published in the <u>User Handbook</u>.

#### Label requirement Reference number 12 Mandatory

The business application must support **all** the MXs required for the Collateral Management event 1: Margin call process as listed in the <u>User Handbook</u>. Message support implies the capacity to capture the business payload, transform the payload into MX messages, and validate these messages against the SWIFT Standards and dedicated solution rulebook (when available).

#### Reference number 13

Label requirement	Reference number 13	Mandatory
·		_

The business application must support **all** the MX messages required for the Collateral Management event 2: Substitution process as listed in the <u>User Handbook</u>. Message support implies the capacity to capture the business payload, transform the payload into MX messages, and validate these messages against the SWIFT Standards and dedicated solution rulebook (when available).

#### Label requirement Reference number 14 Mandatory

The business application must perform and monitor the substitution message exchange over multiple days, if required by the underlying transaction.

#### Label requirement Reference number 15 Mandatory

The business application must support **all** the MX messages required for the Collateral Management event 3: Interest payment process as listed in the <u>User Handbook</u>. Message support implies the capacity to capture business payloads, transform them into MX messages, and validate them against the SWIFT Standards and dedicated solution rulebook (when available).

Label requirement	Reference number 16	Mandatory	,

The business application must perform and monitor the interest payment message exchange over multiple days and has the capability to create messages on ad-hoc basis for a certain time frame.

#### Label requirement Reference number 17 Mandatory

The business application must support the FileAct in store-and-forward mode protocol and adhere to the latest release of the <u>SWIFTNet Messaging Operations Guide</u>, for Collateral Management event 4: Reporting.

#### Label requirement Reference number 18 Mandatory

The business application must support **all** the MT messages required for the Triparty Collateral Management processes as listed in the <u>User Handbook</u>. Message support implies the capacity to capture business payloads, transform them into MT messages, and validate them against the SWIFT Standards and dedicated solution rulebook (when available).

#### Label requirement Reference number 19 Mandatory

The business application must support message visualisation for every message type requested by the SWIFT Certified Application label.

#### Label requirement Reference number 20 Mandatory

The business application must support an entry screen for every message type that is eligible to be sent to SWIFT for this label.

Label requirement	Reference number 21	Mandatory
-------------------	---------------------	-----------

The business application must provide a repair station.

#### Label requirement Reference number 22 Mandatory

The business application must reconcile message with the three different levels of reconciliation mechanisms:

- Interface reconciliation (Information notification)
- · Network reconciliation (Transmission notification)
- Counterparty reconciliation (Delivery notification)

#### Additional Business reconciliation requirements:

Label requirement	Reference number 23	Mandatory
-------------------	---------------------	-----------

The business application must implement and demonstrate the following capabilities for business reconciliation purposes:

- Ability to create a unique transaction ID (for example, margin call ID, substitution ID) and link to consecutive message flows (business responses) in line with the suggested Standards guidelines published in the User Handbook
- For bilateral collateral management, the capability to link related InterAct messages (SWIFT MX standards) with files transported through FileAct and display information jointly. Assure that there is synchronisation between unstructured data file in FileAct and structured data in InterAct.
- Functionality to implement, store, and maintain data elements related to counterparty details (for example, legal name, BIC, servicing agent), legal agreements (for example, legal agreement identifications)
- Functionality to track and report audit trail end to end on a specific transaction (for example, unique margin call transaction with all linked messages)

# **Legal Notices**

#### Copyright

SWIFT © 2017. All rights reserved.

#### **Restricted Distribution**

Do not distribute this publication outside your organisation unless your subscription or order expressly grants you that right, in which case ensure you comply with any other applicable conditions.

#### **Disclaimer**

The information in this publication may change from time to time. You must always refer to the latest available version.

#### **Translations**

The English version of SWIFT documentation is the only official and binding version.

#### **Trademarks**

SWIFT is the trade name of S.W.I.F.T. SCRL. The following are registered trademarks of SWIFT: the SWIFT logo, SWIFT, SWIFTNet, Accord, Sibos, 3SKey, Innotribe, the Standards Forum logo, MyStandards, and SWIFT Institute. Other product, service, or company names in this publication are trade names, trademarks, or registered trademarks of their respective owners.