

A guide to visuals in Traffic Analytics

Trade Finance dashboard – my counterparty countries

Business Intelligence solutions, Watch team



My Counterparty Countries

Utilize this dashboard to:

- Monitor your traffic to and from a country
- ✓ Identify top countries and corridors on SWIFT
- Benchmark your traffic and trends with Market totals
- ✓ Understand your activity share in country corridors



Business State of the art Focus visuals

Filtering and Calculations

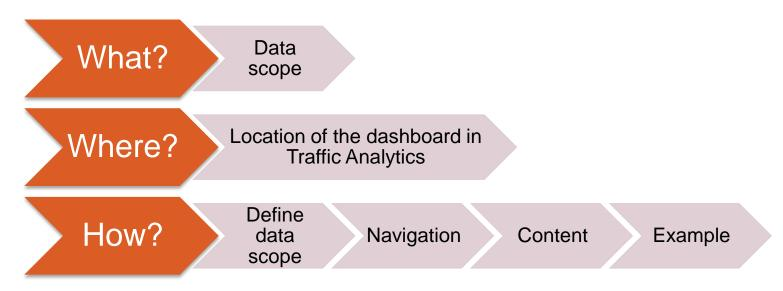
Immediate Insights







Trade Finance Dashboard – My Counterparty Countries







What?

Trade Finance Dashboard— My Counterparty Countries

Data scope:

- MT400 & MT700
- Live and delivered messages
- Sent and received

What do I get from this dashboard?

- My traffic to/from counterparty countries
- Total SWIFT to/from counterparty countries
- Activity Shares





Locating the dashboard





Shared folder

Documentation

About us

Contact Us

Data playground (Wizards)

Customize and query data according to your requirements

Traffic Analytics

- > FIN Traffic
- > FileAct Traffic
- > InterAct Traffic

Banking Analytics

- > FIN Value
- > FIN FX Value

Premium > Payments

Banking Analytics

- > Trade Finance
- > Treasury > Rankings

Data visualisation

Pre-defined visual dashboards

Payments Trade Finance

Focus on MT700s and Focus on MT103s and MT400s allowing you to MT202s allowing you to analyse and benchmark analyse and benchmark your trade finance traffic. your payment traffic.

Rankings

This dashboard looks at your rankings on SWIFT, per market, and per message type.

Quick links

- > Go back to folder view
- > Billing Analytics
- > Message Cost Analytics



Watch Analytics

Shared folder

Documentation

About us

Contact Us

Sep 2016

Overview of Trade Finance



My Entities





My Counterparty Groups

Enriched analysis



Import L/C Confirmation



Export L/C Confirmation

Executive reports







- > Watch Analytics homepage > Payments dashboards > Ranking dashboards





Defining data scope



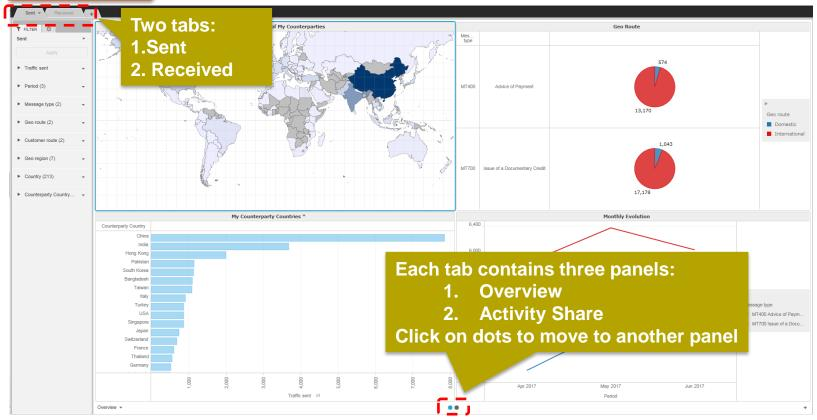






How?

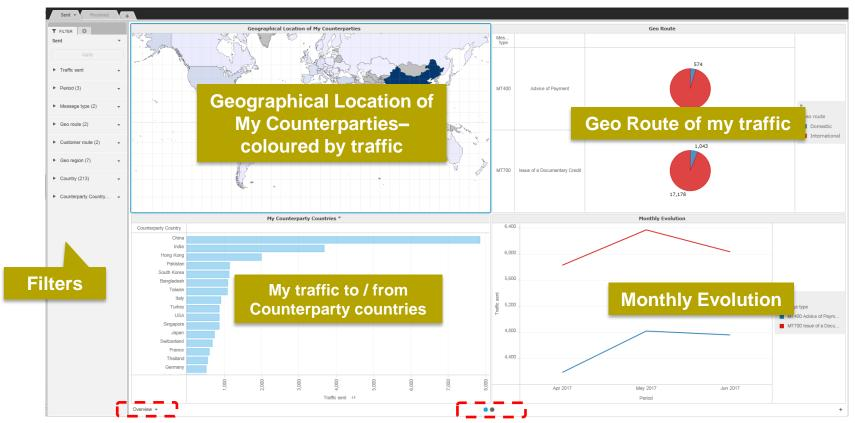
Navigating in the dashboard





BusinessIntelligence

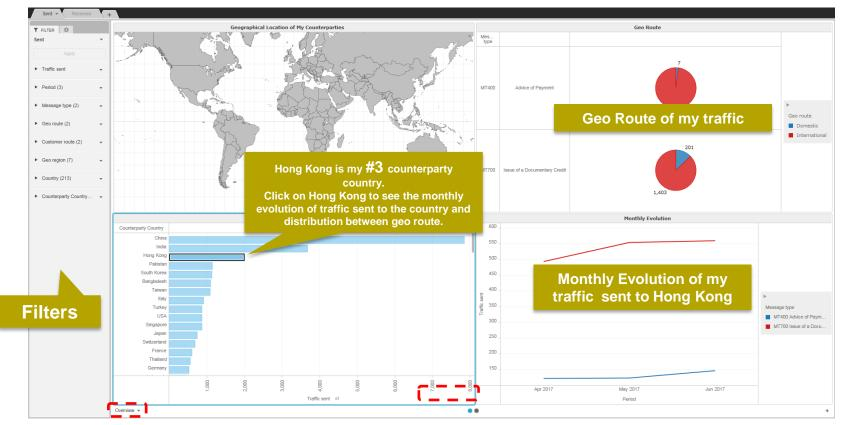
1st Panel: Overview





1st Panel: Overview

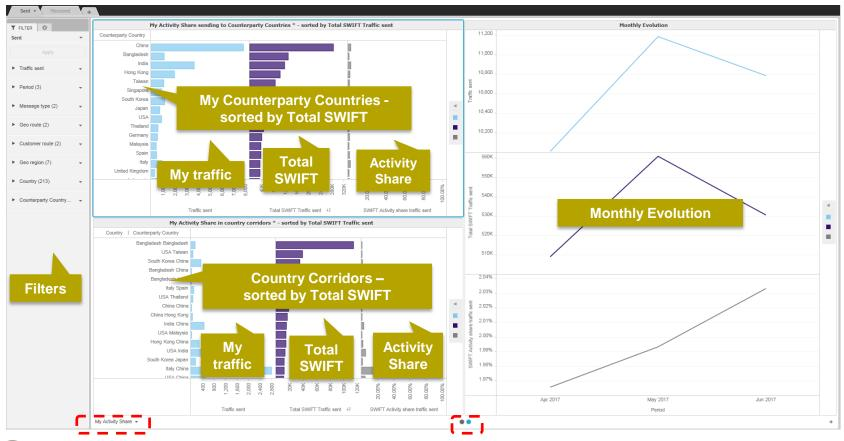






2nd Panel: Activity Share

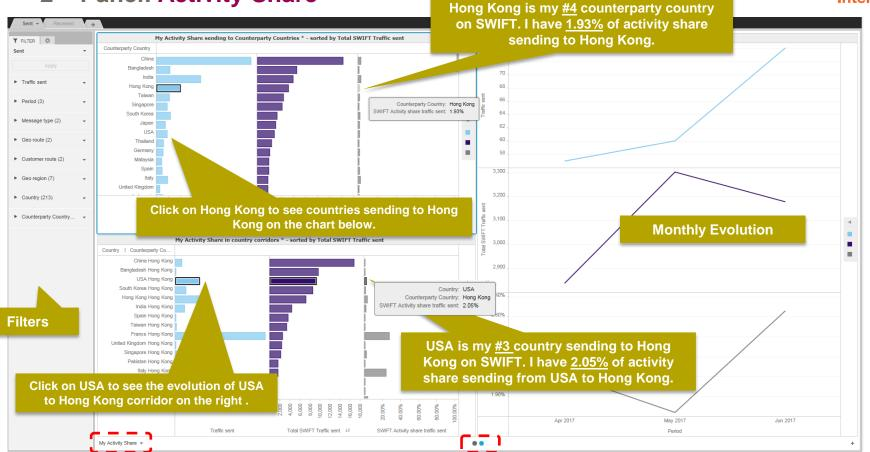














Find out more about Watch here



Learn more on our e-training platform: **SWIFT Smart**

Access to this module is only available for swift.com registered users.

Dedicated e-trainings on Watch Products available



SWIFT Business Intelligence

Watch documentation



Customer Support



Documentation available on the Watch platform



Business Intelligence Transaction Banking



Provide us your feedback at watch@swift.com





www.swift.com