

SWIFT IN FIGURES

January 2018 YTD

Key Highlights January 2018 YTD

SWIFTNet FIN

639,807,432

Total FIN Messages (January 2018 YTD)

32,839,705

FIN Messages Peak Day on 30 Nov 2017

30,322,627

Average FIN Messages (January 2018 YTD)

30,322,627

Average FIN Messages (January 2018)

13.5%

FIN Growth (January 2018 YTD)



30

25

20

January 2018

SWIFTNet FIN Traffic by Month

SWIFTNET FIN Customer Base

Total live users	11,335
Live participants	5,625
Live sub-members	3,328
Live members	2,382
Live countries	> 200

SWIFTNet InterAct

212,759,884

Total InterAct Messages (January 2018 YTD)

10,083,407

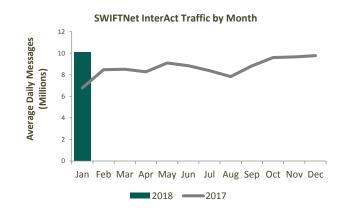
Average InterAct Messages (January 2018 YTD)

10,083,407

Average InterAct Messages (January 2018)

48.8%

InterAct Growth (January 2018 YTD)



SWIFTNet FileAct

457,370,829

Total FileAct Kchar (January 2018 YTD)

21,676,343

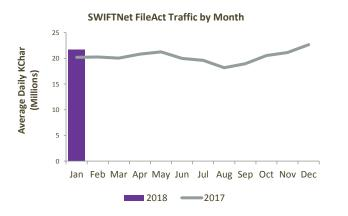
Average FileAct KChar (January 2018 YTD)

21,676,343

Average FileAct KChar (January 2018)

7.4%

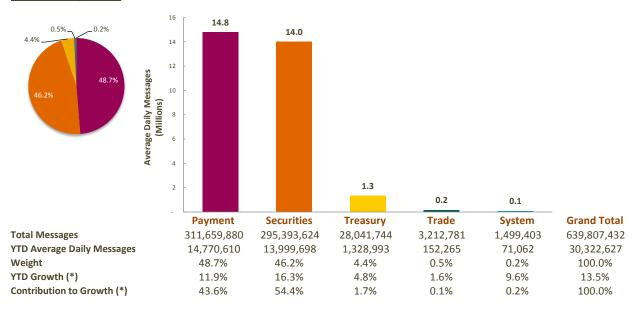
FileAct Growth (January 2018 YTD)



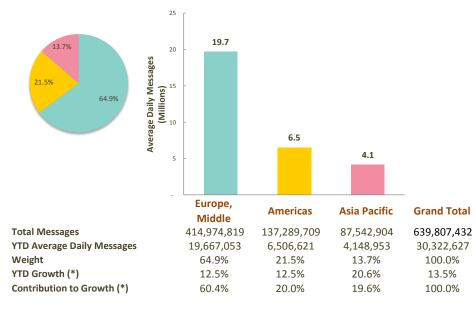
2 **SWIFT © 2017**

SWIFTNet FIN

Distribution by Market



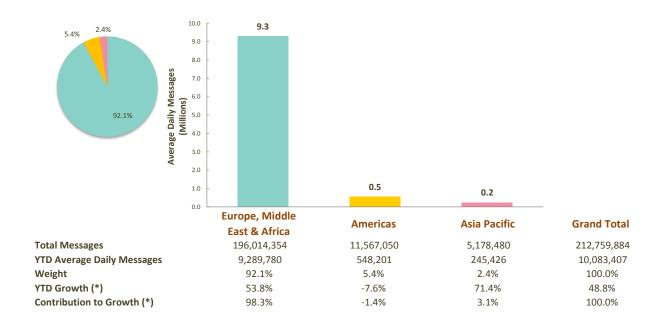
Distribution by Region



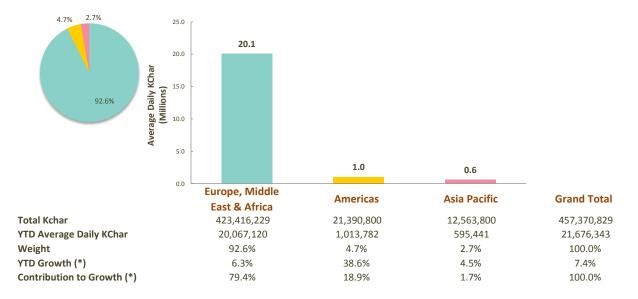
^(*) Growth adjusted to business days (21.1 in 2018 vs 20.4 in 2017)

3 SWIFT © 2017

SWIFTNet InterAct



SWIFTNet FileAct



^(*) Growth adjusted to business days (21.1 in 2018 vs 20.4 in 2017)

4 SWIFT © 2017

