

Watch Banking Insights Network Management

Business Intelligence solutions

November 2017

Watch Banking Insights Key Benefits

Gain insights on your performance to grow/maintain your activity share Monitor your correspondent network and control risk exposure Improve your operational efficiency and quality of your messaging activity to reduce costs





Watch Banking Insights Dashboards

Watch Banking Insights provides pre-defined, yet dynamic dashboards giving you meaningful and actionable business insights through immediate visuals.

Cash & Payments dashboard

Track the evolution of your Cash Management and Payments activity.

Message Types covered:

- Category 1 Customer Transfers and Cheques
- Category 2 Financial Institutional Transfers
- Category 9 Cash Management and Customer Status

Trade Finance dashboard

Monitor your Trade Finance footprint and portfolio.

Message Types covered:

- Category 4 Collections and Cash Letters
- Category 7 Documentary Credits and Guarantees

Network Management dashboard

Manage your Correspondent Network for Cash & Payments, and Trade Finance.

Message Types covered:

- Category 1 Customer Transfers and Cheques
- Category 2 Financial Institutional Transfers
- Category 4 Collections and Cash Letters
- Category 7 Documentary Credits and Guarantees
- Category 9 Cash Management and Customer Status



Network Management Dashboard

Insights to help you monitor and improve your business and efficiency across your correspondent banking network.

Data can be analysed through various angles:

- Your top correspondents by volume and value
- Regional or country concentration through an interactive map
- Top message types and currencies
- Evolution of your network

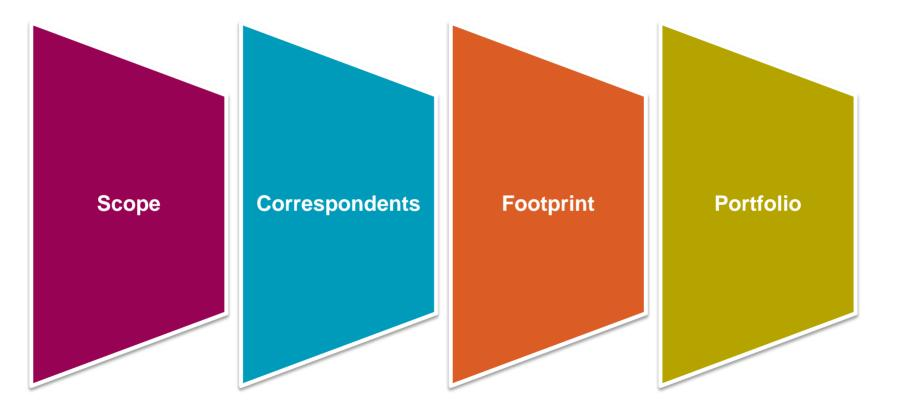
(SWIFT





Network Management

Tabs available to deep dive on different views and analysis

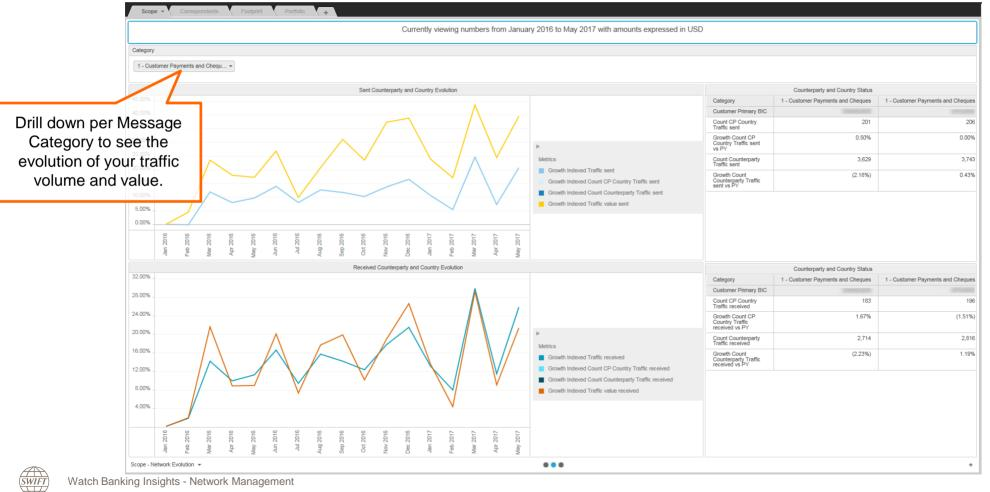




SWIFT

Scope

Evolution and growth of your traffic by volume and value, sent and received





Correspondents

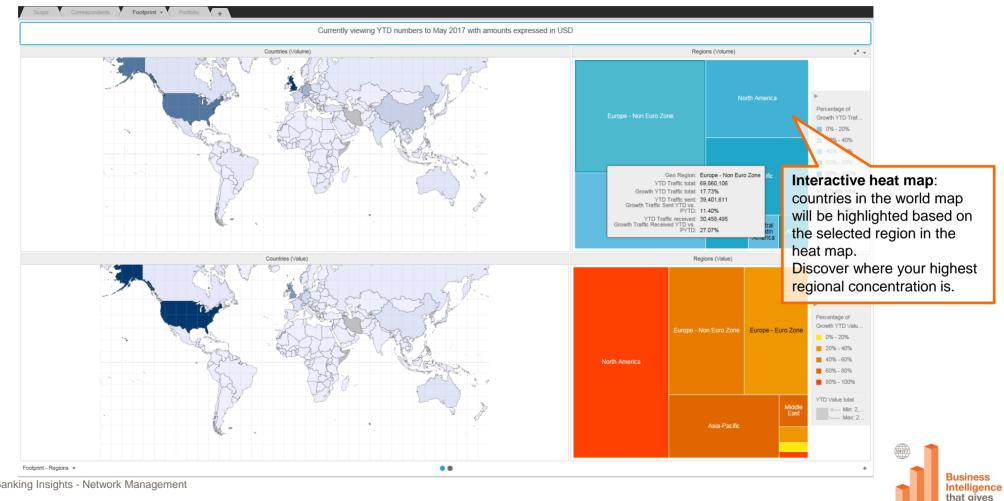
Dynamic views on your top message types and currencies





Footprint

Interactive heat map to represent your highest regional concentration by volumes and value



you the edge.

SWIFT

Portfolio

Monitor your correspondent network and control risk exposure



SWIFT

Find out more about Watch



Learn more on our e-training platform: SWIFT Smart

Access to this module is only available for swift.com registered users. Dedicated e-trainings on Watch Products available



Customer Support



Business Intelligence Transaction Banking







Send us your feedback at watch@swift.com





www.swift.com