November 2023



RMB Tracker Monthly reporting and statistics on renminbi (RMB) progress towards becoming an international currency



November 2023

In October 2023, the RMB has retained its position as the fifth most active currency for global payments by value, with a share of 3.60%. Overall, RMB payments value decreased by 2.74% compared to September 2023, whilst in general all payments currencies increased by 0.21%.

In terms of international payments excluding payments within the Eurozone, the RMB ranked 6th with a share of 2.52% in October 2023.

Powered by Watch Analytics



RMB's share as a global payment's currency & International payment's currency

Live and delivered, MT 103, MT 202 (Customer initiated and institutional payments), and ISO equivalent, Messages exchanged on Swift. Based on value.

RMB's share as a global payment's currency

RMB's share as an international payment's currency - Excluding payments within Eurozone

October 2023

1	USD			47.25%		
2	EUR	2	3.36%			
3	GBP	7.33%				
4	JPY	3.91%				
5	CNY	3.60%				
6	CAD	2.50%				
7	AUD	1.57%				
8	HKD	1.53%				
9	SGD	1.30%				
10	CHF	0.95%				
11	SEK	0.78%				
12	NOK	0.74%				
13	PLN	0.74%				
14	DKK	0.45%				
15	THB	0.43%				
16	MYR	0.41%				
17	NZD	0.34%				
18	MXN	0.34%				
19	PHP	0.30%				
20	ZAR	0.29%				

October 2023

1	USD			59.21%
2	EUR		12.85%	
3	GBP	5.65%		
4	JPY	5.47%		
5	CAD	2.89%		
6	CNY	2.52%		
7	CHF	1.79%		
8	AUD	1.74%		
9	HKD	1.14%		
10	SEK	0.84%		
11	NOK	0.72%		
12	PLN	0.65%		
13	DKK	0.65%		
14	SGD	0.61%		
15	MXN	0.56%		
16	NZD	0.45%		
17	CZK	0.36%		
18	HUF	0.29%		
19	ZAR	0.24%		
20	ILS	0.21%		

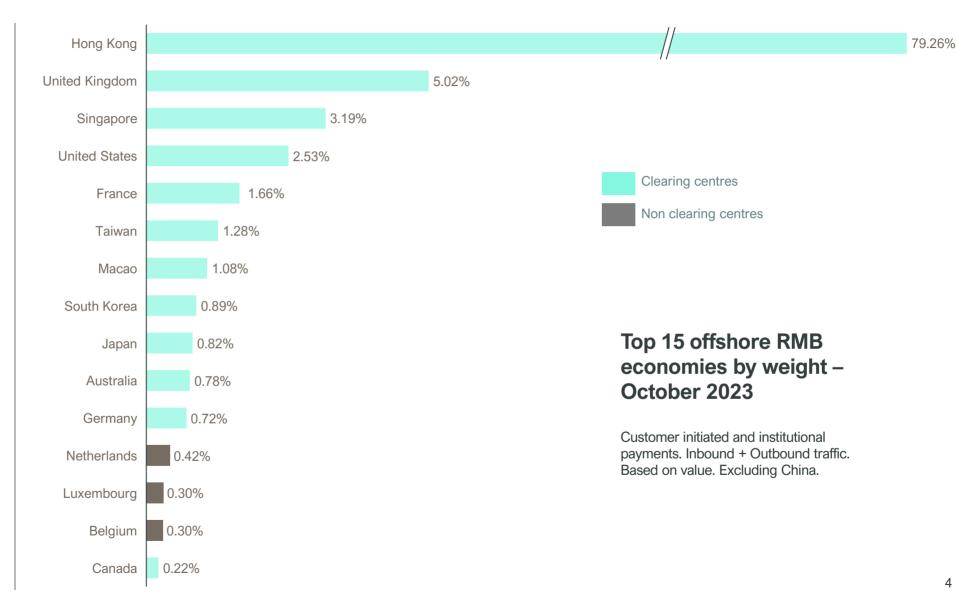




November 2023

Powered by Watch Analytics

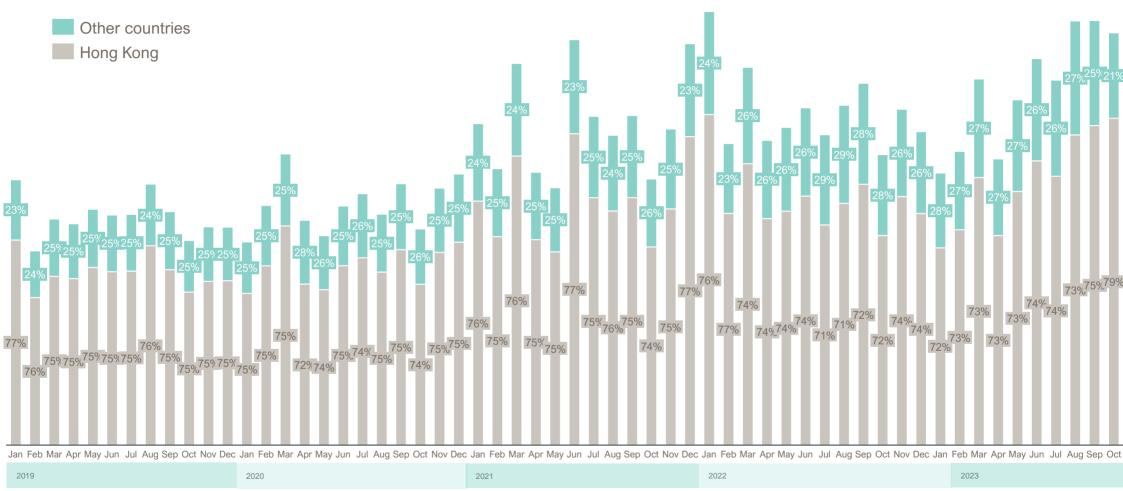




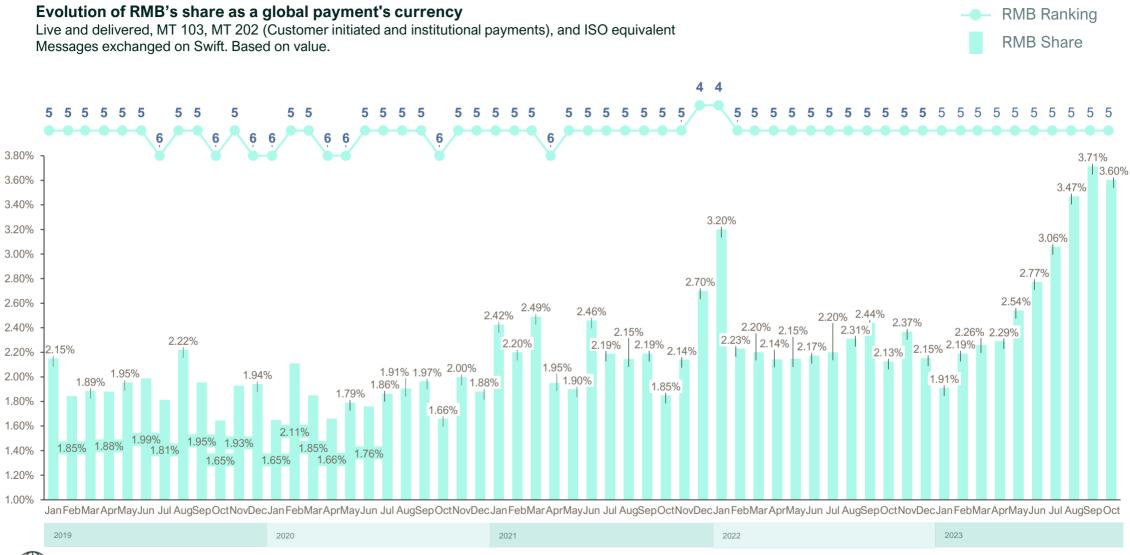
4

Offshore RMB payments evolution

Customer initiated and institutional payments. Excluding China. Messages exchanged on Swift. Based on value.





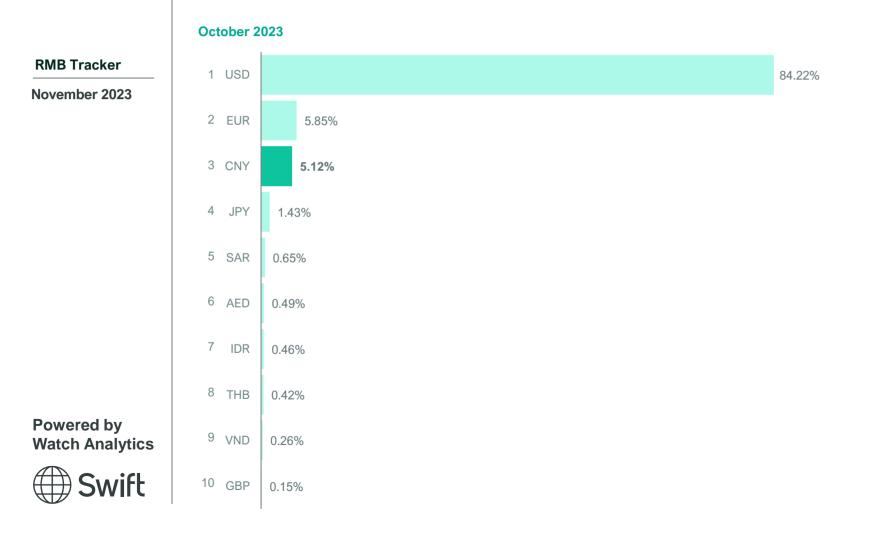


Swift

6 Powered by Watch Analytics

RMB's share as a global currency in trade finance market

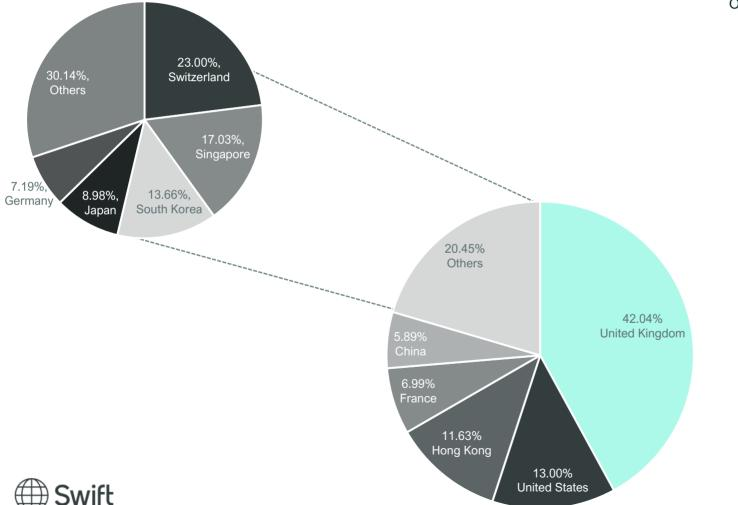
Live and delivered, **inter-group only** MT 400 and MT 700. Messages exchanged on Swift. Based on value.



7

Top economies doing FX Spot transactions in RMB

FX confirmations, including central banks, inter-group only. MT 300 messages exchanged on Swift. Based on value. October 2023



Currency used in FX Spot

FX confirmations, including central banks, inter-group only. MT 300 messages exchanged on Swift. Based on value, currency bought sent. October 2023

POSITION	SPOT
1	USD
2	EUR
3	GBP
4	JPY
5	CAD
6	CNY
7	CHF
8	AUD
9	HKD
10	KRW

8 Powered by Watch Analytics

November 2023

Insights behind recent data fluctuations

Following Europe's migration to the ISO 20022 standard for domestic and cross-border payments in March 2023, Swift has become aware of a change in market practice in the region.

A number of European central banks are now using camt.xxx reporting messages for liquidity management and to inform commercial banks of their open credit lines instead of MT 202 payment instruction messages that they used previously for these notification purposes. This behaviour shift creates a more accurate classification of financial data going forward, but also has the effect of excluding these previously counted messages from the RMB tracker data. This new market practice has led to a decrease of EUR by 15% over the past six months. As more markets and payments shift to the new standard, there could be similar changes in market practice in other parts of the world that would, in turn, lead to some recalibration in the overall data and currency positions.



Due to this change in market practice, Swift has decided to remove the history in our currency rankings.

November 2023

Disclaimer

The RMB Tracker only reflects the statistics computed from the following message types (Payments: MT103, MT202, pacs.008 and pacs.009; Foreign Exchange: MT 300; Trade Finance: MT 400 and MT 700) and exchanged between financial institutions through Swift. Because financial institutions have multiple means to exchange information about their financial transactions, the RMB Tracker does not represent complete market or industry statistics. The RMB Tracker statistics can also fluctuate for reasons not linked to the use of a particular currency (for instance, when financial institutions adopt new market practices, use new messages types for certain transaction or reporting flows, or increase or reduce their use of Swift).

Swift does not guarantee the fitness for purpose, completeness, or accuracy of the RMB Tracker, and reserves the right to rectify past RMB Tracker data.

Swift provides the RMB Tracker on an 'as is' basis, and for information purposes only. As a mere informative publication, the RMB Tracker is not meant to provide any recommendation or advice.

Swift disclaims all liability for any decisions based, in full or in part, on RMB Tracker data, and for their consequences. The RMB Tracker is a publication of S.W.I.F.T. SC. Swift © 2023. All rights reserved.

About Swift

Swift is a member-owned cooperative that provides the communications platform, products and services to connect more than 11,000 financial institutions and corporations in more than 200 countries and territories. Swift enables its users to exchange automated, standardized financial information securely and reliably, thereby lowering costs, reducing operational risk and eliminating operational inefficiencies. Swift also brings the financial community together to work collaboratively to shape market practice, define standards and debate issues of mutual interest.

www.Swift.com

Key resources for more information: <u>RMB Package</u> <u>Business Intelligence solutions</u>

