

RMB Tracker Monthly reporting and statistics on renminbi (RMB) progress towards becoming an international currency

In June 2023, the RMB has retained its position as the fifth most active currency for global payments by value, with a share of 2.77%. Overall, RMB payments value increased by 12.00% compared to May 2023, whilst in general all payments currencies increased by 2.50%.

In terms of international payments excluding payments within the Eurozone, the RMB ranked 6th with a share of 1.66% in June 2023.

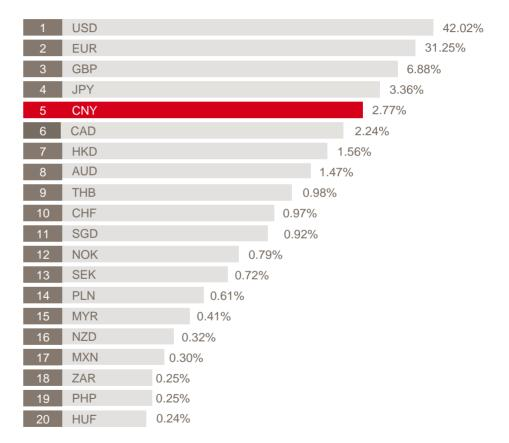
RMB's share as a global payments currency

Live and delivered, MT 103, MT 202 (Customer initiated and institutional payments), and ISO equivalent Messages exchanged on Swift. Based on value.

June 2021

1	USD								40.64%	
2	EUR								37.92%	
3	GBP								5.59%	
4	JPY							2.	66%	
5	CNY							2.46%	%	
6	CAD						1.6	1%		
7	HKD						1.27%			
8	AUD						1.10%			
9	SGD					0.8	6%			
10	THB				C	.73%				
11	SEK				0.6	5%				
12	NOK			0.0	63%					
13	CHF			0.58%	6					
14	PLN		0.	46%						
15	MYR		0.31%	6						
16	DKK		0.319	6						
17	ZAR	0.	28%							
18	NZD	0.25%)							
19	MXN	0.22%								
20	HUF	0.17%								

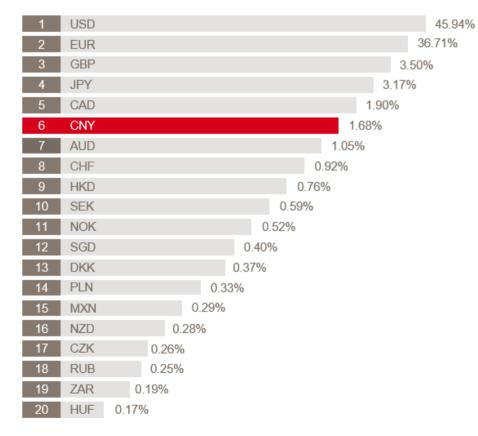
June 2023



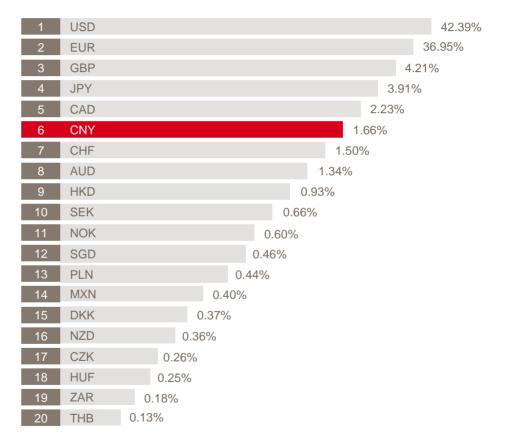
RMB's share as an international payments currency – Excluding payments within Eurozone

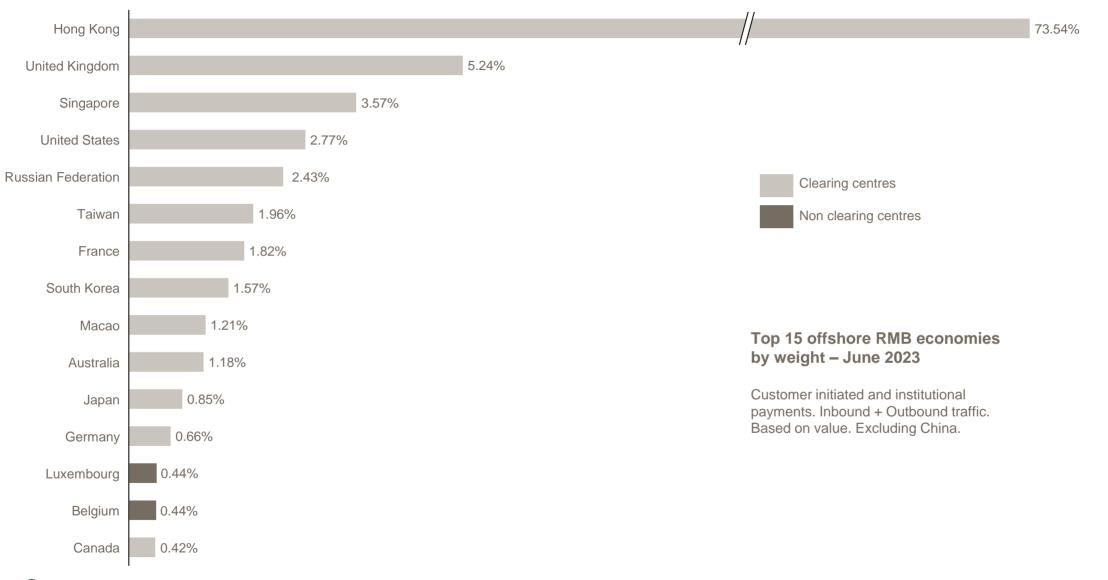
Live and delivered, MT 103, MT 202 (Customer initiated and institutional payments), and ISO equivalent, Excluding payments within Eurozone Messages exchanged on Swift. Based on value.

June 2021



June 2023

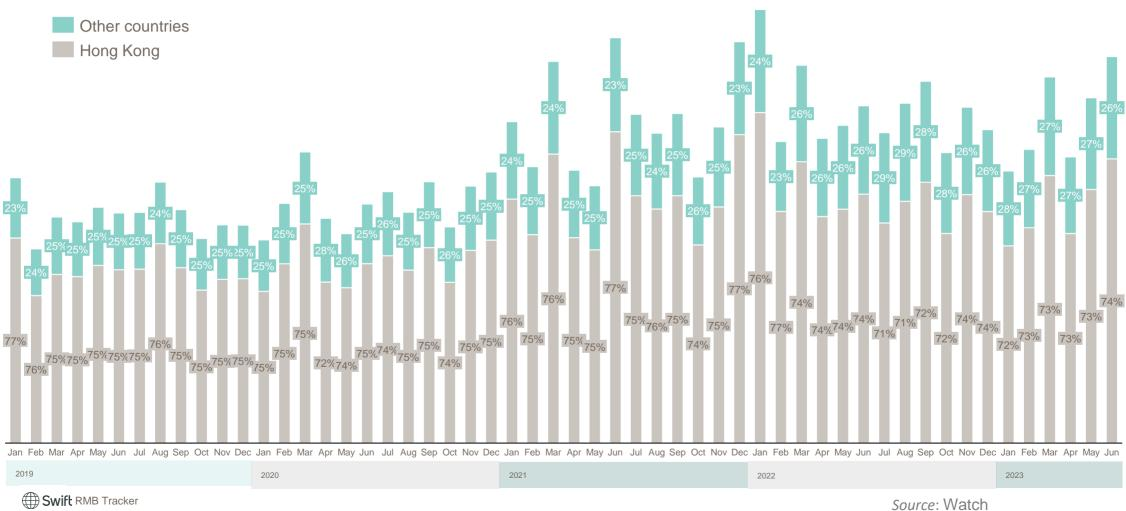




Swift RMB Tracker

Offshore RMB payments evolution

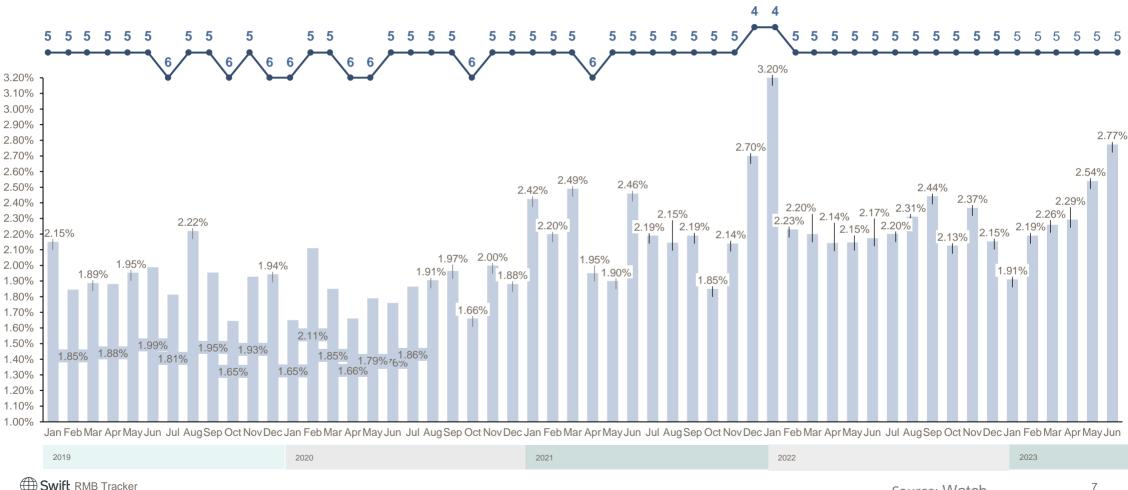
Customer initiated and institutional payments. Excluding China. Messages exchanged on Swift. Based on value.



Powered by Swift Bl

Evolution of RMB's share as a global payments currency

Live and delivered, MT 103, MT 202 (Customer initiated and institutional payments), and ISO equivalent Messages exchanged on Swift. Based on value.



Swift RMB Tracker

RMB Ranking

RMB Share

-

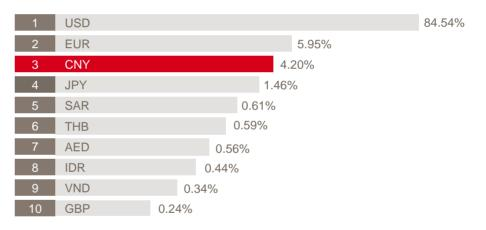
RMB's share as a global currency in trade finance market

Live and delivered, MT 400 and MT 700. Messages exchanged on Swift. Based on value.

June 2021

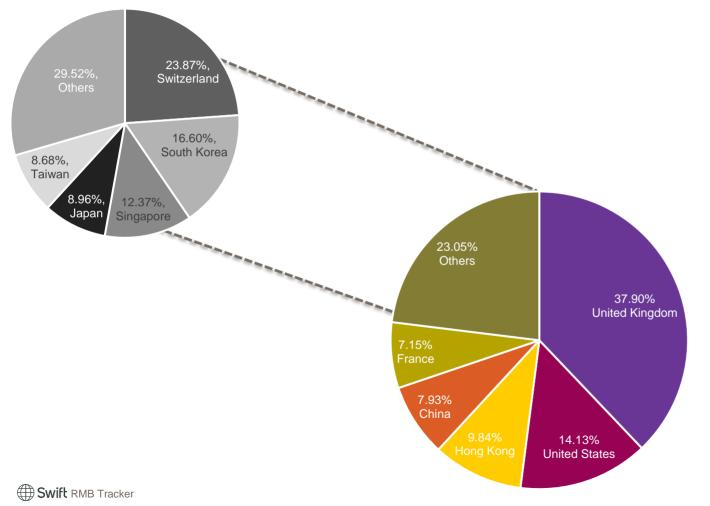
1	USD		86.64%
2	EUR	5.75%	
3	CNY	3.42%	
4	JPY	1.40%	
5	IDR	0.41%	
6	SAR	0.36%	
7	AED	0.30%	
8	GBP	0.26%	
9	VND	0.26%	
10	PKR	0.19%	
9	GBP VND	0.30% 0.26% 0.26%	

June 2023



Top economies doing FX Spot transactions in RMB

FX confirmations, including central banks, inter-group only. MT 300 messages exchanged on Swift. Based on value. June 2023



Currency used in FX Spot

FX confirmations, including central banks, inter-group only. MT 300 messages exchanged on Swift. Based on value, currency bought sent. June 2023

POSITION	SPOT
1	USD
2	EUR
3	GBP
4	JPY
5	CNY
6	CAD
7	CHF
8	AUD
9	KRW
10	HKD



About Swift

Swift is a member-owned cooperative that provides the communications platform, products and services to connect more than 11,000 financial institutions and corporations in more than 200 countries and territories. Swift enables its users to exchange automated, standardised financial information securely and reliably, thereby lowering costs, reducing operational risk and eliminating operational inefficiencies. Swift also brings the financial community together to work collaboratively to shape market practice, define standards and debate issues of mutual interest.

Disclaimer

Swift does not guarantee the fitness for purpose, completeness, or accuracy of the RMB Tracker, and reserves the right to rectify past RMB Tracker data. Swift provides the RMB Tracker on an 'as is' basis, and for information purposes only. As a mere informative publication, the RMB Tracker is not meant to provide any recommendation or advice. Any person consulting the RMB Tracker remains solely and fully responsible for all decisions based, in full or in part, on RMB Tracker data. Swift disclaims all liability regarding a person's use of the RMB Tracker. The RMB Tracker is a Swift publication.

Key resources for more information: <u>RMB Package</u> Business Intelligence solutions

www.Swift.com