

# Common Global Implementation Market Practice

Workgroup-2: Bank to Customer Reporting Best-Practices and Use Cases

ISO 20022 camt.053.001.08 ISO 20022 camt.052.001.08 ISO 20022 camt.054.001.08

> Version 1.1 August 2023



# **Contents**

CHANGE CONTROL	5
CONTRIBUTING MEMBERS	5
INTRODUCTION	6
CGI Workgroups	
CBPR+ SWIFT CROSS-BORDER PAYMENTS AND REPORTING	<del>-</del>
DOCUMENT CONVENTION	
REFERENCE TO A STATEMENT ACCOUNT	8
CGI BEST-PRACTICES	g
GENERAL RULES	Ç
AGENT NAME AND POSTAL ADDRESS	
Amounts	
BLANK OR EMPTY TAGS	Ç
BOOKING DATE AND THE VALUE DATE	
BALANCE CODES	10
BOOLEAN VALUES	10
DATETIME VALUES	11
Order of Balance Codes	11
ZERO AMOUNTS	11
CGI ELEMENT RULES	12
AMOUNT DETAILS <amtdtls></amtdtls>	12
AVAILABILITY REPORTING < AVLBTY>	13
BANK TRANSACTION CODES < BKTxCD>	13
Card Transaction Details < CardTx>	13
Charges < Chrgs>	13
Creditor Account <cdtracct></cdtracct>	14
COPY DUPLICATE INDICATOR < CPYDPLCTIND>	14
DEBTOR ACCOUNT < DBTRACCT>	14
ELECTRONIC SEQUENCE NUMBER < ELCTRNCSEQNB>	
FROM-TO-DATE <frtodt></frtodt>	15
Interest <intrst></intrst>	
PAGINATION: <stmtpgntn> / <rptpgntn> / <ntfctnpgntn></ntfctnpgntn></rptpgntn></stmtpgntn>	15
REVERSAL INDICATOR < RVSLIND>	15
ENTRY LEVEL VS TRANSACTION LEVEL	16
Amount Details <amtdtls> and Card Transaction <cardtx></cardtx></amtdtls>	
CHARGES < CHRGS>	
BEST-PRACTICE FOR ELEMENT LEVEL VS TRANSACTION LEVEL REPORTING	
TRANSACTIONS SUMMARY <txssummry></txssummry>	19
PAGINATION	
PAGINATION BEST-PRACTICES	
PAGINATION BEST-PRACTICES	
PAGINATION WITHIN A SINGLE FILE (CGI RECOMMENDED PRACTICE)	
LAGINATION WITHIN A JINGLE LILE ICCI RECUIVINENDED FRACTICE)	/2



Individual Files by Account or Page	
FILE-BREAK ON PAGINATION	26
CAMT.053 PAGINATION BALANCE AND TRANSACTION SUMMARY CODES	27
camt.053 First Page Balance and Transaction Summary	27
camt.053 Interim-Page(s) Balance and Transaction Summary	27
camt.053 Final-Page Balance and Transaction Summary	27
CAMT.053 PAGINATION USE-CASE 01: A TWO-PAGE STATEMENT	28
CAMT.053 PAGINATION USE-CASE 02: A THREE-PAGE STATEMENT	29
CAMT.052.001.08 INTRADAY REPORT PAGINATION	30
CAMT.052 PAGINATION DEFINITIONS	30
CAMT.052 PAGINATION CGI BEST-PRACTICE	30
CGI CAMT.052 PAGINATION BALANCE REPORTING BEST-PRACTICE	30
CAMT.052.001.08 INTERIM BALANCES BETWEEN PAGES	31
CAMT.052 PAGINATION BALANCE CODES AND TRANSACTION SUMMARY	32
INITIAL-camt.052 First-Page	32
INTERIM-camt.052 First-Page	32
camt.052 Interim-Page(s)	32
Last-Page of all camt.052 Reports	32
End-of-Day camt.052	33
Examples of camt.052 pagination definitions:	33
camt.052 Pagination Use-Case 01: A two-page INITIAL Report	37
camt.052 Pagination Use-Case 02: A three-page Interim-Report	38
camt.052 scenario: Financial Institution generates a camt.053 End-of-Day Statement	39
camt.052 scenario: FI does not generate a camt.053 End-of-Day Statement	42
CAMT.054 PAGINATION	45
AMOUNT DETAILS (EXCHANGE REPORTING)	46
GENERAL INFORMATION	46
AMOUNT DETAILS – AS DEFINED BY OTHER GUIDELINES	46
AMOUNT DETAILS < AMTDTLS > CGI BEST PRACTICES	47
Instructed Amount <instdamt></instdamt>	47
Transaction Amount <txamt></txamt>	47
Proprietary Amount <prtryamt></prtryamt>	47
Amount Details: Reporting of a pain.001 Equivalent Amount	47
Amount Details: <ntry> level vs <txdtls> level</txdtls></ntry>	48
Amount Details Use-Cases	49
Use-Case 01: Instructing Agent performs the exchange; Charges are not applied	49
Use-Case 02: Instructed Amount Exchanged; Charges not applied	50
Use-Case 03: Instructed Amount Exchanged; Debtor Charges / Debtor Booking includes Cha	rges51
Use-Case 04: Interbank Amount Exchanged; Creditor Agent Charges	52
Use-Case 05: pain.001 Equivalent Amount	53
LOCKBOX REPORTING	54
Variances from Version 2	54
LOCKBOX MAPPING GUIDELINE	55
SCENARIO: BATCH ENTRY OF 1000 USD WAS BOOKED TO TWO LOCKBOXES	55
VIRTUAL ACCOUNT REPORTING	E7



Physical Account report	57
VIRTUAL ACCOUNT REPORT	58
Scenario: Virtual Account Credit	58
SCENARIO: VIRTUAL ACCOUNT CREDIT TO AN ULTIMATE PARTY	59
VIRTUAL ACCOUNT VARIANCES BETWEEN CGI VERSION 8 AND CGI VERSION 2	60
Rational:	60
ENTRY AVAILABILITY REPORTING ON NON-BOOKING DATES	61
CAMT.052.001.08 IS SENT ON NON-BOOKING DAY	62
CAMT.052.001.08 AND CAMT.053.001.08 ARE SENT ON NON-BOOKING DAY	63
RETURNS AND REVERSALS REPORTING	64
RETURN	64
REVERSAL	64
MANDATORY CAMT. RETURN AND REVERSAL REPORTING ELEMENTS	64
BILATERAL CAMT. RETURN AND REVERSAL REPORTING ELEMENTS	64
RETURN AND REVERSAL REPORTING BEST-PRACTICE	65
APPENDIX	67
ISO CAMT. BALANCE DEFINITIONS	67
CAMT.052 – WHY CGI DOES NOT USE SUBTYPE INTM BALANCE CODES	68
camt.052 Interim Balances (ITBD and ITAV) do not have an equivalent opening and closing page codes	68
When ITBD-INTR equals the total of the Previous page	69
Summation: camt.052 and ITBD/ITAV-INTR	70
CGI < AMTDTLS > CAMT.05x.001.02 VERSUS CAMT.05x.001.08	
Example <amtdtls> camt.05x.001.02 versus camt.05x.001.08</amtdtls>	72
ELEMENT LEVEL RULES	73
TERMINOLOGY	79
ADDITIONAL NOTES	80
Contact Details < PhneNh> < MohNh> and < Fmail Adr>	80



# **Change Control**

Version	Date	Notes
1.0	2023-08	
1.1	2023-08	<ul> <li>Formatting changes</li> <li>Rearranged the order of certain sections</li> <li>Added "Therefore the CGI Best-Practice is not to include an Interim Balance value between pages" to the "camt.052.001.08 Interim balances between pages" section.</li> </ul>

# **Contributing Members**

CGI would like to thank the following contributing members for their continual participation

Bala Krishna Chirumamilla Deutsche Bank AG Pascal Evesque Société Générale S.A.

Boris Gigon SIX Group Ankush Gupta ING Kiyono Hasaka **SWIFT** Ludwig Hennick Merk Group Justin John Citibank François Lemaire FIS Electrolux Peter Noonan Volker Oppermann UniCredit Michael Pawlisz **JPMorgan** 

William Porto JPMorgan, WG-2 Facilitator

Matthias Riegel SAP Mario Reichel PPI AG

Kerstin Schoenwitz Deutsche Bank AG

Pascal Spittler IKEA

Santhosh Sridharan Deutsche Bank AG Andrew Tarling Bank of America

Christiaan van Willigen ING



#### Introduction

The Common Global Implementation (CGI) initiative is a set of global working groups, composed of Financial Institutions, corporates ERP vendors, and market infrastructures who have agreed to work together in a collaborative, non-competitive space on the use of ISO 20022 messages and other related activities. The goal is to simplify implementation for corporate users and thereby promoting wider acceptance of ISO 20022 as the common XML standard used between corporates and banks. Although CGI expresses ISO 20022 in XML, these best-practices can be utilized in other expressions of ISO 20022.

This is achieved through consultation, collaboration and agreement on common implementation templates for relevant ISO 20022 financial messages, leading to their subsequent publication and promotion in order to attain widespread recognition and adoption.

Whereas ISO 20022 provides the data-model, CGI provides a base-line framework for ISO 20022 messages as well as use-cases that establishes best-practices around which elements should be conveyed (required), which elements should not be expected in a message (removed), and which elements are optional (bilateral).

For example, let's take a look at the ISO 20022 camt.053.001.08 Balance <Bal> group and how CGI provides a Best-Practice for its implementation:

ISO 20022 camt.053.001.08		
	ISO	CGI
Closing Available (CLAV)	Optional	Optional
Closing Booked (CLBD)	Optional	Required
Forward Available (FWAV)	Optional	Optional
Information (INFO)	Optional	Removed
Interim Available (ITAV)	Optional	Removed
Interim Booked (ITBD)	Optional	Removed
Opening Available (OPAV)	Optional	Optional
Opening Booked (OPBD)	Optional	Required – Value must be Statement Date
Previously Closed Booked (PRCD)	Optional	Optional
Expected (XPCD)	Optional	Optional

CGI use-cases also provide Best-Practices for different scenarios and market practices. An example of a use-case (illustrated later in this document) is how to report a Virtual Account Posting in the parent/Physical Account:

In a Physical Account Report, when an Ntry has been posted to a Virtual Account

- [<DbtrAcct>/<CdtrAcct>]<Id> must be the Physical Account
- [<DbtrAcct>/<CdtrAcct>]<Prxy><Tp><Prtry> is to be populated with VACC
- The Virtual Account will be reported in [<DbtrAcct>/<CdtrAcct>]<Prxy><Id>

CGI also provides usage-rational:

Normally, CGI best-practice is to not repot the [<DbtrAcct>/<CdtrAcct>]<Id> if it is equal to the report account <Acct><Id>, but in order to convey the Virtual Account under the [DbtrAcct/CdtrAcct]<Prxy>, the report account <Acct><Id> must be present because it is a required group [1..1].

Beyond normalization, CGI Workgroup-2 has also striven towards standardizing what elements are presented and reducing complexity. For example, in cases where in some use-cases, a value may be expressed in two different levels of a message whereas in other use-cases, the value can only be expressed in one level, CGI will recommend that the value be consistently reported in a single location.



# **CGI Workgroups**

#### Work Group 1: Credit Transfer/Payment Status

Focuses on defining the harmonized guides associated with the following ISO 20022 Payment Initiation messages

#### **Work Group 2: Bank-to-Customer Reporting**

Focused on defining the harmonized guides associated with the following ISO 20022 account/transaction reporting messages

#### **Work Group 3: Direct Debit**

Focuses on defining the harmonized guides associated with ISO 20022 Payment Initiation message pain.008.001.02 Customer Direct Debit Initiation V2

#### Work Group 4: Electronic Bank Account Management (eBAM)

Provides a forum for corporations, banks and vendors to collaborate on fostering adoption and enhancing the effectiveness of eBAM standards and processes around the world

#### Work Group 5: Bank Services Billing (BSB)

Focuses on defining the harmonized guides associated with ISO 20022 account/transaction reporting message, camt.086.001.01 Bank Services Billing Statement V01

For more information on CGI as well as information on joining a workgroup, please see <a href="https://www.swift.com/standards/market-practice/common-global-implementation">https://www.swift.com/standards/market-practice/common-global-implementation</a>

# **CBPR+ SWIFT Cross-Border Payments and Reporting**

In March 2023, the SWIFT coexistence period between legacy MT messages and ISO 20022 MX messages began. For correspondent banking (bank-to-bank communications), this enabled the exchange of ISO 20022 messages. In addition to SWIFT's deployment of ISO 20022, many local market practices have or will be adopting ISO.

For corporates, this provides greater transparency, simplification, and standardization across all their payment rails. Between Market Infrastructures which utilizes ISO 20022, the same data model and terminology will be applied. For Bank-to-Corporate camt. reporting, this means that settlement data can remain consistent from initiation to settlement and finally to reporting: A Debtor will be a Debtor will be a Debtor (pain.001 <Dbtr><Nm> to pacs.008 <Dbtr><Nm> to camt.053 <Dbtr><Nm>).



#### **Document Convention**

Unless specified, when a "report" is referenced (using a lower case "r"), the guideline will apply to camt.053 Statements, camt.052 Reports, and camt.054 Notifications.

Due to the verbosity of ISO 20022, if every element were to be present, each example would span multiple pages. In addition, the ISO 20022 order of elements can make it cumbersome compare values between different groups. Therefore for illustrative purposes,

- Elements may be presented in an order which differs from ISO. Actual production files must adhere to the order ISO prescribed by ISO
- Elements may be omitted in examples. Actual files must adhere to the structure and multiplicity prescribed by ISO
- Element tags may be combined into a single line
- End-tags may be omitted from examples. Actual files must include end-tags and adhere to the XML structure
- Dates may be represented as day values. This is done in order to ease the understanding of the daterelationship between various elements

#### Examples

Liamples		
Document convention		
<bal></bal>		
<cd><amt><dt> OPBD 400 TUE</dt></amt></cd>		
<cd><amt><dt> OPAV 100 TUE</dt></amt></cd>		
- or -		
<bal></bal>		
<cd> <amt> <dt></dt></amt></cd>		
OPBD 400 TUE		
OPAV 100 TUE		
- or -		
<bal></bal>		
<cd><amt> OPBD 400</amt></cd>		
<pre><dttm> TUE 16:00</dttm></pre>		
<bal></bal>		
<cd><amt> OPAV 100</amt></cd>		
<dttm> TUE 16:00</dttm>		

#### **Reference to a Statement Account**

Unless specified, references to a "Statement Account" apply to

- camt.053 <Stmt><Id><Othr><Id>
- camt.052 <Rpt><Id><Othr><Id>
- camt.054 <Ntfcn><Id><Othr><Id>



#### **CGI Best-Practices**

#### **General Rules**

- Credit Debit Indicator <CdtDbtInd> is required [1..1] for all amounts
- Bank Transaction ISO Codes (Domain | Family | Sub-Family) are required [1..1]; Proprietary codes are bilateral. Both can be present
- Postal Address Type <PstlAdr><AdrTp> has been removed from all Postal Address nodes
- For Book Transfers (transfers where the Account Servicer, the Creditor Agent, and the Debtor Agent are the same) Best-Practice is to not report the Creditor and Debtor Agent Name and Postal Address
- Party Contact Name is an optional element used in cases where the Party is an Entity and an individual serves as the contact

## **Agent Name and Postal Address**

Agent Name and Postal Address are optional and should only be reported if present in the original transaction. Agent Name and Postal Address should not be reported for Book Transfers

#### **Amounts**

Amounts must honor the fractional currency representation for the Statement Account using the ISO 4217:2015 standard. In cases where a fractional value does not exist, the currency decimal indicator must not be present

# **Blank or Empty Tags**

When an element does not contain a value, blank or empty tags (e.g. <Dbtr/> or <Dbtr><Dbtr>) must not be reported

# **Booking Date and the Value Date**

In all cases, both the Booking Date and the Value Date must always be reported, even when both values are the same. This is in alignment with both CGI camt. V02 guidelines as well as with the common market-practice in MT Reporting. In addition, for Account Owners, having the Account Servicer always report both values facilitates development of consuming applications.

/Ntry/BookgDt [1..1] /Ntry/ValDt [1..1]



## **Balance Codes**

Balance Type	camt.053	camt.052
Closing Available (CLAV)	Bilateral	Bilateral
	For the Booking-Date	For the Report Date. CLAV should only be sent on the
		last Report of the report-date.
Closing Booked (CLBD)	Required	Bilateral
	For the Booking-Date	For the Report Date. CLBD should only be sent on the
		last Report of the report-date
Forward Available (FWAV)	Bilateral	Bilateral
Information (INFO)	Removed	Removed
Interim Available (ITAV)	Removed	Bilateral
Interim Booked (ITBD)	Removed	Bilateral
Opening Available (OPAV)	Bilateral	Bilateral
	For the Booking-Date	For the Report Date. The OPAV can only be present in
		the first camt.052 of the report-date
Opening Booked (OPBD)	Required	Bilateral
	For the Booking-Date	For the Report-Date. The OPBD can only be present in
		the first camt.052 of the report-date
Previously Closed Booked	Bilateral	Bilateral
(PRCD)	For the previous Booking-Date	For the previous Booking-Date.
		PRCD should only be sent on the first Report of the
		report-date.
Expected (XPCD)	Bilateral	Bilateral

# **Boolean values**

According to the industry XML Schema specification

#### 3.2.2.1 Lexical representation

An instance of a datatype that is defined as ·Boolean· can have the following legal literals {true, false, 1, 0}.

#### 3.2.2.2 Canonical representation

The canonical representation for Boolean is the set of literals {true, false}

Therefore all Boolean values should be presented in lower case

Example: <RvslInd>true</RvslInd>



#### **DateTime values**

CGI has adopted the 8601-1 end-of-day DateTime representation (which was introduced in 2019) as 23:59:59, even though the ISO 20022 guidelines refer to ISO 8601 which represents the end-of-day as 24:00:00

Time is to be expressed as Local Time with the UTC offset format (YYYY-MM-DDThh:mm:ss.sss+/-hh:mm), otherwise UTC time format (YYYY-MM-DDThh:mm:ss.sssZ). Per ISO Definition, "Decimal fractions of seconds may be included. In this case, the involved parties shall agree on the maximum number of digits that are allowed"

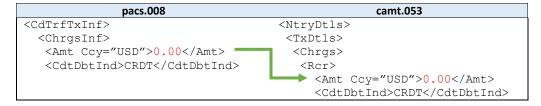
#### **Order of Balance Codes**

The order of the Balance codes is bilateral. Consuming applications must be able to accommodate variances in the order of Balances across reporting institutions

#### **Zero Amounts**

If an Account Servicer receives a settlement instruction which contains an amount-element of zero value, CGI Best-Practice is for the Reporting Agent to report the zero-amount

- Zero amounts are to be reported as Credit
- Zero Amounts must honor the fractional currency representation for the Statement account
- · When an amount is not present, CGI-Best practice is to not report the associated element





#### **CGI Element Rules**

Additional CGI element rules can also be found in the MyStandards CGI Workgroup-2 community (www.mystandards.com)

#### Amount Details < AmtDtls>

Amount Details are only to be reported when an exchange has taken place. For Credit transactions, if the Interbank Settlement Amount is equal to the Entry Amount, then Amount Details should not be present.

When an exchange has taken place, CGI B0est-practice is to always report the Amount Details <AmtDtls> group at the Transaction Details <TxDtls> level and never at the Entry <Ntry> level for both single and batch bookings. This is due to the possibility of a mixed currency being present across two or more <TxDtls> with different currencies in the Amount Details <AmtDtls> group. For more information, referrer to "



Amount Details: <Ntry> level vs <TxDtls>"

## **Availability Reporting < Avlbty>**

When 100% availability is provided on the Booking Date, Availability <AvIbty> should not be present

When availability is provided for a date other than the Booking Date and zero availability is provided on the Booking Date, the Booking date with a zero value should be present

#### Bank Transaction Codes < BkTxCd>

- ISO Bank Transaction Codes are mandatory
- When <TxDtls> is present, Best-practice is to report the Bank Transaction Codes at both the Entry <Ntry> level and also the Transaction Details <TxDtls> level, even if the codes are the same

#### Card Transaction Details < CardTx>

- Card Transaction <CardTx> Details is utilized only for debit transactions
- In most use-cases, the <CardTx> group is applicable for transactions where the Account Owner is the Card
  Owner
- Best-Practice is to report Card Transaction <CardTx> only at the Transaction Details <TxDtls> level

# Charges < Chrgs>

If during the settlement lifecycle, multiple Agents across different currencies apply charges (such as when an Intermediary Agent deducts charges from the instructed currency and the creditor Agent settles in another currency and also applies fees), <Chrgs><TtlChrgsAndTaxAmt> are to be omitted at the Entry <Ntry> level,

- Rather than including the Account Servicer charges as part of each Booking (ChrgInclInd=true), common
  industry practice is to book an aggregate of the amount of charges at the end of the month. This practice
  is bilateral
- Dependent on the use-case, Charges < Chrgs> may appear at the < Ntry> level, the Transaction Details
   <TxDtls> level, or both
- The order of reporting of charges is bilateral
- For more information, refer to "Charges < Chrgs>"



#### Creditor Account <CdtrAcct>

- For inward payments where the Creditor Account is the same as the Statement Account, Best-Practice is to not report the Creditor Account
- For return transactions (i.e.: where a reversal is true), the Debtor Account and Creditor Account should be reported as presented in the original entry or as conveyed by a pasc.004 or pacs.007 message

# Copy Duplicate Indicator < CpyDplctInd>

For Copy, Copy Duplicate, or Duplicate reports, the electronic sequence and legal sequence must be the same as the original statement

#### **Debtor Account < DbtrAcct>**

- For outward payments where the Debtor Account is the same as the Statement Account, Best-Practice is to not report the Debtor Account
- For return transactions (i.e.: where a reversal is true), the Debtor Account and Creditor Account should be reported as presented in the original entry or as conveyed by a pasc.004 or pacs.007 message

# **Electronic Sequence Number < ElctrncSeqNb>**

The Electronic Sequence Number is specific for each Statement/Report/Notification Account. For example, for the very first camt.053 sent to the Account Owner for two accounts, both must begin with 1.

The Electronic Sequence Number between camt.053, camt.052, and camt.054 must be unique. Example: An Account Owner receives camt.053 Statements and the current Electronic Sequence Number for the account Statement is 543. The Account Owner then requests camt.052 reporting. The first camt.052 reported for the Account will begin with 1.

- For Copy, Copy Duplicate, or Duplicate reports, the electronic sequence and legal sequence must be the same as the original statement
- The Electronic Sequence Number must be increased by 1 for every statement, report, or notification sent
- The Electronic Sequence Number is to be rest to 1 at the start of the calendar year
- The Electronic Sequence Number for the first statement, report, or notification for an account sent to the Account Owner should begin with 1, even if it not at the start of the year
- When a single statement, report, or notification spans multiple pages, the Electronic Sequence Number must be the same across all pages
- When multiple camt.052 or intra-day camt.054s are sent throughout the booking-day, the Electronic Sequence Number should be incremented by 1 for every report or notification sent
- For camt.052 or intra-day camt.054, the Electronic Sequence Number must increment between reported days and not calendar days. For example if the last report for Thursday ends in 124, then the first report on Friday must start with 125
  - If the last camt.052 report for Booking-Day Friday ends in 200, the first camt.052 report for the next Booking Day (Monday) must start with 201.
  - If the last camt.052 report for Booking-Day Friday ends in 200 and a camt.052 is sent on a non-Booking day (e.g. Saturday), the Electronic Sequence Number for the first camt.052 for the non-business day (Saturday) must begin with 201. If the last camt.052 for the non-Booking day (Saturday) ends in 300, then first camt.052 for the next non-Booking (Sunday) or Booking day (Monday) must start with 301



 For camt.053 or an end-of-day camt.054, the Electronic Sequence Number must increment between reported days and not calendar days. For example if the Electronic Sequence Number for the camt.053 for Thursday is 300, then the Electronic Sequence Number for the camt.053 for Friday must be 301. If the Electronic Sequence Number for Friday is 301 and Monday is the next Booking Day, then the Electronic Sequence Number for Monday would be 302

#### From-To-Date <FrToDt>

From-to-Date <FrToDt> is mandatory [1..1]

Previously, the From-to-Date was optional requiring that an Account Owner either look the /Bal/Dt for the OPBD (similar to the MT940 practice) or the Report Creation Date-Time /Rpt/CreDtTm of a camt.052 (similar to MT942:13D:). Rather than having to go through these machinations, From-To Date is now mandatory

#### Interest <Intrst>

Interest <Intrst> should be reported at the Transaction Details level <TxDtls> and never at the Ntry level

# Pagination: <StmtPgntn> / <RptPgntn> / <NtfctnPgntn>

The presence of the pagination group is mandatory [1..1] and must be present in all use-cases

#### Reversal Indicator < RvsIInd>

- Indicates if the entry is the result of a return or a reversal
- If the Credit Debit Indicator <CdtDbtInd> is CRDT and Reversal Indicator is true, the original operation was a debit entry
- If the Credit Debit Indicator <CdtDbtInd> is DBIT and Reversal Indicator is true, the original operation was a credit entry
- <RvsIInd> should only be present when true



# **Entry level vs Transaction level**

The ISO 20022 camt. structure allows a Corporate ease of bifurcation between Treasury / Balance Sheet / P&L reporting and reconcilement data. This is evident in how ISO multiplicity mandates the presence of Amount and Bank Transaction Codes at the Entry <Ntry> level, while the details of the transaction (parties, agents, and remittance) are reported in Transaction Details <TxDtls> level. The mandatory ISO 20022 schema elements provides enough information for updating a Balance Sheet, whereas the presence and quality of reconcilement data is per the schema, bilateral.

ISO 20022 has several elements which can be reported either at the Entry <Ntry> level or at the Transaction Details <TxDtls> level

<	Ntry>	<txdtls>*</txdtls>
<amt></amt>	[11]	<amt></amt>
<acctsvcrre< td=""><td>f&gt;</td><td><acctsvcrref></acctsvcrref></td></acctsvcrre<>	f>	<acctsvcrref></acctsvcrref>
<avlbty></avlbty>		<avlbty></avlbty>
<bktxcd></bktxcd>	[11]	<bktxcd></bktxcd>
<amtdtls></amtdtls>		<amtdtls></amtdtls>
<chrgs></chrgs>		<chrgs></chrgs>
<intrst></intrst>		<intrst></intrst>
<cardtx></cardtx>		<cardtx></cardtx>

\* for alinement, elements are out-of-order

One of the goals of CGI is to provide consistency and reduce the number of conditional or bilateral occurrences of data. Having bilateralness where depending on the use-case, an element could be present at the <Ntry> level or the <TxDlts> level leads to requiring for Account Holders to build conditional consumption logic.

Similarly, requiring that elements be present at both levels causes data overpopulation, which dependent on the delivery channel may result in an Entry that exceeds the capacity of the delivery channel.

The SWIFT CBPR+ "ISO 20022 Programme UHB Q4 2021 Edition v1.pdf" provides the following guidelines are at the Entry <Ntry> level:

#### <AmtDtls>

Optional nested element which provides various elements to represent an aggregated (consolidated) original amount. Where individual transaction amounts can be represented, if required, within the Entry Detail set of elements.

#### <Intrst>

Optional nested element detailing any interest accrued as part of an aggregated (consolidated) entry amount.



#### Amount Details < AmtDtls > and Card Transaction < CardTx >

When an Entry <Ntry> contains multiple Transaction Details <TxDtls>, the Interbank Settlement Amount <IntrBnkStlmentAmt> for each posting may differ, but only a single occurrence of Transaction Amount <TxAmt> is permissible in the schema. This blocks the reporting of mixed currencies at the <Ntry> level.

FUD Catalana ant	222 000	
EUR Settlement	pacs.008	
	<pre><intrbksttlmamt ccy="EUR"> 100</intrbksttlmamt></pre>	
CDD C III	000	
GPB Settlement	pacs.008	
	<pre><intrbksttlmamt ccy="GBP"> 50</intrbksttlmamt></pre>	
Statement Report	camt.053	
Statement Report	<ntry></ntry>	
	<amt ccy="USD"></amt>	
Aggregate Amount	<pre><amtdtls></amtdtls></pre>	
7.88. egate 7 cant	<txamt.></txamt.>	
	<ccyxchng></ccyxchng>	
	<amt ccy="???"> ???</amt>	
	<ntrydtls></ntrydtls>	
	<btch></btch>	
	<nboftxs> 2</nboftxs>	
	(WOOTTNO) Z	
EUR Settlement	<txdtls></txdtls>	
	<amtdtls></amtdtls>	
	<txamt></txamt>	
	<amt <="" b="" ccy="&lt;b&gt;EUR">&gt; 100</amt>	
GBP Settlement	<txdtls></txdtls>	
	<amtdtls></amtdtls>	
	<txamt></txamt>	
	<amt ccy="GBP"> 50</amt>	

Account servicers could build conditional rules:

- When mixed currencies are received, an element that allows for only a single currency is not expressed at the Entry <Ntry>
- When all postings have the same currency, then the element is expressed at the Entry <Ntry> level

But then the Account Owner would need to create complex consumption rules. The same issue applies for Card Transactions <CardTx>. That said, Account Servicers may provide a cam.053 without Transaction Details <TxDtls> for booking / cash positioning, while delivering a camt.054 with <TxDtls> for reconciliation

Therefore, to simplify the model, CGI is adopting the following best-practice:

Amount Details <AmtDtls> and Card Transaction <CardTx> are only reported in Transaction Details and never at the Entry <Ntry> level

If an Account Owner requests a camt.053 without Transaction Details <TxDtls>, then bilaterally Amount Details <AmtDtls> could be reported at the <Ntry> level

Consumers of camt.05x.001.08 reporting can therefore code to capture Amount Details <AmtDtls> and Card Transaction <CardTx> at the Transaction Details <TxDtls> level, regardless of Single or Batch bookings.



Charges <Chrgs> and Interest <Intrst> both support multiple Record <Rcrd> [0..\*] entries, allowing for the reporting of multiple currencies.

```
        Charges
        Interest

        <Chgrs>
        <Intrst>

        <Rcrd>
        <TtlIntrstAndTaxAmt Ccy="USD"> 9

        <Amt Ccy="EUR"> 10
        <Rcrd>

        <Amt Ccy="EUR"> 8

        <Amt Ccy="EUR"> 3
```

Future releases of camt may update Amount Details <amtDtls> and Card Transaction <CardTx> to include a "record" level element.

# Charges < Chrgs>

The Charges <Chrgs> group represents a special use-case.

When multiple postings are aggregated into a Single Booking, an Account Servicer may apply a single charge to the net booking and not apply charges individually to each posting (this practice is bilateral). This results in a use-case where Charges <Chrgs> may apply be applicable to the Entry <Ntry> and not to the multiple occurrences of Transaction Details <TxDtls> in a batch.

# **Best-Practice for Element level vs Transaction level reporting**

The below best-practices identifies when an element should be present if a value has been assigned to it. If an element does not have value, then the schema multiplicity takes precedence.

Element	Multiplicity		CGI Best-Practice
Element	Schema	Has value	
<ntry></ntry>			
<amt></amt>	[01]	[11]	Always report
<acctsvcrref></acctsvcrref>	[01]	[11]	Report if a value is available
<amtdtls></amtdtls>	[01]	[00]	Never report
<avibty></avibty>	[01]	[11]	Report if a value is available
<bktxcd></bktxcd>	[11]	[11]	Always report
<chrgs></chrgs>	[01]	[01]	Bilateral
<intrst></intrst>	[01]	[00]	Never report
<cardtx></cardtx>	[01]	[00]	Never report
<ntrydtls></ntrydtls>			
<txdtls></txdtls>			If Transaction Details <txdtls> is available then</txdtls>
<acctsvcrref></acctsvcrref>	[01]	[11]	Report if a value is available
<amt></amt>	[01]	[11]	Always report
<amtdtls></amtdtls>	[01]	[11]	Report if a value is available
<avlbty></avlbty>	[01]	[01]	Report if a value is available
<bktxcd></bktxcd>	[01]	[11]	Always report
<chrgs></chrgs>	[01]	[11]	Bilateral
<cardtx></cardtx>	[01]	[11]	Report if a value is available
<intrst></intrst>	[01]	[11]	Report if a value is available



# Transactions Summary <TxsSummry>

The values of <TxsSummry> represent the summary information for the number of occurrences of <Ntry> in the current message and not for the reporting date. In cases where an incremental camt.052 or camt.054 are provided, <TxsSummry> would only report the totals for the Entries in the report and not the net total of Entries for the reporting date.

Without a best-practice concerning the presence of Transaction Summary, the element would remain bilateral resulting in inconsistency and requiring that either Account Servicers deploy configuration options or for Account Owners to develop bespoke consumption models.

The CGI approach remains to both harmonize and also simplify the consumption of camt. reporting. If <TxsSummry> were only be present when Entries are reported, then an Account Owner would not know if the lack of <TxsSummry> and Entries is due to an issue with the Account Servicer or if the Entries have intentionally been omitted. By always providing the <TxsSummry> group, an Account Servicer is explicitly conveying that either Entries are present in the report or Entries are not present in the report.

This provides consistency, thereby decreasing the need for conditional logic. Consumers will receive an unambiguous confirmation of the lack of Entries.

Name	Element	ISO	CGI
Transactions Summary	<txssummry></txssummry>	[01]	[11]
Total Entries	<ttlntries></ttlntries>	[01]	[11]
Number Of Entries	<nbofntries></nbofntries>	[01]	[11]
Sum	<sum></sum>	[01]	[11]
Total Net Entry	<ttlnetntry></ttlnetntry>	[01]	[01]
Amount	<amt></amt>	[11]	[11]
Credit Debit Indicator	<cdtdbtind></cdtdbtind>	[11]	[11]
Total Credit Entries	<ttlcdtntries></ttlcdtntries>	[01]	[11]
Number Of Entries	<nbofntries></nbofntries>	[01]	[11]
Sum	<sum></sum>	[01]	[11]
Total Debit Entries	<ttldbtntries></ttldbtntries>	[01]	[11]
Number Of Entries	<nbofntries></nbofntries>	[01]	[11]
Sum	<sum></sum>	[01]	[11]
Total Entries Per BTC	<ttlntriesperbktxcd></ttlntriesperbktxcd>	[0*]	[0*]

- When there are no Entries <Ntry> in the report (movement is not reflected in the report), Transaction
   Summary must still be present
- In the case where only Credits are available, Total Debit Entries <TtlDbtNtries> must be reported with the Number of Entries <NbOfNtries> and Sum <Sum> amounts of zero

• In the case where only Debits are available, Total Credit Entries <TtlCdtNtries> must be reported with the Number of Entries <NbOfNtries> and Sum <Sum> amounts of zero



camt.053 with no Entries			
<txssummry></txssummry>			
<ttlntries></ttlntries>			
<nbofntries></nbofntries>	0		
<sum></sum>	0.00		
<ttlcdtntries></ttlcdtntries>			
<nbofntries></nbofntries>	0		
<sum></sum>	0.00		
<ttldbtntries></ttldbtntries>			
<nbofntries></nbofntries>	0		
<sum></sum>	0.00		

camt.053 with a si	ngle Credit Entry
	rigic credit Litti y
<txssummry></txssummry>	
<ttlntries></ttlntries>	
<nbofntries></nbofntries>	1
<sum></sum>	10.00
<ttlcdtntries></ttlcdtntries>	
<nbofntries></nbofntries>	1
<sum></sum>	10.00
<ttldbtntries></ttldbtntries>	
<nbofntries></nbofntries>	0
<sum></sum>	0.00
<ntry></ntry>	
<amt></amt>	10.00
<cdtdbtind></cdtdbtind>	CRDT

Transa	action Details Sing	gle Booking and Batch Booking	
Single Booki		Batch Bo	oking
<stmt></stmt>		<stmt></stmt>	
<acct></acct>		<acct></acct>	
<bal></bal>		<bal></bal>	
<txssummry></txssummry>		<txssummry></txssummry>	
<ttlntries></ttlntries>		<ttlntries></ttlntries>	
<nbofntries></nbofntries>	1	<nbofntries></nbofntries>	1
<sum></sum>	10.00	<sum></sum>	20.00
<ttlcdtntries></ttlcdtntries>		<ttlcdtntries></ttlcdtntries>	
<nbofntries></nbofntries>	1	<nbofntries></nbofntries>	1
<sum></sum>	10.00	<sum></sum>	20.00
<ttldbtntries></ttldbtntries>		<ttldbtntries></ttldbtntries>	
<nbofntries></nbofntries>	0	<nbofntries></nbofntries>	0
<sum></sum>	0.00	<sum></sum>	0.00
<ntry></ntry>		<ntry></ntry>	
<amt></amt>	10.00	<amt></amt>	20.00
<cdtdbtind></cdtdbtind>	CRDT	<cdtdbtind></cdtdbtind>	CRDT
		<ntrydtls></ntrydtls>	
		<btch></btch>	
		<nboftxs></nboftxs>	3
		<txdtls></txdtls>	
		<amt></amt>	5.00
		<txdtls></txdtls>	
		<amt></amt>	5.00
		<txdtls></txdtls>	
		<amt></amt>	10.00



# Example multi-level element reporting

Single occurrence	of <txdtls></txdtls>	Multiple occurrences	of <txdtls></txdtls>
<stmt></stmt>		<stmt></stmt>	
<bal></bal>		<bal></bal>	
<cd></cd>	OPBD	<cd></cd>	OPBD
<dt></dt>	JUNE 04	<dt></dt>	JUNE 04
<ntry></ntry>		<ntry></ntry>	
<amt></amt>	EUR 100	<amt></amt>	EUR 300
<acctsvcrref></acctsvcrref>	43212345	<acctsvcrref></acctsvcrref>	43212345
<avlbty></avlbty>		<avlbty></avlbty>	
<actldt></actldt>	JUNE 05	<actldt></actldt>	JUNE 05
<bktxcd></bktxcd>		<bktxcd></bktxcd>	
<domn></domn>	PMNT	<domn></domn>	PMNT
<ntrydtls></ntrydtls>		<ntrydtls></ntrydtls>	
		<btch></btch>	
		<nboftxs></nboftxs>	2
<txdtls></txdtls>		<txdtls></txdtls>	
<refs></refs>		<refs></refs>	
<acctsvcrref></acctsvcrref>	43212345	<acctsvcrref></acctsvcrref>	9777777
<endtoendid></endtoendid>	INV 1234	<endtoendid></endtoendid>	INV 876
<amt></amt>	EUR 100	<amt></amt>	EUR 120
<amtdtls></amtdtls>		<amtdtls></amtdtls>	
<txamt></txamt>	USD 105	<txamt></txamt>	GBP 118
<avlbty></avlbty>		<avlbty></avlbty>	
<actldt></actldt>	JUNE 05	<actldt></actldt>	JUNE 05
<bktxcd></bktxcd>		<bktxcd></bktxcd>	
<domn></domn>	PMNT	<domn></domn>	PMNT
		<txdtls></txdtls>	
		<refs></refs>	
		<acctsvcrref></acctsvcrref>	
		<endtoendid></endtoendid>	
		<amt></amt>	EUR 180
		<amtdtls></amtdtls>	
		<txamt></txamt>	USD 195
		<bktxcd></bktxcd>	
		<domn></domn>	PMNT



# Multi-level element reporting without <TxDtls> / 054 with <TxDtls>

са	mt.053	camt.0	54
<ntry></ntry>		<ntfcn></ntfcn>	
<amt></amt>	EUR 100	<amt></amt>	EUR 300
<acctsvcrref></acctsvcrref>	43212345	<acctsvcrref></acctsvcrref>	43212345
<avlbty></avlbty>		<avlbty></avlbty>	
<actldt></actldt>	JUNE 05	<actldt></actldt>	JUNE 05
<bktxcd></bktxcd>		<bktxcd></bktxcd>	
<domn></domn>	PMNT	<domn></domn>	PMNT
<ntrydtls></ntrydtls>		<ntrydtls></ntrydtls>	
<btch></btch>		<btch></btch>	
<nboftxs></nboftxs>	2	<nboftxs></nboftxs>	2
		<txdtls></txdtls>	
		<refs></refs>	
		<acctsvcrref></acctsvcrref>	977787777
		<amt></amt>	EUR 120
		<amtdtls></amtdtls>	
		<txamt></txamt>	GBP 118
		<avlbty></avlbty>	
		<actldt></actldt>	JUNE 05
		<bktxcd></bktxcd>	
		<domn></domn>	PMNT
		<txdtls></txdtls>	
		<acctsvcrref></acctsvcrref>	633333333
		<amt></amt>	EUR 180
		<amtdtls></amtdtls>	
		<txamt></txamt>	USD 195
		<bktxcd></bktxcd>	
		<domn></domn>	PMNT

# Multi-level element reporting with Amount Details <AmtDtls>

camt.053		
<ntry></ntry>		
<amt></amt>	EUR 100	
<acctsvcrref></acctsvcrref>	43212345	
<avlbty></avlbty>		
<actldt></actldt>	JUNE 05	
<bktxcd></bktxcd>		
<domn></domn>	PMNT	
<ntrydtls></ntrydtls>		
<txdtls></txdtls>		
<amtdtls></amtdtls>		
<txamt></txamt>	USD 195	



# **Pagination**

Pagination is optional. Pagination allows for the splitting of a report over either physical messages/files or logical groups within a file. Pagination is often deployed when a report exceeds the maximum file size allowed by a communication channel. For example, as of Year 2023 InterAct can only support messages up to 10,000 characters. Therefore in order to convey a report over InterAct which exceeds 10,000 characters, pagination is deployed.

# **Pagination Best-Practices**

There are three sections to a paginated report

- The First Page for every report must begin with page number 1
- A two-page camt. report will only contain the First Page and the Last Page
- Page numbering must be sequential within a report but not across reports
- Every page must include the Last Page Indicator <LastPgInd>
- The Transaction Summary group <TxsSummry> will only be reported on the First Page this is in alignment with CBPR+
- The Transaction Summary group <TxsSummry> will summarize all the Entries <Ntry> for the entire report

A sequence of paginated camt reports are restricted to a single account. If the Account Servicer wishes to convey more than one report or account, a new sequence of pages must be used. For example:

```
<GrpHdr>
 <Stmt>
                        Account 111
   < Id >
                       7950
     <ElctrncSeqNb>
   <StmtPgntn>
     <PgNb>
     <LastPgInd>
                        false
 <Stmt>
                       Account 111
   <Id>
                       7950
     <ElctrncSeqNb>
   <StmtPgntn>
                        2
     <PqNb>
     <LastPgInd>
                        true
 <Stmt>
   < Id >
                        Account 222
                                           A new account is present, therefore a new sequence of pages
                        5432
     <ElctrncSeqNb>
     <StmtPgntn>
       <PgNb>
                        1
       <LastPgInd>
                        true
```



# Paginating a single Entry across two pages

There is no recommended solution proposed for handling an Entry that is larger than the file size constraints of the communications channel being used. A single Entry cannot be split across two pages.

# Pagination within a Single File (CGI Recommended Practice)

A single file is sent to the Account Owner. This model is identical to the common industry practice for delivering a SWIFT MT formatted report via a single file.

	Single Fi	le	
<grphdr></grphdr>	-		
<stmt></stmt>			
<acct></acct>	111-111		
<elctrncseqnb></elctrncseqnb>	7938		
<stmtpgntn></stmtpgntn>			
<pgnb></pgnb>	1		
<lastpgind></lastpgind>	false		
<stmt></stmt>			Account 111-111
<acct></acct>	111-111		2 pages
<elctrncseqnb></elctrncseqnb>	7938		
<stmtpgntn></stmtpgntn>			
<pgnb></pgnb>	2		
<lastpgind></lastpgind>	true		
<stmt></stmt>			
<acct></acct>	462-462		
<elctrncseqnb></elctrncseqnb>	212		Account 462-462
<stmtpgntn></stmtpgntn>			1 page
<pgnb></pgnb>	1		
<lastpgind></lastpgind>	true		
<stmt></stmt>			
<acct></acct>	373-373		
<elctrncseqnb></elctrncseqnb>	9456		
<stmtpgntn></stmtpgntn>			
<pgnb></pgnb>	1		
<lastpgind></lastpgind>	false		
<stmt></stmt>			Account 373-373
<acct></acct>	373-373		2 pages
<elctrncseqnb></elctrncseqnb>	9456		
<stmtpgntn></stmtpgntn>			
<pgnb></pgnb>	2		
<lastpgind></lastpgind>	true		
<stmt></stmt>			
<acct></acct>	555-555		
<elctrncseqnb></elctrncseqnb>	5596		Account 555-555
<stmtpgntn></stmtpgntn>			1 page
<pgnb></pgnb>	1		
<lastpgind></lastpgind>	true		



# **Individual Files by Account or Page**

Each file can only contain a single page. Single-Page reports are also delivered as individual files per account.

Each file must have a Group Header. Each file can contain one only a single page. Non-Paginated Statements must also be delivered in a separate file.

```
File 1
<GrpHdr>
<Stmt>
 <Acct>
                      111-111
 <ElctrncSeqNb>
                      7938
 <StmtPgntn>
     <PgNb>
                      1
     <LastPgInd>
                      false
```

	File 2	
<grphdr></grphdr>		
<stmt></stmt>		
<acct></acct>	111-111	
<elctrncseqnb></elctrncseqnb>	7938	
<stmtpgntn></stmtpgntn>		
<pgnb></pgnb>	2	
<lastpgind></lastpgind>	true	

Account 111-111 Paginated across two pages Two files

```
File 3
<GrpHdr>
  <Stmt>
   <Acct>
                        462-462
   <ElctrncSeqNb>
                        212
   <StmtPgntn>
       <PgNb>
                        1
       <LastPgInd>
                        true
```

Account 462-462 Not paginated One file

```
File 4
<GrpHdr>
<Stmt>
 <Acct>
                      373-373
 <ElctrncSeqNb>
                      9456
 <StmtPgntn>
     <PgNb>
                      1
     <LastPgInd>
                      false
```

	File 5
<grphdr></grphdr>	
<stmt></stmt>	
<acct></acct>	373-373
<elctrncseqnb></elctrncseqnb>	9456
<stmtpgntn></stmtpgntn>	
<pgnb></pgnb>	2
<lastpgind></lastpgind>	true

Account 373-373 Paginated across two pages Two files

```
File 6
<GrpHdr>
<Stmt>
 <Acct>
                     555-555
 <ElctrncSeqNb>
                     5596
 <StmtPgntn>
     <PqNb>
                     1
     <LastPgInd>
                     true
```

Account 555-555 Not paginated One file



# **File-Break on Pagination**

A new file is generated when LastPgInd=false

This allows for an optimal reporting of files when the communications channel limits the number of characters that can be sent per file while reducing the number of files that will be generated. Each file must have a Group Header

In the example below, the communications channel is limited to 10,000 characters

- The statement for Account 111-111 is 12,000 characters in length
- The statement for Account 462-462 is 5,000 characters in length
- The statement for Account 373-373 is 10,000 characters in length
- The statement for Account 555-555 is 2,000 characters in length

File 1	
<grphdr></grphdr>	
<stmt></stmt>	
<acct><id></id></acct>	111-111
<elctrncseqnb></elctrncseqnb>	7938
<stmtpgntn></stmtpgntn>	
<pgnb></pgnb>	1
<lastpgind></lastpgind>	false

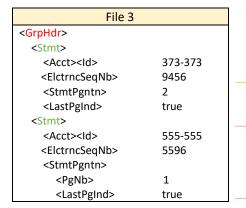
Account 111-111 is divided between two files. The first 10,000 characters of Account 111-111 appear in File 1 (Page 1)

File 2		
<grphdr></grphdr>		
<stmt></stmt>		
<acct><id></id></acct>	111-111	
<elctrncseqnb></elctrncseqnb>	7938	
<stmtpgntn></stmtpgntn>		
<pgnb></pgnb>	2	
<lastpgind></lastpgind>	true	-
<stmt></stmt>		-
<acct><id></id></acct>	462-462	
<elctrncseqnb></elctrncseqnb>	212	
<stmtpgntn></stmtpgntn>		
<pgnb></pgnb>	1	١.
<lastpgind></lastpgind>	true	
<stmt></stmt>		
<acct><id></id></acct>	373-373	
<elctrncseqnb></elctrncseqnb>	9456	
<stmtpgntn></stmtpgntn>		
<pgnb></pgnb>	1	
<lastpgind></lastpgind>	false	

The next 2,000 characters of Account 111-111 (Page 2) are reported in File-2, leaving a remainder of 8,000 characters available for reporting.

The entire contents of Account 462-462 can be reported in File-2. This now leaves 3,000 characters available for reporting.

The first 3,000 characters from the statement for Account 373-373 (Page 1) can be reported in File-2



The remaining 7,000 characters of the statement for Account 373-373 (Page 2) will be reported in File-3

The statement for Account 555-555 is 2,000 characters in length and since File-3 has 3,000 characters remaining for use, the entire statement for Account 555-555 can be reported.



# camt.053 pagination Balance and Transaction Summary Codes

# camt.053 First Page Balance and Transaction Summary

		Mandatory
OPBD	Opening Booked	CLBD of the previous Statement
CLBD-INTM	Closing Booked Interim	OPBD plus the sum of all booked items on the first page
<txssummry></txssummry>	Transaction Summary	Summary values for the entire Statement

		Bilateral
PRCD	Previous Closed Booked	Previous Booked Balance
OPAV	Opening Available	CLAV of the previous Statement
PTRY	Proprietary	

	Restricted		
I	FWAV	Forward Available Balance	Can only be present on the Final-Page
Ī	CLBD	Closing Booked Balance	Can only be present on the Final-Page

# camt.053 Interim-Page(s) Balance and Transaction Summary

		Mandatory
OPBD-INTM	Opening Booked	Equals the CLBD-INTM of the previous page
CLBD-INTM	Closing Booked Interim	Equals the OPBD-INTM of the current page plus all the
		booked items on the current page

		Bilateral
OPAV-INTM	Opening Available Interim	Equals the CLAV-INTM of the previous page
CLAV-INTM	Closing Available Interim	Equals the OPAV-INTM of the current page plus all booked
		items on the current page

		Restricted	
All Balance Code	es other than the above Man	datory and Bilateral values are restricted	
<txssummry></txssummry>	Transaction Summary	Can Only be present on the First-Page	

# camt.053 Final-Page Balance and Transaction Summary

		Mandatory
OPBD-INTM	Opening Booked	Equals the CLBD-INTM of the previous page
CLBD	Closing Booked Balance	For the entire Statement

		Bilateral
CLAV	Closing Available Balance	For the entire Statement
FWAV	Closing Available Interim	Equals the OPAV-INTM of the current page plus all booked items on the current page

		Restricted	
All Balance Codes other than the above Mandatory and Bilateral values are restricted			
<txssummry></txssummry>	Transaction Summary	Can Only be present on the First-Page	



# camt.053 Pagination Use-Case 01: A two-page Statement

#### Scenario:

- The camt.053 statement has been bilaterally limited to a maximum of 4 entries per page
- There are 7 entries in the statement
- There are 4 entries in the First-Page
- There are 3 entries on the second (Last-Page) of the statement

				Page	1
<grphdr></grphdr>					
<stmt></stmt>					
<elctrncseqnb></elctrncseqnb>	1964				
<stmtpgntn></stmtpgntn>					
<pgnb></pgnb>	1				< First page of the statement
<lastpgind></lastpgind>	false				
<bal></bal>					
<cd><amt><dt></dt></amt></cd>	OPBD	100	TUE		< Bilateral - For the Booking Date
<cd><amt><dt></dt></amt></cd>	OPAV	90	TUE		< Bilateral - For the Booking Date
<cd><amt><dt><b><subtp></subtp></b></dt></amt></cd>	CLBD	110	TUE	INTM	< OPBD + Ntry Amts on current page
<cd><amt><dt><b><subtp></subtp></b></dt></amt></cd>	CLAV	100	TUE	INTM	< Bilateral - OPAV + Available on current page
<txssummry></txssummry>					
<nbofntries></nbofntries>	7				< Summary for the Statement
<ttlnetntryamt></ttlnetntryamt>	38.00				
<ttlcdtntries></ttlcdtntries>	38.00				
<ntry><amt></amt></ntry>	1.00				
<ntry><amt></amt></ntry>	2.00				
<ntry><amt></amt></ntry>	3.00				
<ntry><amt></amt></ntry>	4.00				

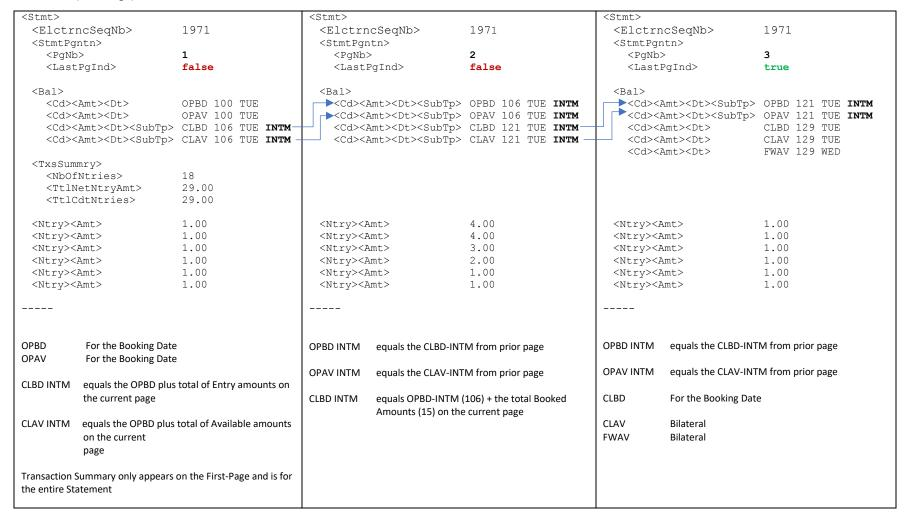
	Page 2			
<stmt></stmt>				
<elctrncseqnb></elctrncseqnb>	1964	< Same Sequen	ce Number as in the first page	
<stmtpgntn></stmtpgntn>				
<pgnb></pgnb>	2		< Second and Last-Page for the statement	
<lastpgind></lastpgind>	true			
<bal></bal>				
<cd><amt><dt><b><subtp></subtp></b></dt></amt></cd>	OPBD 1	10 TUE INTM	< Equal to previous page CLBD-INTM	
<cd><amt><dt><b><subtp></subtp></b></dt></amt></cd>	OPAV 1	00 TUE INTM	< Equal to previous page CLAV-INTM	
<cd><amt><dt></dt></amt></cd>	CLBD 1	.38 TUE	< For the Booking Date	
<cd><amt><dt></dt></amt></cd>	CLAV 1	.28 TUE	<bilateral booking="" date<="" for="" td="" the="" –=""></bilateral>	
<cd><amt><dt></dt></amt></cd>	FWAV 1	28 WED	< Bilateral	
<ntry><amt></amt></ntry>	7.00			
<ntry><amt></amt></ntry>	10.00			
<ntry><amt></amt></ntry>	11.00			



# camt.053 Pagination Use-Case 02: A three-page Statement

#### Scenario:

- Camt.053 has been bilaterally limited to a maximum of 6 entries per page
- There are 17 entries in the statement
- There are 6 entries in the First-Page
- The third (Last-Page) of the statement has 6 entries





# camt.052.001.08 Intraday Report pagination

# camt.052 pagination definitions

#### INITIAL camt.052

The initial (the very first) camt.052 for the Report-Date

#### Interim camt.052

Any camt.052 other than the Initial or Final sent on the Report-Date.

#### Final camt.052

The last camt.052 sent on the Report-Date. It is identical to an Interim camt.052 and does not contain closing balances

#### End-of-Day camt.052 (Bilateral)

When the last camt.052 for the Report-Date includes a Closing-Booked balance, it is known as an " End-of-Day camt.052"

# camt.052 Pagination CGI Best-Practice

**All balance values are Bilateral**. When balance values are reported, CGI is recommending the following camt.052 Best-Practice:

ITITIAL-camt.052, First-Page: Bilaterally, OPAV and OPBD may be reported

• Interim-Pages of a camt.052: Balance codes are not reported

• Last-Page of a camt.052: Bilaterally, ITBD and ITAV may be reported

- Transaction Summary must be reported on the First-Page
- Transaction Summary must provide the totals for the entire Report
- Transaction Summary must not be present in any page other than the First-Page

For reconciliation and assurance of the completeness of a paginated camt.052 report, the following methodology can be utilized:

- The Electronic Sequence Number <ElctrncSeqNb> insures continuity between reports
- Report Pagination <RptPgntn> insures the sequential order of the pages
- Last Page Indicator <LastPgInd> insures the identification of the final page of the report
- The amounts and number of transactions reported in the Transaction Summary <TxsSummry> group is used to insure the conveying of all Entries

# **CGI camt.052 Pagination Balance Reporting Best-Practice**

- A camt.052 can be sent without balance codes
- Transaction Summary can only be reported on the first page

If Interim Balances are provided, the following are the CGI Best-Practices:

- Do not report Balance Codes on interim pages
- Do not report Interim Booked (ITBD) and Interim Available (ITAV) Balance Codes on the first-page
- ITAV and ITBD must only be reported on the last-page.
- For an INITIAL camt.052.001.08 for a report date, Opening Available (OPAV) and Opening Booked (OPBD) can (bilaterally) be reported on the first page
  - The ITBD of the First-camt.052 for the Report-date must match the CLBD of the previous Statement-date



- The ITAV of the First-camt.052 for the Report date must match (if present) the FWAV of the previous statement-date
- If an Account Servicer bilaterally agrees to provide interim balances, the Interim Booked (ITBD) and
  Interim Available (ITAV) must always be present in every camt.052 Report even when there is no activity.
  By always providing a camt.052 Interim Booked (ITBD) and Interim Available (ITAV) Balance, Account
  Owners can develop a single process to load camt.052 balances
- For an End-of-Day camt.052.001.08, only on the last page can Closing Balances bilaterally be reported

## camt.052.001.08 Interim balances between pages

The model of providing paginated balances was developed for MT940 where statement summary information was not present in the message. This granted an Account Owner the ability to insure values were accurately conveyed.

- The Transaction Summary amounts (<NbOfTxs> and <TtlAmt>) can be used to insure that all Entries have been conveyed in an ISO 20022 camt.052. This equates to an MT942 "Number and Sum of Entries" (:90D: and :90C:). Further note that camt.054 does not support Balance records and yet the message supports pagination.
- The Electronic Sequence Number <ElctrncSeqNb> and the Page Number <PgNb> along with the Last Page Indicator <LastPgInd> also allow an Account Owner to validate the completeness of a message.

Therefore the CGI Best-Practice is not to include an Interim Balance value between pages. For further information on why interim camt.052 paginated balances have been restricted, see "camt.052 – Why CGI does not use Subtype INTM balance codes"



# camt.052 Pagination Balance Codes and Transaction Summary

# **INITIAL-camt.052 First-Page**

Mandatory	<txssummry></txssummry>	Transaction Summary	Summary values for the entire Report
Bilateral	OPBD	Opening Booked	The OPBD Amount equals CLBD of the previous Statement. The OPBD date equals the Report-Date
Dilateral	OPAV	Opening Available	The OPAV Amount is equal to the FWAV of the previous Statemen. The OPAV date equals the Report-Date
Restricted All Other Balance Codes			

## **INTERIM-camt.052 First-Page**

Mandatory	<txssummry></txssummry>	Transaction Summary	Summary values for the entire Report	
Restricted	All Balance Codes			

# camt.052 Interim-Page(s)

Restricted	All Balance Codes

# **Last-Page of all camt.052 Reports**

	ITBD	Interim Booked	Date-Time must be reported.
Bilateral			For the INITIAL-Page, the ITBD Amount equals the OPBD of the Report plus all the Entries on the current Report
			For the Interim-Reports or a Final-camt.052 Report, the ITBD Amount equals the ITBD of the previous Interim-Report plus all the Entries on the current Report. It is the Interim Booked Balance as of the time of the generation of the report
	ITAV	Interim Available	Date-Time must be reported. The ITAV Amount equals the ITAV of the previous Report plus all the Entries on the current Report. It is the Interim Available Balance as of the time of the generation of the report
	CLBD	Closing Booked	
	CLAV	Closing Available	
	FWAV	Forward Available	
Restricted	All Other Ba	llance Codes	



#### **End-of-Day camt.052**

An Account Servicer may **bilaterally** agree to provide Opening and Closing Balances in a camt.052. A final camt.052 for the report day which contains closing balances is known as an "End-of-Day camt.052"

- The Closing Booked Balance and Closing Available Balance can only be present in the Final-End-of-Day camt.052of the Report-date
- A Final-End-of-Day camt.052 must contain a Closing Booked Balance (CLBD) and/or a Closing Available Balance (CLAV) for the Report-date. At least one of these balance values must be present
- The presence of CLBD and/or CLAV indicates a Final-End-of-Day camt.052 report for the Report-date
- Bilaterally, a Final-End-of-Day camt.052 can contain other balance values
- If the Final-End-of-Day camt.052 contains a Closing Booked Balance (CLBD), then the first camt.052 sent after the Final-End-of-Day camt.052 must contain an Opening Booked Balance (OPBD)
- If the Final-End-of-Day camt.052 contains a Closing Available Balance (CLAV), then the first camt.052 sent after the Final-End-of-Day camt.052 must contain an Opening Available Balance (OPAV)
- The following bilateral Balance Codes can only be reported in the Final-End-of-Day camt.052: CLBD, CLAV, FWAV, PRCD
- Date (Dt) is used for the Balance Codes OPAV, OPBD, CLAV, CLBD, FWAV, PRCD

#### **Examples of camt.052 pagination definitions:**

Five camt.052 Reports are sent throughout the Report-Date.

- The first (INITIAL) camt.052 is sent at 04:00
- Thee Interim-camt.052 Reports are sent throughout the day
- A Final-End-of-Day camt.052 for the Report Date is sent at 23:59. This Report is a "Final-End-of-Day camt.052" as it includes a Closing Booked Balance for the Report-Date

As noted, if the Final-End-of-Day camt.052 does not report Closing Balances for the Report-Date, then it is considered a Final-Interim-Report. If it would have contained Closing-Balances, it would be considered a Final-End-of-Day camt.052



			1
		<grphdr></grphdr>	
		<rpt></rpt>	
	First-Page	<elctrncseqnb></elctrncseqnb>	1982
		<stmtpgntn></stmtpgntn>	
		<pqnb></pqnb>	1
		<pre><lastpgind></lastpgind></pre>	false
		<bal><cd></cd></bal>	OPBD
		<bal><cd></cd></bal>	OPAV
			OPAV
		<txssummry></txssummry>	
		<ntry></ntry>	
		<ntry></ntry>	
		<rpt></rpt>	
	Interim-Page		1982
		<elctrncseqnb></elctrncseqnb>	1982
04:00		<stmtpgntn></stmtpgntn>	
INITIAL camt.052		<pgnb></pgnb>	2
		<lastpgind></lastpgind>	false
		<ntry></ntry>	
		<ntry></ntry>	
	Last Dago		
	Last-Page	<rpt></rpt>	
		<elctrncseqnb></elctrncseqnb>	1982
		<stmtpgntn></stmtpgntn>	
		<pgnb></pgnb>	3
		<lastpgind></lastpgind>	true
		<bal><cd></cd></bal>	ITBD
		<ntry></ntry>	
		<ntry></ntry>	
		12.02 47	

		<grphdr></grphdr>	
	First Dans	<rpt></rpt>	
	First-Page	<pre><elctrncseqnb></elctrncseqnb></pre>	1983
		<pre><stmtpgntn></stmtpgntn></pre>	1505
		<pqnb></pqnb>	1
		_	false
		<lastpgind></lastpgind>	laise
		<txssummry></txssummry>	
		<ntry></ntry>	
08:00		<ntry></ntry>	
Interim camt.052			
interiin camt.032	Last Dago		
	Last-Page	<rpt></rpt>	1000
		<elctrncseqnb></elctrncseqnb>	1983
		<stmtpgntn></stmtpgntn>	
		<pgnb></pgnb>	2
		<lastpgind></lastpgind>	true
		<bal><cd></cd></bal>	ITBD
		<bal><cd></cd></bal>	ITAV
		<ntry></ntry>	
		<ntry></ntry>	



	First-Page	<pre><grphdr> <rpt>   <elctrncseqnb>   <stmtpgntn>    <pgnb>    <lastpgind>   <txssummry>   <ntry> </ntry></txssummry></lastpgind></pgnb></stmtpgntn></elctrncseqnb></rpt></grphdr></pre>	1984 1 false
14:00 Interim camt.052	Interim-Page	<pre><ntry>  <rpt>   <elctrncseqnb>    <stmtpgntn>       <pgnb>       <lastpgind>    <ntry>    <ntry>   <ntry> </ntry></ntry></ntry></lastpgind></pgnb></stmtpgntn></elctrncseqnb></rpt></ntry></pre>	1984 2 false
	Last-Page	<rpt> <elctrncseqnb> <stmtpgntn> <pgnb> <lastpgind> <bal><cd> <bal><cd> <ntry> <ntry></ntry></ntry></cd></bal></cd></bal></lastpgind></pgnb></stmtpgntn></elctrncseqnb></rpt>	1984 3 true ITBD ITAV

		<grphdr></grphdr>	
	Single page	<rpt></rpt>	
	3 1 3	<elctrncseqnb></elctrncseqnb>	1985
16:00		<stmtpgntn></stmtpgntn>	
Interim camt.052		<pgnb></pgnb>	1
interim camt.032		<lastpgind></lastpgind>	true
		<bal><cd></cd></bal>	ITBD
		<bal><cd></cd></bal>	ITAV
		<txssummry></txssummry>	
		<ntry></ntry>	
		_	



		<grphdr></grphdr>	
	First-Page	<rpt></rpt>	
	3	-	1986
		<stmtpqntn></stmtpqntn>	
		<pqnb></pqnb>	1
		<pre><lastpgind></lastpgind></pre>	false
			laise
		<txssummry></txssummry>	
		<ntry></ntry>	
		<ntry></ntry>	
22.50			
23:59			
End-of-Day camt.052	Interim-Page	<rpt></rpt>	
		<elctrncseqnb></elctrncseqnb>	1986
Bilaterally, the last camt052 for		<stmtpgntn></stmtpgntn>	
the report-date can be either a		<pqnb></pqnb>	2
Final cam.052 or an End-of-Day		<lastpgind></lastpgind>	false
camt.052		<ntry></ntry>	
Carric.052		<ntry></ntry>	
		(NCI y)	
	Task Dans	(Dock)	
	Last-Page	<rpt></rpt>	1006
		<elctrncseqnb></elctrncseqnb>	1986
		<stmtpgntn></stmtpgntn>	2
		<pgnb></pgnb>	3
		<lastpgind></lastpgind>	true
		<bal><cd></cd></bal>	ITBD
		<bal><cd></cd></bal>	ITAV
		<bal><cd></cd></bal>	CLBD
		<bal><cd></cd></bal>	CLAV
		<ntry></ntry>	
		<ntry></ntry>	

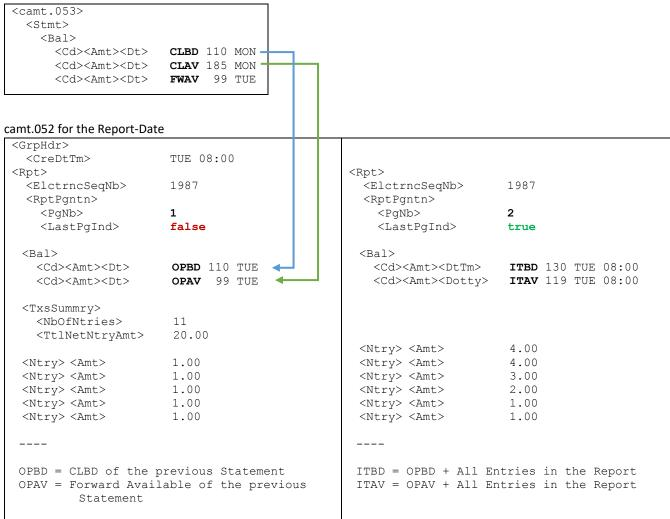


### camt.052 Pagination Use-Case 01: A two-page INITIAL Report

#### Scenario:

- 11 Entries <Ntry> totaling <Amt> 20
- Page 1 contains 6 Entry <Ntry> postings, totaling <Amt> 5
- Page 2 contains 5 Entry <Ntry> postings, totaling <Amt> 15

#### Previous Business-Date camt.053





### camt.052 Pagination Use-Case 02: A three-page Interim-Report

#### Scenario:

- There are 18 <Ntry> in this Report, totaling <Amt> 50
- The Interim Booked <Amt> equals 50
- The Interim Available <Amt> equals 45 due to one <Ntry> with same-day availability of <Amt> 0 and <Amt> 5 for next-day availability

Page 1		camt.052 Page 2		Page	: 3
<pre><grphdr>   <credttm>   <rpt>   <elctrncseqnb>   <rptpgntn>    <pgnb>    <lastpgind>    <txssummry>    <nbofntries>   <ttlnetntryamt></ttlnetntryamt></nbofntries></txssummry></lastpgind></pgnb></rptpgntn></elctrncseqnb></rpt></credttm></grphdr></pre>	TUE 15:00 2001 1 false 18 50.00	<rpt> <elctrncseqnb> <rptpgntn> <pgnb> <lastpgind></lastpgind></pgnb></rptpgntn></elctrncseqnb></rpt>	2001 2 false	<pre><rpt>      <elctrncseqnb>      <rptpgntn>       <pgnb>       <lastpgind>        <bal>             <cd><amt>             <dttm>             <dttm>             <dttm>             </dttm>             </dttm></dttm></amt></cd></bal></lastpgind></pgnb></rptpgntn></elctrncseqnb></rpt></pre>	3
<ntry> <amt> <ntr> <amt> <ntry> <amt> <ntr> <amt> <ntry <amt=""> <ntr> <amt> <ntry <amt=""> <ntr> <amt> <ntry <amt=""> <ntr> <amt> <ntr> <amt></amt></ntr></amt></ntr></amt></ntr></amt></ntr></amt></ntr></amt></ntr></amt></ntr></amt></ntr></amt></ntr></amt></ntr></ntry></amt></ntr></amt></ntr></amt></ntr></amt></ntr></amt></ntr></amt></ntr></amt></ntr></amt></ntr></amt></ntr></amt></ntr></amt></ntr></amt></ntr></amt></ntr></amt></ntr></amt></ntr></ntry></amt></ntr></amt></ntr></amt></ntr></amt></ntr></amt></ntr></amt></ntr></amt></ntr></amt></ntr></amt></ntr></amt></ntr></amt></ntr></amt></ntr></amt></ntr></amt></ntr></amt></ntr></ntry></amt></ntr></amt></ntr></amt></ntr></amt></ntr></amt></ntr></amt></ntr></amt></ntr></amt></ntr></amt></ntr></amt></ntr></amt></ntr></amt></ntr></amt></ntr></amt></ntr></amt></ntr></amt></ntry></amt></ntr></amt></ntry></amt></ntry></amt></ntry></amt></ntry></amt></ntry></amt></ntry></amt></ntry></amt></ntry></amt></ntry></amt></ntry></amt></ntry></amt></ntry></amt></ntry></amt></ntry></amt></ntry></amt></ntry></amt></ntry></amt></ntry></amt></ntry></amt></ntry></amt></ntry></amt></ntry></amt></ntry></amt></ntry></amt></ntry></amt></ntry></amt></ntry></amt></ntry></amt></ntry></amt></ntry></amt></ntry></amt></ntry></amt></ntry></amt></ntry></amt></ntry></amt></ntry></amt></ntry></amt></ntry></amt></ntry></amt></ntry></amt></ntry></amt></ntry></amt></ntry></amt></ntry></amt></ntry></amt></ntry></amt></ntry></amt></ntry></amt></ntry></amt></ntry></amt></ntry></amt></ntry></amt></ntry></amt></ntry></amt></ntry></amt></ntry></amt></ntry></amt></ntry></amt></ntry></amt></ntry></amt></ntry></amt></ntry></amt></ntry></amt></ntry></amt></ntry></amt></ntry></amt></ntry></amt></ntry></amt></ntry></amt></ntry></amt></ntry></amt></ntry></amt></ntry></amt></ntry></amt></ntry></amt></ntry></amt></ntry></amt></ntry></amt></ntry></amt></ntry></amt></ntry></amt></ntry></amt></ntry></amt></ntry></amt></ntry></amt></ntry></amt></ntry></amt></ntry></amt></ntry></amt></ntry></amt></ntry></amt></ntry></amt></ntry></amt></ntry></amt></ntry></amt></ntry></amt></ntry></amt></ntry></amt></ntry></amt></ntry></amt></ntry></amt></ntry>	1.00 1.00 1.00 1.00 1.00	<ntry> <amt> <ntry> <amt></amt></ntry></amt></ntry></amt></ntry></amt></ntry></amt></ntry></amt></ntry></amt></ntry></amt></ntry></amt></ntry></amt></ntry></amt></ntry>	1.00 1.00 1.00 1.00 3.00 5.00	<pre><ntry> <amt> <ntry> <amt> <ntry> <amt> <ntry> <amt> <ntry> <amt> <avail> <avail> <ntry> <amt> <avail> <ntry> <amt> <ntry> <amt> </amt></ntry></amt></ntry></avail></amt></ntry></avail></avail></amt></ntry></amt></ntry></amt></ntry></amt></ntry></amt></ntry></pre>	1.00 1.00 3.00 5.00 TUE 0.00 WED 5.00 11.00



# camt.052 scenario: Financial Institution generates a camt.053 End-of-Day Statement

The following use-case will be illustrated

- Financial Institution sends camt.052 on a scheduled basis regardless of movement in the account
- Financial Institution closes at the end of the business-date

Throughout the Tuesday Business-Day, 6 camt files are sent to the Account Holder:

TIME	Message	Contents
06:00	camt.053	No Activity was booked on Monday
09:00	camt.052	No activity
10:00	camt.052	1 Entry
11:00	camt.052	No activity
12:00	camt.052	10 Entries over two pages
		Page 1 6 Entries
		Page 2 5 Entries
23:59	camt.052	Final camt.052 for the Report-date. No activity



camt.053			
06:00 Monday Bookings			
<grphdr></grphdr>			
<credttm></credttm>	TUE 06:00		
<rpt></rpt>			
<elctrncseqnb></elctrncseqnb>	17		
<bal></bal>			
<cd></cd>	PRCD *		
<amt></amt>	80.00		
<dt></dt>	FRI		
<bal></bal>			
<cd></cd>	OPBD		
<amt></amt>	80.00		
<dt></dt>	MON		
<bal></bal>			
<cd></cd>	CLBD		
<amt></amt>	150.00		
<dt></dt>	MON		
<bal></bal>			
<cd></cd>	CLAV *		
<amt></amt>	140.00		
<dt.></dt.>	MON		
<bal></bal>			
<cd></cd>	FWAV *		
<amt.></amt.>	100.00		
<dt></dt>	TUE		
	-		

camt.052 Tuesday 09:00 First camt.052		
<grphdr></grphdr>		
<credttm></credttm>	TUE 09:00	
<rpt></rpt>		
<elctrncseqnb></elctrncseqnb>	101	
<bal></bal>		
<cd></cd>	OPBD	
<amt></amt>	150.00	
<dt></dt>	TUE	
<bal></bal>		
<cd></cd>	OPAV	
<amt></amt>	100.00	
<dt></dt>	TUE	
<bal></bal>		
<cd></cd>	ITBD	
<amt></amt>	150.00	
<dttm></dttm>	TUE 09:00	
<bal></bal>		
<cd></cd>	ITAV	
<amt></amt>	100.00	
<dttm></dttm>	TUE 09:00	

#### \* Bilateral

camt.052 10:00		
<grphdr></grphdr>		
<credttm></credttm>	TUE 10:00	
<rpt></rpt>		
<elctrncseqnb></elctrncseqnb>	102	
<bal></bal>		
<cd></cd>	ITBD	
<amt></amt>	160.00	
<dttm></dttm>	TUE 10:00	
<bal></bal>		
<cd></cd>	ITAV	
<amt></amt>	110.00	
<dttm></dttm>	TUE 10:00	
<txssummry></txssummry>		
<nbofntries></nbofntries>	11	
<ttlnetntryamt></ttlnetntryamt>	20.00	
<ntry></ntry>		
<amt></amt>	10.00	

camt.052 11:00	
<grphdr></grphdr>	
<credttm></credttm>	TUE 11:00
<rpt></rpt>	
<elctrncseqnb></elctrncseqnb>	103
<bal></bal>	
<cd></cd>	ITBD
<amt></amt>	160.00
<dttm></dttm>	TUE 11:00
<bal></bal>	
<cd></cd>	ITAV
<amt></amt>	110.00
<dttm></dttm>	TUE 11:00



	2:00	camt.052 12:00		
Page 1		Page 2		
	<rpt></rpt>			
2023-01-10T12:00	<elctrncseqnb></elctrncseqnb>	104		
	<rptpgntn></rptpgntn>			
104	<pgnb></pgnb>	2		
	<lastpgind></lastpgind>	true		
1				
false	<bal></bal>			
	<cd></cd>	ITBD		
	<amt></amt>	180.00		
11	<dttm></dttm>	TUE 12:00		
20.00	<bal></bal>			
	<cd></cd>	ITAV		
1.00	<amt></amt>	130.00		
1.00	<dttm></dttm>	TUE 12:00		
1.00				
1.00	<ntry><amt></amt></ntry>	4.00		
1.00	<ntry><amt></amt></ntry>	4.00		
1.00	<ntry><amt></amt></ntry>	3.00		
	<ntry><amt></amt></ntry>	2.00		
	<ntry><amt></amt></ntry>	1.00		
	2023-01-10T12:00  104  1 false  11 20.00  1.00 1.00 1.00 1.00 1.00 1.0	CRPt>	CRpt>	

camt.052		
15:00		
<grphdr></grphdr>	15 00	
<credttm></credttm>	TUE 15:00	
<rpt></rpt>		
<elctrncseqnb></elctrncseqnb>	105	
<bal></bal>		
<cd></cd>	ITBD	
<amt></amt>	188.00	
<dttm></dttm>	TUE 15:00	
<bal></bal>		
<cd></cd>	ITAV	
<amt></amt>	138.00	
<dttm></dttm>	TUE 15:00	
<txssummry></txssummry>		
<nbofntries></nbofntries>	1	
<ttlnetntryamt></ttlnetntryamt>	8.00	
<ntry><amt></amt></ntry>	8.00	

camt.052 23:59		
<grphdr></grphdr>		
<credttm></credttm>	TUE 23:59	
<rpt></rpt>		
<elctrncseqnb></elctrncseqnb>	105	
<bal></bal>		
<cd></cd>	ITBD	
<amt></amt>	188.00	
<dttm></dttm>	TUE 23:59	
<bal></bal>		
<cd></cd>	ITAV	
<amt></amt>	138.00	
<dttm></dttm>	TUE 23:59	



### camt.052 scenario: FI does not generate a camt.053 End-of-Day Statement

The following conditions will apply to this use-case

- Bilaterally, the Account Servicer does not provide an end-of-day camt.053 Statement
- Bilaterally, the Account Owner has agreed to receive a Final-End-of-Day camt.052 Intraday statements with closing balances
- The Account Servicer sends camt.052 on a scheduled basis, regardless of movement in the account

#### Scenario Date-Times

• This scenario spans two Business Days: Monday through Tuesday

#### Eight files are illustrated

Creation DateTime	Contents
MON 23:59	Final-End-of-Day camt.052 for Business-Date Monday
TUE 00:00	<ul> <li>First camt.052 for the Business-Date Tuesday</li> </ul>
	No activity
TUE 01:00	<ul> <li>For Business-Date Tuesday</li> </ul>
	No activity
TUE 02:00	<ul> <li>For Business-Date Tuesday</li> </ul>
	• 1 Entry
TUE 08:00	<ul> <li>For Business-Date Tuesday</li> </ul>
	No activity
TUE 15:00	<ul> <li>For Business-Date Tuesday</li> </ul>
	6 Entries
	Three Pages
TUE 23:59	<ul> <li>Final-End-of-Day camt.052 for Business-Date Tuesday</li> </ul>
	No Activity
WED 00:00	<ul> <li>First camt.052 for the Business-Date Wednesday</li> </ul>
	• 1 Entry



#### Monday 23:59 Final-End-of-Day camt.052 <GrpHdr> <CreDtTm> MON 23:59 <Rpt> <ElctrncSeqNb> 608 <Bal> <Cd> ITBD 150.00 <Amt> MON 23:59 <DtTm> <Bal> <Cd> ITAV <Amt> 90.00 MON 23:59 <DtTm> <Bal>

CLBD

MON

CLAV

90.00

MON

**FWAV** 

TUE

100.00

150.00

<Cd>

<Dt>

<Cd>

<Amt>

<Dt>

<Cd> <Amt>

<Dt>

<Bal>

<Bal>

<Amt>

#### Tuesday 00:00 First camt.052 <GrpHdr> <CreDtTm> TUE 00:00 <Rpt> <ElctrncSeqNb> 609 <Bal> <Cd> OPBD 150.00 <Amt> <Dt> TUE <Bal> <Cd> OPAV 100.00 <Amt>TUE <Dt> <Bal> <Cd> ITBD <Amt> 150.00 TUE 00:00 <DtTm> <Bal> <Cd> ITAV 100.00 <Amt> <DtTm> TUE 00:00

Tuesday 01:00 Interim camt.052		
<grphdr></grphdr>		
<credttm< td=""><td>n&gt; TUE 01:00</td></credttm<>	n> TUE 01:00	
<rpt></rpt>		
-	:SeqNb> 610	
<bal></bal>		
<cd></cd>	150.00	
\Aiiic>	130.00	
<bal></bal>		
<cd></cd>	ITAV	
<amt></amt>	100.00	



#### Tuesday 02:00 Interim camt.052

<Rpt> <ElctrncSeqNb> 611 <Bal> <Cd> ITBD <Amt> 160 <DtTm> TUE 15:00 <Bal> <Cd> ITAV <Amt> 110 <DtTm> TUE 15:00 <TxsSummry> <NbOfNtries> 1 <TtlNetNtryAmt> 10.00 <Ntry><Amt> 10.00

#### Tuesday 08:00 Interim camt.052

<Rpt> <ElctrncSeqNb> 612 <Bal> <Cd> ITBD <Amt> 160 TUE 15:00 <DtTm> <Bal> <Cd> ITAV <Amt> 110 <DtTm> TUE 15:00

#### Tuesday 15:00 Interim camt.052

<Rpt> <ElctrncSeqNb> 613 <RptPgntn> <PgNb> <LastPgInd> false <NbOfNtries> <TtlNetNtryAmt> 60.00 <Ntry><Amt> 10.00 <Ntry><Amt> 10.00 \_\_\_\_\_ <Rpt> <ElctrncSeqNb> 613 <RptPgntn> <PqNb> <LastPgInd> false <Ntry><Amt> 10.00 <Ntry><Amt> 10.00 \_\_\_\_\_\_ <Rpt> <ElctrncSeqNb> 613 <RptPgntn> <PgNb> <LastPgInd> true <Bal> <Amt>
<DtTm> ITBD 220.00 TUE 15:00 <Bal> <Cd> **ITAV** <Amt> 170.00 <DtTm> TUE 15:00



Tuesday 23:00 Final-End-of-Day camt.052		
<rpt></rpt>		
<elctrncseqnb></elctrncseqnb>	614	
<bal></bal>		
<cd></cd>	ITBD	
<amt></amt>	220.00	
<dttm></dttm>	TUE 23:59	
<bal></bal>		
<cd></cd>	ITAV	
<amt></amt>	170.00	
<dttm></dttm>	TUE 23:59	
<bal></bal>		
<cd></cd>	CLBD	
<amt></amt>	220.00	
<dt></dt>	TUE	
<bal></bal>		
<cd></cd>	CLAV	
<amt></amt>	170.00	
<dt></dt>	TUE	
<bal></bal>		
<cd></cd>	FWAV	
<amt></amt>	170.00	
<dt></dt>	WED	

Wednesday 00:00 First camt.052				
<rpt></rpt>				
<elctrncseqnb></elctrncseqnb>	615			
<bal></bal>				
<cd></cd>	OPBD			
<amt></amt>	220.00			
<dt></dt>	WED			
<bal></bal>				
<cd></cd>	OPAV			
<amt></amt>	170.00			
<dt></dt>	WED			
<bal></bal>				
<cd></cd>	ITBD			
<amt></amt>	230.00			
<dttm></dttm>	WED 00:00			
<bal> <cd></cd></bal>				
<ca></ca>	<b>ITAV</b> 180.00			
<dttm></dttm>	WED 00:00			
\DCIII/	WED 00.00			
<nbofntries></nbofntries>	1			
<ttlnetntryamt></ttlnetntryamt>	10.00			
<ntry><amt></amt></ntry>	10.00			

## camt.054 Pagination

Value	Description	Best-Practice
<b>Balance Codes</b>		Not applicable
<txssummry></txssummry>	Transaction Summary	TxsSummry for the entire Notification must be reported on the first page TxsSummry must not be reported on subsequent pages



## **Amount Details (Exchange Reporting)**

### **General information**

Individual Market and Institutional practices may not convey all elements presented in the use-cases; Attributes such as currencies, exchange rates, or fees may not be present

### Amount Details – As defined by other guidelines

**CBPR Handbook definition of Amount Details** 

Optional nested element which provides various elements to represent an aggregated (consolidated) original amount. Where individual transaction amounts can be represented, if required, within the Entry Detail set of elements.

This element is useful to capture original amount details where they are different to the Entry, Amount, for example the Instructed Amount of the payment can be included, together with a potential Currency Exchange rate, where necessary.

#### CBPR pacs.008 IntrBkSttlmAmt / InstdAmt / Charge Bearer rule

If Instructed amount and Interbank Settlement amount are expressed in the same currency:

- If Charge Bearer/DEBT is used
  - Charge information is only mandatory in case of prepaid charges
  - Otherwise Charge information is optional (both Agent and currency always need to be provided).



### **Amount Details < AmtDtls > CGI Best practices**

Amount Details should only be reported in the case of currency exchanges

#### Instructed Amount <InstdAmt>

- the pain.001 or pacs.008 <InstdAmt>
- Amount before charges, in currency ordered by the initiating party
- When the exchange is performed against the <InstdAmt>, the Currency Exchange Details <CcyXchg> are to be reported under the Instructed Amount <InstdAmt>

#### ISO Definition

Identifies the amount of money to be moved between the debtor and creditor, before deduction of charges, expressed in the currency as ordered by the initiating party and provides currency exchange information in case the instructed amount and/or currency is/are different from the entry amount and/or currency.

#### Transaction Amount <TxAmt>

#### CGI Guideline:

- The amount from the pacs.008 Interbank Settlement Amount <IntrBkSttlmAmt>
- When the exchange is performed against the <IntrBkSttlmAmt>, the Currency Exchange Details <CcyXchg> are to be reported under the Transaction Amount <TxAmt>

#### ISO Definition:

Amount of the underlying transaction.

#### **Proprietary Amount<PrtryAmt>**

This value can be used by the bank for additional amount reporting on community or bank-specific purposes

#### CGI Guideline:

#### Values:

- AOS = Additional counter-value information for some banking communities
- Other values are bilateral

### **Amount Details: Reporting of a pain.001 Equivalent Amount**

When the Account Owner indicates in their settlement instruction an Equivalent Amount (pain.001 <EqvtAmt>) and a Currency of transfer (pain.001 <CcyOfTrf>), the following will allow the Account Owner to identify this type of settlement

- The Instructed Amount <TxDtls><AmtDtls><InstdAmt> will equal the <EqvtAmt>
- The Booking Amount <Ntry><Amt> will equal the <TxDtls><AmtDtls><InstdAmt>
- The presence of <TxDtls><AmtDtls><InstdAmt><CcyXchng> will indicate in the camt. message that an Equivalent Amount settlement was instructed



### Amount Details: <Ntry> level vs <TxDtls> level

For all bookings the Amount Details <AmtDtls> group must always be reported at the Transaction Details <TxDtls> level and never at the Entry <Ntry> level, even in the case of a batch booking.

#### Rational

Because of the permissible presentation of an Entry <Ntry> containing two or more <TxDtls> with mixed currencies <TxDtls><AmtDtls>, due to the multiplicity of <Ntry><AmtDtls> and <Ntry><AmtDtls><TxAmt> being [0..1], an Account Servicer cannot convey an aggregate total in the <Ntry><AmtDtls> group. This use-case can occur with Virtual Account Reporting.

For example, a batch settlement is being reported for a EUR account with two settlements, one with an interbank settlement amount in USD and another settlement with an interbank settlement amount in GBP

```
<Ntry>
  <AmtDtls>
     <AmtDtls>
       <TxDtls>
         <Amt>
                     ???
  <NtryDtls>
    <Btch>
     <NbOfTxs>
                     2
    <TxDtls>
      <Amt>
                     USD
    <TxDtls>
                     GBP
      <Amt>
```

Therefore for consistency, CGI Best-Practice is to never to report the <AmtDtls> at the <Ntry> level.



### **Amount Details Use-Cases**

### Use-Case 01: Instructing Agent performs the exchange; Charges are not applied

CGI Guideline:

- When the exchange is performed against the Instructed Amount, the Currency Exchange values are to be reported under <InstdAmt>
- The Interbank Settlement Amount is reported as the <TxAmt>

Debtor Currency EUR	Debtor Booking	Interbank Instruction	Creditor Currency USD
pain.001	Debtor Agent Booking	pacs.008	Creditor camt.053
<pre><instdamt> USD 150</instdamt></pre>	Debtor Currency EUR	<cdttrftxinf></cdttrftxinf>	<ntry></ntry>
<pre><dbtracct ccy=""> EUR</dbtracct></pre>	Instructed Amount USD 150	<pre><intrbksttlmamt> USD 150</intrbksttlmamt></pre>	<amt> USD 150</amt>
	Exchange 1.5		
	Interbank Amount 150 USD		Exchange was not performed by the
	Debtor Booking EUR 100		Creditor Agent, therefore <amtdtls></amtdtls>
			is not present
	- 1.		
	Debtor camt.053		
	<ntry></ntry>		
	<amt> EUR 100</amt>		
	<ntrydtls></ntrydtls>		
	<txdtls></txdtls>		
	<amtdtls></amtdtls>		
	<instdamt></instdamt>		
	<amt> 150</amt>		
	<ccyxchg></ccyxchg>		
	<srcccy> EUR</srcccy>		
	<trgtccy> USD</trgtccy>		
	<unitccy> EUR</unitccy>		
	<xchgrate> 1.5</xchgrate>		
	<txamt></txamt>		
	<amt> USD 150</amt>		



### **Use-Case 02: Instructed Amount Exchanged; Charges not applied**

#### CGI Guideline:

- The Interbank Settlement Amount is reported as the <TxAmt>
- When the exchange is performed against the Interbank Settlement Amount, the Currency Exchange values are to be reported in <TxAmt>

Debtor Currency EUR	Debtor Booking	Interbank Instruction	Creditor Currency USD	
pain.001	Debtor Agent Booking pacs.008 Cred		Creditor Agent Booking	
<pre><instdamt> EUR 100</instdamt></pre>	Instructed Amount EUR 100	<cdttrftxinf></cdttrftxinf>	Interbank Amount	EUR 100
	Debtor Currency EUR	<pre><intrbksttlmamt> EUR 100</intrbksttlmamt></pre>	Source Amount	EUR 100
	Debtor Booking EUR 100		Target Currency	USD
	Interbank Amount EUR 100		Exchange	1.6
			Creditor Booking	USD 62.50
	Debtor camt.053		Creditor camt.053	
	<ntry></ntry>		<ntry></ntry>	
	<amt> EUR 100</amt>		<amt></amt>	USD 62.50
	<cdtdbtind> DBIT</cdtdbtind>		<cdtdbtind></cdtdbtind>	CRDT
			<ntrydtls></ntrydtls>	
	Exchange was not performed by the		<txdtls></txdtls>	
	Debtor Agent, therefore <amtdtls></amtdtls>		<amtdtls></amtdtls>	
	is not present		<txamt></txamt>	
	·		<amt></amt>	EUR 100
			<ccyxchg></ccyxchg>	
			<srcccy></srcccy>	EUR
			<trgtccy></trgtccy>	USD
			<unitccy></unitccy>	· EUR
			<xchgrate< td=""><td>&gt; 1.6</td></xchgrate<>	> 1.6



### **Use-Case 03: Instructed Amount Exchanged; Debtor Charges / Debtor Booking includes Charges**

- The scenario below reflects when Charges are applied at time of settlement.
- Debtor Charges are normally aggregated and expressed at the end of the month

<b>Debtor Currency EU</b>	₹	Debtor Booking	Interbank Instruction	Creditor Currency USD
pain.001		Instructed Amount USD 150	pacs.008	Creditor camt.053
<dbtracct ccy=""></dbtracct>	EUR	Source Currency EUR	<cdttrftxinf></cdttrftxinf>	<ntry></ntry>
<instdamt></instdamt>	USD 150	Target Currency USD	<pre><intrbksttlmamt> USD 150</intrbksttlmamt></pre>	<amt> USD 150</amt>
<chrgbr></chrgbr>	DEBT	Exchange 1.6		
		Charge Bearer Debtor		Exchange was not performed by the
		Debtor Charges EUR 10		Creditor Agent, therefore <amtdtls> is</amtdtls>
		Debtor Booking EUR 110		not present
		Interbank Amount USD 150		·
		Debtor camt.053		
	ī.	<ntry></ntry>		<sup></sup> !
	1	<amt> EUR 100</amt>		i
	į	<cdtdbtind> DBIT</cdtdbtind>		 
	i	<ntrydtls></ntrydtls>		1
	i i	<txdtls></txdtls>		i
	1	<amtdtls></amtdtls>		1
	į	<instdamt></instdamt>	<chrgs></chrgs>	↑¦
	i	<amt> USD 150</amt>	<ttlchrqsandtaxamt> EUR 10</ttlchrqsandtaxamt>	!
	I I	<ccyxchg></ccyxchg>	<rcd></rcd>	i
	!	<srcccy> EUR</srcccy>	<amt> EUR 10</amt>	
	i	<trgtccy> USD</trgtccy>	<cdtdbtind> DBIT</cdtdbtind>	
		<unitccy> EUR</unitccy>	<chrginclind> true</chrginclind>	<u>i</u>
	I I	<xchgrate> 1.6</xchgrate>	 DEBT	
	i		<agt></agt>	
	I I	<txamt></txamt>	<fininstnid></fininstnid>	
	1	<amt> USD 150</amt>	<pre></pre>	

<sup>\*</sup> Bilateral presence when the <Chrgs> are applied by the Account Servicing Agent. If <Agt> is not present, then the charges were applied by the Account Servicing Agent.



### **Use-Case 04: Interbank Amount Exchanged; Creditor Agent Charges**

- The scenario below reflects when Charges are applied at time of settlement.
- Creditor Charges are normally aggregated and expressed at the end of the month

Debtor Currency EUR	Debtor Booking	Interbank Instruction	Creditor Currency USD	
pain.001	Instructed Amount EUR 100	pacs.008	Interbank Amount EUR 100	
<dbtracct ccy=""> EUR  <instdamt> EUR 100  <chrgbr> CRED</chrgbr></instdamt></dbtracct>	Interbank Amount EUR 100 Charge Bearer CRED Debtor Booking EUR 100	<pre><intrbksttlmamt> EUR 100</intrbksttlmamt></pre>	Source Currency EUR Target Currency USD Exchange 1.06	
	<pre>Pebtor camt.053 </pre> <pre><ntry></ntry></pre>		Target Amount USD 106  Charge Bearer CRED Creditor Charges EUR 10 Charges Included true Creditor Booking USD 96	
			<pre>Creditor camt.053 <ntry>    <amt>    <cdtdbtind>    <ntrydtls>     <txdtls>    <amtdtls> <amtdtls></amtdtls></amtdtls></txdtls></ntrydtls></cdtdbtind></amt></ntry></pre>	EUR 96 CRED
			<txamt></txamt>	EUR 100 EUR USD EUR 1.6
			<chrgs></chrgs>	EUR 10  EUR 10  DBIT  true  CRED



### **Use-Case 05: pain.001 Equivalent Amount**

- Debtor instructs an Equivalent Amount
- When the Booking Amount and the Instructed Amount are the same, he presence of <InstdAmt> <CcyXchng> indicate that an equivalent amount settlement was instructed

Debtor Currency EUR		Debtor Booking		Interbank Instruction	Creditor Currency USD
pain.001		Equivalent Amount EUR 15	50	pacs.008	Creditor camt.053
<pre><dbtracct ccy=""> EUR</dbtracct></pre>		Source Currency EUR	$\neg$	<cdttrftxinf></cdttrftxinf>	<ntry></ntry>
<eqvtamt> EUR</eqvtamt>	150	Target Currency USD		<pre><intrbksttlmamt> USD 159</intrbksttlmamt></pre>	<amt> USD 159</amt>
<ccyoftrf> USD</ccyoftrf>		Exchange 1.06			
		Interbank Amount USD 15	59		Exchange was not performed by the
	•	Debtor Booking EUR 15	50		Creditor Agent, therefore <amtdtls> is not present</amtdtls>
		Debtor camt.053			
		<ntry></ntry>			
		<amt> EU</amt>	UR 150		
		<cdtdbtind> DE</cdtdbtind>	BIT		
		<ntrydtls></ntrydtls>			
		<txdtls></txdtls>			
		<amtdtls></amtdtls>			
		<instdamt></instdamt>			
			UR 150		
		<ccyxchg></ccyxchg>			
			UR		
		J <u>4</u>	SD		
			UR		
		<xchgrate> 1.</xchgrate>	. 6		
		<txamt></txamt>			
		<amt> USD 15</amt>	59		



### **Lockbox Reporting**

"Bank To Customer Debit Credit Notification V02 camt.054.001.02 Release 1.4", updated on March 15<sup>th</sup>, 2013 has been used as the baseline for camt. V08 reporting.

In order to insure interoperability and ease the transition from camt. V02 to camt. V08, changes were not introduced to the reporting of Lockbox.

### Variances from Version 2

#### <ChqNb>

CGI has added <ChqNb> as a bilateral element to the Lockbox Reporting guideline. Although camt. V02 does have the check number element, the original guideline did not specify where to report a check number - presumably because it is evident in the schema.

#### <TxDtls><Amt> and <TxDtls><AmtDtls><TxAmt><Amt>

camt. V02 Lockbox reporting has Transaction Details Amount Details Transaction Amount <TxDtls><AmtDtls><TxAmt><Amt> as a mandatory element.

Transaction Details Amount <TxDtls><Amt>, a mandatory element in camt. V08, does not existing in camt. V02.

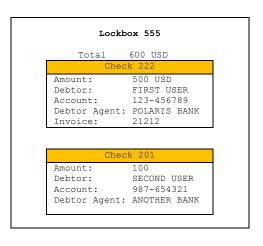
Therefor in order to insure compatibility between camt. V02 and camt. V08 while adhering to CGI camt. V08 requirements, both elements are mandatory for camt. V08 Lockbox reporting, even though in most use-cases the values will be the same.

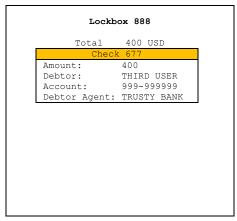


## **Lockbox Mapping Guideline**

xPath	Mult.	CGI Guideline
/GrpHdr/AddtlInf	[01]	Only for camt.054: /LBOX/ Example: <addtlinf>/LBOX/</addtlinf>
/Ntry/Amt	[11]	Total Booked to Account for the Lockbox Deposit
/NtryDtls/Btch/Msgld	[01]	Batch Number
/NtryDtls/Btch/PmtInfld	[01]	Lockbox Number
/NtryDtls/Btch/NbOfTxs	[11]	Allows for zero activity notification
/NtryDtls/Btch/CdtDbtInd	[11]	Default to CRDT
/NtryDtls/TxDtls/Amt	[11]	Mandatory per CGI
/NtryDtls/TxDtls/Refs/AcctSvcrRef	[01]	Item Number assigned to identify each payment within a given batch
/NtryDtls/TxDtls/Refs/InstrId	[01]	A unique number to each and every transaction
/NtryDtls/TxDtls/Refs/ChqNb	[01]	Deposit Check Number
/NtryDtls/TxDtls/AmtDtls/TxAmt/Amt	[11]	Amount of Check being paid/processed
/NtryDtls/TxDtls/RltdPties	[01]	Included if Remittance Information is provided on cheque or as
/NtryDtls/TxDtls/RltdAgts		defined by creditor for lockbox capture
/NtryDtls/TxDtls/RmtInf/Strd/Invcr	[01]	Identification of invoicer when there are multiple invoicers need to
		be captured based on a specific invoice
/NtryDtls/TxDtls/RmtInf/Strd/Invcee	[01]	Identification of invoicee when there are multiple invoices need to be
		captured based on a specific invoice

## Scenario: Batch Entry of 1000 USD was booked to two lockboxes







		100 USD Entry /	Two Lockboxes		
271					
<ntry> <amt>1000</amt></ntry>		T	(NT+ D+ 1 ->		
		Entry Amount	<ntrydtls> <btch></btch></ntrydtls>		
<ntrydtls> <btch></btch></ntrydtls>				2	
	1	Batch Number #1	<msgid> <pmtinfid></pmtinfid></msgid>	∠ 888	Batch Number #2
<msgid> <pmtinfid></pmtinfid></msgid>	555	Lockbox Number 555	<pre><pmcinitq> <nboftxs></nboftxs></pmcinitq></pre>	8 8 8 1	Lockbox Number #2
<nboftxs></nboftxs>	2	Number of Tractions	<tt.lamt.></tt.lamt.>	400	Number of Transactions
<ttlamt></ttlamt>	600	Total Deposit Amount	<cdtdbtind></cdtdbtind>	CRDT	Total Deposit Amount
<cdtdbtind></cdtdbtind>	CRDT	iotai Deposit Amount	\CdtDbt11id>	CKDI	iotai Deposit Amount
<catdbt1fia></catdbt1fia>	CRDI				
<txdtls></txdtls>			<txdtls></txdtls>		
<refs></refs>			<refs></refs>		
<instrid></instrid>	00021	Lockbox Item	<instrid></instrid>	00021	Lockbox Item
<chqnb></chqnb>	222	Check Number 222	<chqnb></chqnb>	677	Check Number 677
<amtdtls></amtdtls>			<amtdtls></amtdtls>		
<txamt></txamt>			<txamt></txamt>		
<amt></amt>	500	Check Amount	<amt></amt>	400	Check Amount
<dbtr></dbtr>			<rltdpties></rltdpties>		
<pty></pty>			<dbtr></dbtr>		
<nm></nm>	FIRST USER	Debtor Name	<pty></pty>		
<dbtracct></dbtracct>	123-456789	Debtor Account	<nm></nm>	THIRD USER	Debtor Name
<dbtragt></dbtragt>	POLARIS BANK	Debtor Agent	<dbtracct></dbtracct>	123-456789	Debtor Account
			<dbtragt></dbtragt>	TRUSTY BANK	Debtor Agent
<txdtls></txdtls>					
<refs></refs>					
<instrid></instrid>	00023	Lockbox Item			
<chqnb></chqnb>	201	Check Number 201			
<amtdtls></amtdtls>					
<txamt></txamt>					
<amt></amt>	100	Check Amount			
<dbtr></dbtr>					
<pty></pty>					
<nm></nm>	SECOND USER	Debtor Name			
<dbtracct></dbtracct>	987-654321	Debtor Account			
<dbtragt></dbtragt>	ANOTHER BANK	Debtor Agent			



### **Virtual Account Reporting**

### **Physical Account report**

In a Physical Account report, the Physical Account is the Statement/Report/Notification Account

camt.053.001.08	camt.052.001.08	camt.054.001.08
<stmt></stmt>	<rpt></rpt>	<ntfctn></ntfctn>
<acct></acct>	<acct></acct>	<acct></acct>
<id> PHYSICAL-Acct</id>	<id> PHYSICAL-Acct</id>	<id> PHYSICAL-Acct</id>

In a Physical Account Report, when an Ntry has been posted to a Virtual Account

- o [<DbtrAcct>/<CdtrAcct>]<Id> must be the Physical Account
- o [<DbtrAcct>/<CdtrAcct>]<Prxy><Tp><Prtry> is to be populated with VACC
- o The Virtual Account will be reported in [<DbtrAcct>/<CdtrAcct>]<Prxy><Id>

Normally, when the [<DbtrAcct>/<CdtrAcct>]<Id> is equal to the report account <Acct><Id>, CGI Best-Practice is to not report it, but in order to convey the Virtual Account under the [DbtrAcct/CdtrAcct]<Prxy>, the report account <Acct><Id> must be also present because it is a required in the group [1..1]

```
<Stmt>
 <Acct>
   < Id >
                   PHYSICAL-Acct
 <Ntry>
    <CdtrAcct>
     < Id >
      <Othr>
        <Id>
                   PHYSICAL-Acct
      <Prxy>
        <qT>
                   VACC
          <Ptry>
                   VIRTUAL-Acct
        <Id>
```



### **Virtual Account report**

In Virtual Account report, the Virtual Account is the report Account

• The Physical account is reported as the Related Account <RltdAcct>

### **Scenario: Virtual Account Credit**

Instruction crediting Virtual Account	Physical-Account Statement	Virtual-Account Statement*
<pre><pacs.008>   <cdttrftxinf></cdttrftxinf></pacs.008></pre>	<stmt> <acct> <id> PHYSICAL-Acct  <ntry> <amt> 100.00   <ntrydtls> <txdtls> <cdtracct> <id> <othr> <id> PHYSICAL-Acct   <proxy> <tp> <ptry> VACC   <id> VIRTUAL-Acct</id></ptry></tp></proxy></id></othr></id></cdtracct></txdtls></ntrydtls></amt></ntry></id></acct></stmt>	<stmt></stmt>

<sup>\*</sup> CGI Guideline: For inbound payments where the Creditor Account is the same as the Statement Account, bestpractice is to not report the Creditor Account



## **Scenario: Virtual Account Credit to an Ultimate Party**

Settlement instruction crediting a Virtual Account	Physical-Account Statement	Virtual-Account Statement*
pacs,008	camt.053	camt.053
<pre><cdttrftxinf> <intrbksttlmamt> 100</intrbksttlmamt></cdttrftxinf></pre>	<pre> <stmt></stmt></pre>	<stmt></stmt>
<ultmtcdtr> <nm>Vltimate-Name <id> <orgid> <othr> <id>Vltimate-Acct</id></othr></orgid></id></nm></ultmtcdtr>	<ultmtcdtr> <nm>Ultimate-Name <id> <orgid> <othr> <id>Ultimate-Acct</id></othr></orgid></id></nm></ultmtcdtr>	<pre><ultmtcdtr>   <nm>Ultimate-Name   <id>       <orgid>       <othr>       <id>Ultimate-Acct</id></othr></orgid></id></nm></ultmtcdtr></pre>

<sup>\*</sup> CGI Guideline: For inbound payments where the Creditor Account is the same as the Statement Account, bestpractice is to not report the Creditor Account



### Virtual Account variances between CGI Version 8 and CGI Version 2

CGI recommend the use of Proxy for the reporting of a Virtual transaction under a Physical Account report

#### **Rational:**

A change was requested for camt.05x.001.08 in order to accommodate instances when a pacs.008 message identifies both a Virtual Account as the <CdtrAcct> and the pacs.008 instruction also contains an Ultimate Party

For a camt.05x..02 Physical Account report, the Virtual Account is reported within the Ultimate Party elements, therefore an Account Servicer cannot report both a Virtual Account and any Ultimate Party identified in the pacs. message

Therefore for a physical account report it was agreed by CGI membership to report the Virtual Account as a Proxy Account

pacs.008 message crediting a Virtual Account	camt.053.001.02 (Version 2)	camt.053.001.08 (Version 8)
	<stmt></stmt>	<stmt></stmt>
	<id> Physical-Acct</id>	<id> Physical Acct</id>
	<ntry></ntry>	<ntry></ntry>
<cdtracct> Acct [Virt]</cdtracct>	<ultmtcdtr></ultmtcdtr>	<cdtracct></cdtracct>
	<id> Virtual-Acct</id>	<id></id>
		<othr></othr>
		<id> Physical Acct</id>
		<proxy></proxy>
		<tp></tp>
		<ptry> VACC</ptry>
		<id> Virtual-Acct</id>
<ultmtcdtr></ultmtcdtr>	Cannot convey Ultimate Party	<ultmtcdtr></ultmtcdtr>
<nm> Ultimate Party</nm>	,,,	<nm> Ultimate Party</nm>

The reporting the Virtual Account as a Creditor or Debtor Account was reviewed but was rejected by consent of CGI membership. The Creditor or Debtor Account designates the actual counter-booking account and not a virtual account

 Using Proxy as a dedicated element solely for Virtual Accounts will facilitate the adoption of a future element specifically created for Virtual Accounts

CGI WG-2 explored respecting the data integrity of the underlying payment by having the Virtual Account be included in either the Account Id BkToCstmrStmt/Stmt/Acct/Prxy or as the related account id BkToCstmrStmt/Stmt/RltdAcct/. This proposal would have only allowed for a 1-to-1 relationship between a Virtual Account and a Physical Account and therefore was rejected

Prior to 2023, the use of "NOTPROVIDED" as the Creditor/Debtor Account had been adopted in order to remain in alignment with CGI WG-1. Members agreed that this causes ambiguity as (1) NOTPROVIDED would not be present in the interbank settlement instruction and (2) using NOTPROVIDED results in a deviation from the definition of the element

As of 2023, in a physical account report, /Tp/Prtry is used to identify the virtual account type as VACC. A recommendation to adopt VACC as a standard /Tp/Cd will be introduced to ISO



### **Entry Availability reporting on Non-Booking Dates**

When an Account Holding institution provides availability for an Entry received on a non-Booking Day, the Balance Availability <Bal><Avail> group can be used

CGI recommends that when Availability <Avail> is present in a Balance group, the reported Balance Date (/Bal/Dt) is the physical reporting time and not when the funds were posted to the account

Balance is reported on Saturday at 13:00 but the Balance is booked on Monday		Balance is reported and booked on Monday at 15:00		
<bal></bal>	ITBD 133 SAT 13:00 133 MON	<bal> <cd> <amt> <dt> <dttm></dttm></dt></amt></cd></bal>	ITBD 133 MON 15:00	

Account Reporting institutions and Account Holders should be aware of the relationship between Balance reporting values when a camt.052 is sent on a non-Booking day. Unless a closing balance is reported for the non-Booking day, the Opening Balance for the next Booking day will equal the availability value shown in the final Interim Booked Balance reported on the non-Booking day

Although CGI is illustrating a choreography of Balance values between reports, Balance values are determined by Market Practices and Account Servicing institutions and not by CGI

In the next page we will illustrate the following use-case:

#### Scenario:

- Friday is a Booking Day (Previous Booking Day)
- Saturday is a Non-Booking Day
- Monday a Booking Day (Next Booking Day)

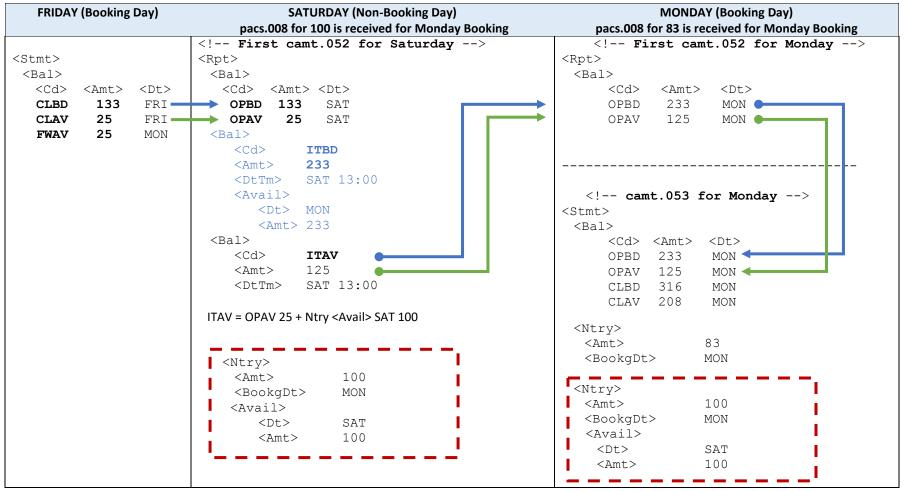
A pacs. message is received on Saturday (Non-Booking Day)

- The Account Servicing institution provides availability on Saturday (Non-Booking Day)
- The Account Servicing institution sends a camt.052 on Saturday (Non-Booking Day)
- The Account Servicing institution does not send a camt.053 on Saturday (Non-Booking Day)



The following model is exemplarity and used to illustrate how availability could be reported. This model is not an illustration of a best-practice. All balance values are bilateral and driven by the local market practice and the Account Servicing Institution

### camt.052.001.08 is sent on Non-Booking Day





## camt.052.001.08 and camt.053.001.08 are sent on Non-Booking Day

FRIDAY Booking Day		/	SATURDAY Non-Booking Day				MONDAY Booking Day		
			A pacs.008 for <amt> 100 is received on Saturday for Monday Booking.</amt>				A pacs.008 for <amt>83 is received on Monday for Monday Booking.</amt>		
<stmt></stmt>	<amt> 133 25 25</amt>	<dt> FRI FRI MON</dt>	<pre></pre>	OPBD OPAV ITBD	133 25 233 233	SAT SAT	13:00	First camt.052 for Monday <rpt></rpt>	
			<pre><ntry></ntry></pre>	100 MON 100 SAT		 		<pre><!-- camt.053 for Monday--> <stmt></stmt></pre>	
			<pre></pre>	OPBD OPAV CLBD		SAT SAT SAT MON	>	CLAV 208 MON <ntry> <amt> 83   <bookgdt> MON</bookgdt></amt></ntry>	
			<cd><amt><dt></dt></amt></cd>	100 MON 100 SAT	125	SAT			



### **Returns and Reversals Reporting**

### **RETURN**

The transaction is booked by the counter-account or Receiving Agent and a return is initiated by the counter-party or Receiving Agent

#### **REVERSAL**

The transaction may be one of the following:

- Is a cancelation
- Is a Direct Debit reversal
- Is recalled by the Sending Institution
- Fails to be delivered to a Receiving Agent
- Is rejected by the Receiving Agent prior to booking
- Fails to book to the counter-account at the account servicing institution

### Mandatory camt. Return and Reversal reporting elements

Per ISO and CBPR+ (Year 2023), the following pacs.004 elements are mandatory and per CGI the best-practice is to map these elements to a camt. message as follows:

pacs.004	camt.
/TxInf/OrgnlEndToEndId	/TxDtls/Refs/EndToEndId
/TxInf/OrgnIUETR	/TxDtls/Refs/UETR
/TxInf/InstgAgt	/TxDtls/RltdAgts/InstgAgt
/TxInf/InstdAgt	/TxDtls/RltdAgts/InstdAgt
/RtrRsnInf/Rsn	/TxDtls/RtrInf/Rsn

### Bilateral camt. Return and Reversal reporting elements

The following pacs.004 are Bilateral. If present in the pacs.004, CGI recommends that they are reported

pacs.004	camt.
/TxInf/OrgnlTxRef/Dbtr	/TxDtls/RltdPties/Dbtr
/TxInf/OrgnlTxRef/UltmtDbtr	/TxDtls/RltdPties/UltmtDbtr
/TxInf/OrgnlTxRef/Cdtr	/TxDtls/RltdPties/Cdtr
/TxInf/OrgnlTxRef/UltmtCdtr	/TxDtls/RltdPties/UltmtCdtr
/TxInf/RtrRsnInf/Orgtr	/TxDtls/RtrInf/Orgtr
/TxInf/RtrRsnInf/AddtlInf	/TxDtls/RtrInf/AddtlInf



The following elements are mandatory in pacs.004 but are bilateral in CGI camt. reporting

pacs.004	camt.
/TxInf/OrgnlGrpInf/OrgnlMsgld	Not Mapped to camt.
/TxInf/OrgnlGrpInf/OrgnlMsgNm	Not Mapped to camt.
/TxInf/IntrBkSttlmDt	<addtltxinf>/RtndIntrBkSttlmDt/value/</addtltxinf>
/TxInf/RtrdIntrBkSttImAmt	<addtltxinf>/RtrdIntrBk<b>SttIm</b>Amt/value/</addtltxinf>
/TxInf/ChrgBr	<addtltxinf>/RtrdChrgBr/value/</addtltxinf>
/TxInf/RtrChain	<addtltxinf>/RtrChain/value/</addtltxinf>
/TxInf/RtrRsnInf	<addtltxinf>/RtrRsnInf/value/</addtltxinf>

### **Return and Reversal Reporting Best-Practice**

- If the booking is the result of a Return or a Reversal, /Ntry/RvslInd must be true
- If the booking is not the result of a Return or a Reversal, /Ntry/RvslInd must not be present
- References, Parties, and Agents must remain aligned with the original Credit Transfer or Direct Debit (e.g. pacs.004 /Document/PmtRtr/TxInf/RtrChain)

camt. Original Booking	camt. Return Booking
<dbtr><nm> ABC</nm></dbtr>	<dbtr><nm> ABC</nm></dbtr>
<cdtr><nm> XYZ</nm></cdtr>	<cdtr><nm> XYZ</nm></cdtr>
<dbtragnt> FI-1234</dbtragnt>	<dbtragnt> FI-1234</dbtragnt>
<cdtragnt> FI-9876</cdtragnt>	<cdtragnt> FI-9876</cdtragnt>



	ng Agent .00 to William Sample	Receiving Party re	ing Agent jects the settlement ns funds	Initiating Agent Parties remain aligned with original pain		
<pre>pain.001</pre>	100 123-321-123 WILLIAM SAMPLE 9876543210 POLAUS33 SUSAN DEMO 34567890-1234	<pre>pacs.004 </pre> <pre> <p< th=""><th>WILLIAM SAMPLE 9876543210 AM09 Wrong Amount</th><th><pre>camt.052 <ntry>    <amt>    <cdtdbtind>    <rvslind></rvslind></cdtdbtind></amt></ntry></pre></th><th>100 CREDIT true</th></p<></pre></pre></pre></pre></pre></pre></pre></pre></pre></pre></pre></pre></pre></pre></pre></pre></pre></pre></pre></pre></pre></pre></pre></pre></pre></pre></pre></pre></pre></pre></pre></pre></pre></pre></pre></pre></pre></pre></pre></pre></pre></pre></pre></pre></pre></pre></pre></pre></pre></pre></pre></pre></pre></pre></pre></pre></pre></pre></pre></pre></pre></pre></pre></pre></pre></pre></pre></pre></pre></pre></pre></pre></pre></pre></pre></pre></pre></pre></pre></pre></pre></pre></pre></pre></pre></pre></pre></pre></pre></pre></pre></pre></pre></pre></pre></pre></pre></pre></pre></pre></pre></pre></pre></pre></pre></pre></pre></pre></pre></pre></pre></pre></pre></pre></pre></pre></pre></pre></pre></pre></pre></pre></pre></pre></pre></pre></pre></pre></pre></pre></pre></pre></pre></pre></pre></pre></pre></pre></pre></pre></pre></pre></pre></pre></pre></pre></pre></pre></pre></pre></pre></pre></pre></pre></pre></pre></pre></pre></pre></pre></pre></pre></pre></pre></pre></pre></pre></pre></pre></pre></pre></pre></pre></pre></pre></pre></pre></pre></pre></pre></pre></pre></pre></pre></pre></pre></pre></pre></pre></pre></pre></pre></pre></pre></pre></pre></pre></pre></pre></pre></pre></pre></pre></pre></pre></pre></pre></pre></pre></pre></pre></pre></pre></pre></pre></pre></pre></pre></pre></pre></pre></pre></pre></pre></pre></pre></pre></pre></pre></pre></pre></pre></pre></pre></pre></pre></pre></pre></pre></pre></pre></pre></pre></pre></pre></pre></pre></pre></pre></pre></pre></pre></pre></pre></pre></pre></pre></pre></pre></pre></pre></pre></pre></pre></pre></pre></pre></pre></pre></pre></pre></pre></pre></pre></pre></pre></pre></pre></pre></pre></pre></pre></pre></pre></pre></pre></pre></pre></pre></pre></pre></pre></pre></pre></pre></pre></pre></pre></pre></pre></pre></pre></pre></pre></pre></pre></pre></pre></pre></pre></pre></pre></pre></pre></pre></pre></pre></pre></pre></pre></pre></pre></pre></pre></pre></pre></pre></pre></pre></pre></pre></pre></pre></pre></pre></pre>	WILLIAM SAMPLE 9876543210 AM09 Wrong Amount	<pre>camt.052 <ntry>    <amt>    <cdtdbtind>    <rvslind></rvslind></cdtdbtind></amt></ntry></pre>	100 CREDIT true	
pacs.008 <cdttrftxinf> <intrbksttlmamt< td=""><td>&gt; 100</td><td><orgnltxref> <amt></amt></orgnltxref></td><td>100</td><td><txdtls> <refs></refs></txdtls></td><td></td></intrbksttlmamt<></cdttrftxinf>	> 100	<orgnltxref> <amt></amt></orgnltxref>	100	<txdtls> <refs></refs></txdtls>		
<endtoendid> <uetr> <cdtr><nm> <cdtracct> <cdtragnt></cdtragnt></cdtracct></nm></cdtr></uetr></endtoendid>	123-321-123 eb6305c9-1f7f WILLIAM SAMPLE 9876543210 POLAUS33	<pre><endtoendid> <orgnluetr>  <cdtr><nm> <cdtracet> <cdtragnt></cdtragnt></cdtracet></nm></cdtr></orgnluetr></endtoendid></pre>	123-321-123 eb6305c9-1f7f WILLIAM SAMPLE 9876543210 POLAUS33	<endtoendid> <uetr> <cdtr><nm> <cdtracct> <cdtragnt></cdtragnt></cdtracct></nm></cdtr></uetr></endtoendid>	123-321-123 eb6305c9-1f7f WILLIAM SAMPLE 9876543210 POLAUS33	
<dbtr><nm></nm></dbtr>	SUSAN DEMO 34567890-1234	<dbtr><nm> <dbtracct></dbtracct></nm></dbtr>	SUSAN DEMO 34567890-1234	<pre></pre>	SUSAN DEMO 34567890-1234 WILLIAM SAMPLE 9876543210	
<ntry> <amt> <cdtdbtind> <txdtls> <refs></refs></txdtls></cdtdbtind></amt></ntry>	100 DEBIT > 123-321-123 eb6305c9-1f7f		•	<rsn></rsn>	AM09 Wrong Amount	
<cdtr><nm> <cdtracct> <cdtragnt></cdtragnt></cdtracct></nm></cdtr>	WILLIAM SAMPLE 9876543210 POLAUS33					

NOTE: For illustrative purposes, elements are shown out-of-order



### **Appendix**

### ISO camt. Balance Definitions

#### <CLAV> Closing Available

Closing balance of amount of money that is at the disposal of the account owner on the date specified

#### <CLBD> Closing Booked

Balance of the account at the end of the pre-agreed account reporting period. It is the sum of the opening booked balance at the beginning of the period and all entries booked to the account during the pre-agreed account reporting period

#### <FWAV> Forward Available

Forward available balance of money that is at the disposal of the account owner on the date specified

#### <ITAV> Interim Available

Available balance calculated in the course of the account servicer's business day, at the time specified, and subject to further changes during the business day. The interim balance is calculated on the basis of booked credit and debit items during the calculation time/period specified

#### <ITBD> Interim Booked

Balance calculated in the course of the account servicer's business day, at the time specified, and subject to further changes during the business day. The interim balance is calculated on the basis of booked credit and debit items during the calculation time/period specified

#### <OPAV> Opening Available

Opening balance of amount of money that is at the disposal of the account owner on the date specified. </OPAV>

#### <OPBD> Opening Booked

Book balance of the account at the beginning of the account reporting period. It always equals the closing book balance amount from the previous report

#### <PRCD> Previously Closed Booked

Balance of the account at the previously closed account reporting period. The opening booked balance for the new period has to be equal to this balance.

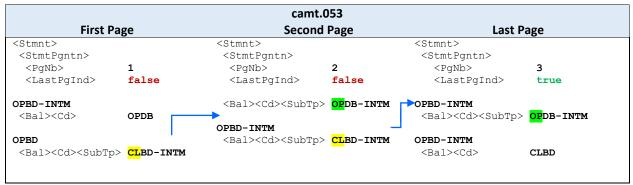
Usage: the previously booked closing balance should equal (inclusive date) the booked closing balance of the date it references and equal the actual booked opening balance of the current date



### camt.052 – Why CGI does not use Subtype INTM balance codes

# camt.052 Interim Balances (ITBD and ITAV) do not have an equivalent opening and closing page codes

Unlike a camt.053 where there exists an Interim Opening Balance (OPBD-INTM) and an Interim Closing Balance (CLBD-INTM)



camt.053 Statement

camt.052 Interim Booked and Interim Available Balances (ITBD and ITAV) do not have an equivalent opening and closing codes. Using the interim balance Interim subtype code result in a camt.052 as follows:

First Pag	е	Second Pag	ge	Last Pa	ige
(Rpt>		<rpt></rpt>		<rpt></rpt>	
<elctrncseqnb></elctrncseqnb>	2	<elctrncseqnb></elctrncseqnb>	2	<elctrncseqnb></elctrncseqnb>	2
<pgnb></pgnb>	1	<pgnb></pgnb>	2	<pgnb></pgnb>	2
<lastpgind></lastpgind>	false	<lastpgind></lastpgind>	true	<lastpgind></lastpgind>	true
<bal><cd><subtp></subtp></cd></bal>	ITBD-INTM	<bal><cd><subtp></subtp></cd></bal>	ITBD-INTM	<bal><cd><subtp></subtp></cd></bal>	ITBD-INTM
<amt></amt>	125	<amt></amt>	155	<amt></amt>	155
<ntry><amt></amt></ntry>	30	<ntry></ntry>		<bal><cd></cd></bal>	ITBD
		<amt></amt>	30	<amt></amt>	175
				<ntry></ntry>	
				<amt></amt>	20

Does ITBD-INTR equal opening balance of the current page or would ITBD-INTR represent the closing balance of the current page?

On Page-2, if ITBD-INTM equals the ITBD-INTM of the Page-1, then what would ITBD-INTM on Page-3 equal? It cannot equal the value of Page-2, ITBD-INTM of 125.

The equivalent of "OPBD-INTM" does not exist for interim balances codes

- Would the ITBD on Page-1 equals the ITBD of the previous Report?
- Would the ITBD on Page-1 equals the ITBD of the current Report?
- If ITBD on Page-1 equals the ITBD of the previous report and the ITBD on the last page for the entire
  Report, then for a single-page report, would the ITBD be equal to the ITBD of the previous report or the
  ITBD of the Current Report?



### When ITBD-INTR equals the total of the Previous page

An alternative would be to have the ITBD-INTR equal the total of the Previous page or previous report's balance plus the total of the entries on the current page

camt.052 TUE 08:0	00
<rpt> <elctrncseqnb> <bal> <cd></cd></bal></elctrncseqnb></rpt>	128 ITBD
ITBD <amt></amt>	125
<txssummry> <nboftxs> <ttlamt></ttlamt></nboftxs></txssummry>	1 25
<ntry> <amt></amt></ntry>	25

```
camt.052 TUE 11:00
   ----- First page -----
<Rpt>
 <ElctrncSeqNb>
 <PgNb> 1
<LastPgInd> false
 <Bal>
                  ITBD
    <Cd>
    <SubTp>
<Amt>
                   INTM
         ITBD-INTM =
 previous report 125 + 30 on current page
 <TxsSummry>
   <NbOfTxs>
   <TtlAmt>
  <Ntry>
                  30
  ----- Second page -----
<Rpt>
 <ElctrncSeqNb> 129
  <PgNb>
                    2
                  false
  <LastPgInd>
 <Bal>
                    ITBD
    <Cd>
      <SubTp>
                    INTM
    <Amt>
                    170
 <Ntry>
   <Amt>
                    1.5
          ITBD-INTM =
 previous page 155 + 15 on current page
  ----- Third page -----
<Rpt.>
 <ElctrncSeqNb>
                   129
  129
 <PgNb>
 <LastPgInd>
                   true
 <Bal>
    <Cd>>
                   ITBD
      <SubTp> INTM
Amt> 190
    <Amt>
  <Bal>
    <Cd>
                   ITBD
                    190
    <Amt>
  <Ntry>
   <Amt>
                    20
          ITBD-INTM =
 previous page 170 + 20 on current page
```

camt.052 TUE 19:	00
Rpt> <elctrncseqnb></elctrncseqnb>	130
<bal> <cd> <amt></amt></cd></bal>	ITBD 195
<txssummry> <nboftxs> <ttlamt></ttlamt></nboftxs></txssummry>	1 5
<ntry> <amt></amt></ntry>	5

Although this is logically correct, it does not add value. Interim-Balance Interim-Amount is a redundant checksum value and only be leveraged during the loading of the report and not be used for Treasury where Account Owners leverage the Interim balance amount or for reconciliation

The Electronic Sequence Number, the Page Number and total number of Entries and Total Amounts are consistent



values across camt.053, camt.052, and camt.054, allowing an Account Owner to establish a single process across all three message-types

### Summation: camt.052 and ITBD/ITAV-INTR

The examples above require complex coding rules to leverage an Interim Balance Interim-Amount when in fact little is gained by providing the code. The model of providing paginated balances was developed for MT940 where statement summary information is not present in the message. The Electronic Sequence Number and the Page Number allow an Account Owner to validate the completeness of a message and the Transaction Summary (<NbOfTxs> and <TtlAmt>) amounts are used to insure that all Entries are conveyed. This equates to an MT942 "Number and Sum of Entries" (:90D: and :90C:). Further note that camt.054 does not support Balance records and yet the message supports pagination."



### CGI < AmtDtls > camt.05x.001.02 versus camt.05x.001.08

	camt.05x.001.02	camt.05x.001.08
<amtdtls></amtdtls>		Only reported in the case of a currency conversion
<instdamt></instdamt>	Used for original amount in original currency and is the gross value (i.e. prior to application of charges) in same currency situations	Source: pain <instdamt>  When the exchange is performed against the Instructed Amount, CcyXchg is to be reported in the camt <instdamt>.</instdamt></instdamt>
<txamt></txamt>	It is the net amount of the underlying transaction including charges expressed in the currency of the posting account. This amount indicates the value that has been debited from or credited to reported bank account (booked or posted amount).  Note: this information may be duplicate with Entry/Amount if the single booking is in the same currency as reported account currency	Source: pacs <intrbksttimamt> When the exchange is performed against the Interbank Settlement Amount, the <intrbksttimamt> is to be reported in the <txamt> and the <ccyxchg> is to be reported under the <txamt></txamt></ccyxchg></txamt></intrbksttimamt></intrbksttimamt>
<cntrvalamt></cntrvalamt>	Counter Value is used for currency conversion reporting. It is used and available only in currency exchange cases. In Debit entries the Counter Value Amount <cntrvalamt> reports the result amount converted from the Instructed-Amount with FX information at Transaction Amount <txamt>  In Credit entries the Counter Value Amount <cntrvalamt> reports the result amount converted from the Inter-bank Settlement Amount with FX information at Transaction Amount <txamt></txamt></cntrvalamt></txamt></cntrvalamt>	Bilateral



### Example <AmtDtls> camt.05x.001.02 versus camt.05x.001.08

- Debtor requests the transfer of the Equivalent of 100 EUR to USD
- The Debtor Agent determines that the USD equivalent of 100 EUR is 105 USD
- The Debtor Agent sends a pacs.008 with the Interbank Settlement Amount of 105 USD

Debtor	Debtor		Debtor		Debtor Agent
pain.001	CGI camt.05x.001.02		CGI camt.05x.003	1. <mark>08</mark>	pacs.008
<dbtracct></dbtracct>	<ntry></ntry>		<ntry></ntry>		<pre><intrbksttlmamt> USD 105</intrbksttlmamt></pre>
<ccy> EUR</ccy>	<amt> EUF</amt>	R 100	<amt></amt>	EUR 100	
	<amtdtls></amtdtls>		<ntrydtls></ntrydtls>		
<eqvtamt> EUR 100</eqvtamt>	<pre><instdamt> EUF</instdamt></pre>	R 100	<txdtls></txdtls>		
<ccyoftrf> USD</ccyoftrf>	<txamt></txamt>		<amtdtls></amtdtls>		
<chrgbr> Dbtr</chrgbr>	<amt> USI</amt>	D 105	<instdamt></instdamt>		
	EUR 105		<amt></amt>	EUR 100	
	<ccyxchg></ccyxchg>		<ccyxchg></ccyxchg>		
	<srcccy> EUR</srcccy>	R	<srcccy></srcccy>	EUR	
	<trgtccy> USI</trgtccy>	D	<trgtccy></trgtccy>	USD	
	<unitccy> EUR</unitccy>	R	<unitccy></unitccy>	EUR	
	<xchgrate> 1.0</xchgrate>	05	<xchgrate></xchgrate>	1.05	
	<cntrvalamt></cntrvalamt>		<txamt></txamt>	USD 105	
	<amt> USI</amt>	D 105			

- Debtor requests the transfer of the 100 EUR
- Creditor has a USD
- The Creditor Agent converts the Interbank Settlement Amount of EUR to USD

Debtor pain.001	Debtor Agent pacs.008	Creditor CGI camt.05x.		Credi CGI camt.05	
<pre><instdamt> EUR 100</instdamt></pre>	<pre><intrbksttlmamt> EUR 100</intrbksttlmamt></pre>	<ntry></ntry>		<ntry></ntry>	
		<amt></amt>	USD 105	<amt></amt>	USD 105
		<amtdtls></amtdtls>		<ntrydtls></ntrydtls>	
		<txamt></txamt>		<txdtls></txdtls>	
		<amt></amt>	EUR 100	<amtdtls></amtdtls>	
		<ccyxchg></ccyxchg>		<txamt></txamt>	
		<srcccy></srcccy>	EUR	<amt></amt>	EUR 100
		<trgtccy></trgtccy>	USD	<ccyxchg></ccyxchg>	
		<unitccy></unitccy>	EUR	<srcccy></srcccy>	EUR
		<xchgrate></xchgrate>	> 1.05	<trgtccy></trgtccy>	USD
		<cntrvalamt></cntrvalamt>		<unitccy></unitccy>	EUR
		<amt></amt>	USD 105	<xchgrate></xchgrate>	> 1.05



## **Element Level Rules**

ISO .05308 Path	CGI .053/052/054 .08 RULES
/GrpHdr/MsgRcpt	Utilized by in B2C Statements, Reports, and Notifications to identify a client
	profile assigned by the Reporting Agent
/GrpHdr/MsgRcpt/Nm	Name of the institution receiving the message
/GrpHdr/MsgRcpt/PstIAdr	Bilateral. Reporting Institutions do not need to identify the Message
	Recipient's address, therefore CGI best-practice is to not report this group:
	Future versions of CGI may restrict the reporting of this group
/GrpHdr/MsgRcpt/Id	Utilized by in B2C Statements, Reports, and Notifications to identify a client
	profile assigned by the Reporting Agent
/GrpHdr/MsgRcpt/Id/OrgId/Othr	Utilized by in B2C Statements, Reports, or Notifications to identify a client
	profile assigned by the Reporting Agent
/GrpHdr/MsgRcpt/CtctDtls/Nm	Contact responsible for the administration of the file. The Contact may be a
	technical contact or the primary consumer of the data
/GrpHdr/OrgnlBizQry	Utilized in response to a camt.060. The original Message identification (i.e.
	The message identification of the camt.060 message) is required. The Original
	Message Name identification and Original Creation Date Time may also be
	provided
/GrpHdr/AddtlInf	When a camt053 is used for end of cycle statement reporting, the following
	code-words may be used to indicate cycle type. The recommended codes are:
	/EODY/ for End of Day - Daily Statement
	/EOWK/ for End of Week - Weekly Statement
	/EOMH/ for End of Month - Monthly Statement
	/EOYR/ for End of Year - Yearly Statement
	When these code-words are used, all statements within the message are of
	the same type
	Other information may be present as bilaterally determined.
/[Stmt] [Rpt] [Ntfcn]/Id	Unique per camt.05x and account
/[Stmt] [Rpt] [Ntfcn]/LglSeqNb	Increased incrementally by 1 for each sent statement, report, or notification
	For Copy, Copy Duplicate, or Duplicate reports, the electronic sequence and
	legal sequence must be the same as the original statement
/[Stmt] [Rpt] [Ntfcn]/FrToDt/FrDtTm	If an Account Servicer cannot provide a FrDtTm value, the FrDtTm value
	should equal the ToDtTm value
/[Stmt] [Rpt] [Ntfcn]/CpyDplctInd	For Copy, Copy Duplicate, or Duplicate reports, the electronic sequence and
	legal sequence must be the same as the original statement



ISO .05308 Path	CGI .053/052/054 .08 RULES
/[Stmt] [Rpt] [Ntfcn]/RptgSrc	Where the source of the statement is functionally required by the consumer
	of the statement i.e. the Account Owner or authorized Third Party, the codes
	used should be bilaterally agreed
	For the latest list, see: <a href="https://www.iso20022.org/catalogue-">https://www.iso20022.org/catalogue-</a>
	messages/additional-content-messages/external-code-sets
	CBPR+ Usage Guideline
	Allows the Account Servicer to define the source of the intraday
	account entry and or account balance report, typically
	associated with an application. [Populate with] the external
	Reporting Source code list. For example ACCT represents a
	statement or report based on accounting data, whereas DEPT
	represents a cash or deposit system.  ACCT Accounting
	ARPF AccountReconciliationSystemFull
	ARP AccountReconciliationSystemPartial
	CTDB ControlledDisbursementSystem
	CUST Custody
	DEPT DepositSystem
	DPCS DepositConcentrationSystem
	LKBX Lockbox
	RCPT Receipts
	For the latest list, see: <a href="https://www.iso20022.org/catalogue-">https://www.iso20022.org/catalogue-</a>
	<u>messages/additional-content-messages/external-code-sets</u>
/[Stmt] [Rpt] [Ntfcn]/Acct/Prxy	Alias identification for the /Acct/Id. This group is not utilized for
/ [stille] [hpt] [ittlen]// locy / hxy	accounting/sub-ledger accounts (virtual accounts) identification.
/[Stmt] [Rpt] [Ntfcn]/Acct/Ownr/Id/OrgId/	
, tee 41   42   42   4   4   4   4   4   4   4	bilaterally agreed to report)
/[Stmt] [Rpt] [Ntfcn]/Acct/Ownr/Id/OrgId/	
	/Stmt/Acct/Id, otherwise this element should not be reported
/[Stmt] [Rpt] [Ntfcn]/Acct/Ownr/Id/OrgId/	
/[Stmt] [Rpt] [Ntfcn]/Acct/Svcr/FinInstnId	In order of preference: a BIC, Clearing System Member Id or
	Other Id must be present
/Bal/Tp/SubTp	May be utilized to report Reserve Balances or other proprietary balance
	amounts
/Bal/Tp/SubTp/Prtry	INTM - Intermediate Balance - representing an intermediate amount such as
	the opening or closing balance incrementally carried forward from one page
	to the next in a multi-page statement or report
/Bal/Avlbty/Dt	Market practice dependent: General practice in US is to use number of days.
	Actual Date is preferred for bank to provide. Note BAI only uses number of
	days. Recommendation is to use Actual Date
/TxsSummry	Total Credit and/or Total Debit should (at a minimum) be provided. When
	pagination is used Transactions Summary need only be noted in first page
/TxsSummry/TtlCdtNtries	Either Number of Entries or Sum or both of them should be reported
/TxsSummry/TtIDbtNtries	Either Number of Entries or Sum or both of them should be reported
/TxsSummry/TtlNtriesPerBkTxCd/Avlbty/D	t Market practice dependent: General practice in US is to use number of
	days Recommendation is to use Actual Date
/Ntry	Can be absent if there is no account movement
/Ntry/Amt	Amount in the currency of the account reported. This amount can be zero
/Ntry/CdtDbtInd	Zero amount to be reported as a CREDIT
, - ,,	



ISO .05308 Path	CGI .053/052/054 .08 RULES
/Ntry/Rvslind	Should only be present when the value is <b>true</b> (the transaction is a reversal)
	The ReversalIndicator should be used in the reporting of Credit Transfer or
	Direct Debit Type-R transactions, and when used the creditor and debtor
	parties in a reported transaction should not be reversed, i.e. remain aligned
	with the original CT or DD.
/Ntry/Sts/Cd	camt.053: BOOK is required - Booked for End of Cycle statement.
	Not used in camt.053:
	INFO = Information
	PDNG = Pending
	camt.052L Account report entry booking status.
	BOOK = Booked
	PDNG = Pending
	INFO = Information
/Ntry/AcctSvcrRef	When the same booked entry is reported in camt.052 or camt.054, the
	Account Service reference should be the same as reported in camt.053.
/Ntry/Avlbty/Dt	Market practice dependent. Actual Date is preferred for bank to provide. Note
•	BAI only uses number of days. Recommendation is to use Actual Date.
	General practice in US is to use number of days.
/Ntry/BkTxCd/Prtry	For Account Server or community specific transaction coding
/Ntry/BkTxCd/Prtry/Cd	Code format is depending on the issuer. It may be a composite code.
/Ntry/BkTxCd/Prtry/Issr	To avoid ambiguity, the <lssr> must be present when /BkTxCd/Prtry/Cd is</lssr>
/Nti y/ BKTXCU/FTti y/ issi	present.
	Value samples (not exhausted):
	BAI = BAI/BTRS Code
	SWIFT = Swift Code
	BBA = Belgian Code
	CFONB = French Code
	FFFS = Finnish Code
	DK = German Code GVC = Geschäftsvorfallcodes
	AEB = Spanish Code
	•
	DBA = Danish Code
	Also other values are applicable such as the Account Server name or
	proprietary designation as bilaterally agreed between the Account Servicer
	and the Message Recipient.
/Ntry/Addtlinfind	May be used in case to cross-reference a separate notification or account
	report message 
/Ntry/Chrgs/Rcrd/ChrgInclInd	Not present = false
/Ntry/TechInptChanl/Cd	As published in the following code list: https://w ww.iso20022.org/catalogue-
	messages/additional-content-messages/external-code-sets
	As of 2021-Feb:
	FAXI = Fax
	PAPR = Paper
	TAPE = Tape
	WEBI = Internet
/NtryDtls	May be omitted for settlements where Entry Details are not to be conveyed in
	the report. For example, for payroll settlements where confidential
	information is not to be conveyed.
/NtryDtls/Btch/CdtDbtInd	[11] if Total Amount is provided
/TxDtls/Refs/AcctSvcrRef	When an entry is reported in an interim camt.052 or camt.054, the Account
	Service reference in camt.053 should be the same.



ISO .05308 Path	CGI .053/052/054 .08 RULES
/TxDtls/Refs/EndToEndId	For SEPA the EndToEndId can be 'NOTPROVIDED'
/TxDtls/Refs/MndtId	For reporting Direct Debits, as appropriate
/TxDtls/Refs/ChqNb	Only used for Cheque
/TxDtls/Avlbty/Dt	Market practice dependent: General practice in US is to use number of days.
	Recommendation is to use Actual Date
/TxDtls/BkTxCd/Prtry	For bank or community specific transaction coding
/TxDtls/BkTxCd/Prtry/Cd	Code format is depending on the issuer. It may be a composite code
/TxDtls/BkTxCd/Prtry/Issr	To avoid ambiguity, the <lssr> must be present when /BkTxCd/Prtry/Cd is</lssr>
	present.
	Value samples (not exhausted):
	BAI = BAI/BTRS Code
	SWIFT = Swift Code
	BBA = Belgian Code
	CFONB = French Code
	FFFS = Finnish Code
	DK = German Code
	GVC = Geschäftsvorfallcodes
	AEB = Spanish Code  DBA = Danish Code
	Also other values are applicable such as the Account Server name or
	proprietary designation as bilaterally agreed between the Account Servicer
	and the Message Recipient
/TxDtls/Chrgs/Rcrd/ChrgInclInd	Indicates whether the charge should be included in the amount or is added as
, industrial configuration and	pre-advice
/TxDtls/Chrgs/Rcrd/Agt	If not provided, the charge is taken by account holder's bank. When UETR
	Agent information is available, the Agent and the Agent's corresponding
	charges as denoted in gpi should be reported in /Chrgs/Rcrd/Agt
/TxDtls/Intrst	Provides details of the interest amount included in the entry amount
/TxDtls/Intrst/Rcrd/Amt	Amount of interest included in the entry amount
/TxDtls/Intrst/Rcrd/CdtDbtInd	A zero amount is considered to be a credit
InitgPty	In the payment context, this can either be the debtor (in a credit transfer), the
30 17	creditor (in a direct debit), or a party that initiates the payment on behalf of
	the debtor or creditor
	In the context of treasury, the party that instructs the trading party to execute a treasury deal on its behalf
InitgPty/Agt/FinInstnId/PstIAdr	For Agents, Name and/or Postal Address should only be reported if present in
initgr ty/Agt/Fininstina/FstiAui	the original transaction
Dbtr	For outward payments, report if different from account owner
550	
	In instances where the Reversal Indicator <rvsiind> is TRUE, the Creditor and</rvsiind>
	Debtor must be the same as the Creditor and Debtor of the original entry
Dbtr/Pty/CtctDtls/Nm	Used in cases where the Party is an Entity and individual serves as the contact
Dbtr/Pty/CtctDtls/PhneNb	Used in cases where a text message cannot be sent to the Number
DbtrAcct	For outward payments where the Debtor Account is the same as the
	Statement Account, there is no need to report the Debtor Account.
	For return transactions (i.e.: where a reversal is true), the Debtor Account and
	Creditor Account should be reported as presented in the original entry
DbtrAcct/Prxy	If /DbtrAcct/Prxy is present and neither and IBAN or /DbtrAcct/Id/Othr/Id is
	available, populate /DbtrAcct/Id/Othr/Id with "PROXYREF"



ISO .05308 Path	CGI .053/052/054 .08 RULES
UltmtDbtr	In instances where the Reversal Indicator <rvsiind> is TRUE, the Ultimate</rvsiind>
	Creditor and Ultimate Debtor must be the same as the Ultimate Creditor and
	Ultimate Debtor of the original entry.
UltmtDbtr/Pty/CtctDtls/Nm	Used in cases where the Party is an Entity and individual serves as the contact
UltmtDbtr/Pty/CtctDtls/PhneNb	Used in cases where a text message cannot be sent to the Number
Cdtr	For inbound payments where the Creditor is the same as the Statement
	Account owner, Best-Practice is to not report the Creditor
	In instances where the Reversal Indicator <rvslind> is true, the Creditor and</rvslind>
	Debtor must be the same as the Creditor and Debtor of the original entry
	For return transactions (i.e.: where a reversal is true), the original Debtor and
	Creditor should be reported, otherwise if the Creditor is the same as /[Stmt]
	[Rpt] [Ntfcn]/Acct/Svcr, there is no need to report the Creditor; only the
	counterparty should be reported
Cdtr/Pty/CtctDtls/Nm	Used in cases where the Party is an Entity and individual serves as the contact
Cdtr/Pty/CtctDtls/PhneNb	Used in cases where a text message cannot be sent to the Number
CdtrAcct	For inbound payments where the Creditor Account is the same as the
	Statement Account, there is no need to report the Creditor Account
	For return transactions (i.e.: where a reversal is true), the Debtor Account and
	Creditor Account should be reported as presented in the original entry
CdtrAcct/Prxy	If /CdtrAcct/Prxy is present and neither and IBAN or /CdtrAcct/Id/Othr/Id is
,	available, populate /CdtrAcct/Id/Othr/Id with "PROXYREF"
UltmtCdtr	In instances where the Reversal Indicator <rvslind> is true, the Ultimate</rvslind>
	Creditor and Ultimate Debtor must be the same as the Ultimate Creditor and
	Ultimate Debtor of the original entry
UltmtCdtr/Pty/CtctDtls/Nm	Used in cases where the Party is an Entity and individual serves as the contact
UltmtCdtr/Pty/CtctDtls/PhneNb	Used in cases where a text message cannot be sent to the Number
TradgPty	A trading party is a trade instructor, an investment decision-maker, a post
	trade administrator, or a trader. In the context of treasury, it is the party that
	negotiates and executes the treasury transaction
/DbtrAgt	For outward payments, if the Debtor Agent is the same as /Stmt/Acct/Svcr,
	the Debtor Agent does not need to be reported. This condition is bilaterally
	determined
	For Return Transactions (i.e.: when /Ntry/RvslInd is true), the original Debtor
	Agent and Creditor Agent are to be reported, even if the Debtor Agent is the
	same as /Stmt/Acct/Svcr
/CdtrAgt	For inward payments, if the Creditor Agent is the same as /Stmt/Acct/Svcr,
	the Creditor Agent does not need to be populated
	For return transactions (i.e.: where a reversal is true), the original Debtor
	Agent and Creditor Agent should be reported, even if the Creditor Agent is the
	same as /Stmt/Acct/Svcr
/IntrmyAgt1/FinInstnId/ClrSysMmbId/Clr	As identified by the ISO 20022 External Code List: Clearing System
SysId/Cd	Identification
/RcvgAgt	Optional presence in order to accommodate the cash component of securities
/Dhuss A at	Settlements  Optional process in order to assume data the each component of societies.
/DlvrgAgt	Optional presence in order to accommodate the cash component of securities
/lcca/at	Settlements  Optional presence in order to accommodate the cash component of securities
/IssgAgt	settlements
	octuenients



ISO .05308 Path	CGI .053/052/054 .08 RULES
/SttImPlc	Optional presence in order to accommodate the cash component of securities
	settlements
/TxDtls/RmtInf/Strd/CdtrRefInf	For remittance creditor reference information, in instances where the
	Creditor Reference Type Code is SCOR (Structured Communication Reference)
	and the Creditor Reference is structured in accordance with ISO 11649, the
	issuer should be specified with the text 'ISO'
/TxDtls/RltdDts/StartDt	May be used for cheque issuance date
/TxDtls/RltdDts/EndDt	May be used for cheque expiry date
/TxDtls/RtrInf/OrgnlBkTxCd/Prtry/Issr	If Not Available, populate with "NOTAVAILABLE"
/TxDtls/RtrInf/Rsn	Specifies Reason for Return
/TxDtls/RtrInf/AddtlInf	Additional information to describe the return transaction
/TxDtls/CardTx	Utilized only for debit transactions and only for transactions where the
	Corporate is the Card Owner



### **Terminology**

Account Owner: The entity which owns the account. Although an authorized third-party may be

receiving a report on behalf of the Account Owner, for illustrative purposes within this document, the Account Owner is always identified as the party which is either

receiving a report or generating a settlement instruction

**Account Servicer:** The Financial institution which hosts the account

**Bilateral:** Optional presence, use, or content as determined by the services the Reporting

Institution offers or the needs of the Account Owner. Variance may be present across Reporting Institutions. Optional presence, single instance [0..1], unlimited multiple instances [0..\*] or a specific number of instances [0..X] where X is the number of allowed instances. Example: [0..7] Optional presence with up to 7 or

fewer occurrences

Batch Booking An Entry which conveys an Entry Details <NtryDtls> Batch <Btch> group. A Batch

Booking may convey no underlying Transaction Details <TxDtls> or have one or

more <TxDtls>

**Concentrator Agent:** An agent which receives reports from other agents and combines them into a single

presentation for the Account Owner. This is often referred to as Multibank

Reporting or Reporting Relay Services

**Mandatory:** An element or group which either a single [1..1] or multiple [\*..1] presence is

required by the ISO schema or is mandatory per CGI guidelines

**Removed:** An element which has been removed per CGI guidelines. [0..0] Zero presence /

Zero instances

**Reporting Institution:** The Financial Institution or vendor which generates the camt. message. Typically

this is the Account Servicing institution but it may be a vendor who aggregates

statements and generates a camt. file or a Concentrator Agent

Single Booking An Entry that does not convey an Entry Details <NtryDtls> Batch <Btch> group. The

<NtryDtls> may have zero (0) or one (1) Transaction Details <TxDtls>

Settlement Instruction: A message to execute a payment. In ISO 20022, Corporates send pain.001

settlement instruction, while Financial Instructions pass pacs.008 settlement

instructions.



### **Additional Notes**

### Contact Details <PhneNb>, <MobNb> and <EmailAdr>

As of camt.05x.001.08, Contact Details Phone Number <PhneNb>, Mobile Number <MobNb>, and Email address <EmailAdr> are optional. Phone and Mobile Numbers are both available as Phone Numbers may not be able to receive text messages/notifications